Integrating the Healthcare Enterprise



IHE Patient Care Coordination Technical Framework Supplement

Query for Existing Data (QED)

Rev. 2.1 – Trial Implementation

Date: November 11, 2016

20 Author: IHE PCC Technical Committee

Email: pcc@ihe.net

Please verify you have the most recent version of this document. See here for Trial Implementation and Final Text versions and here for Public Comment versions.

5

10

IHE Patient Care Coordination Technical Framework Supplement – Query for Existing Data (QED)

Foreword

This is a supplement to the IHE Patient Care Coordination Technical Framework V11.0. Each supplement undergoes a process of public comment and trial implementation before being incorporated into the volumes of the Technical Frameworks.

- This supplement is published on November 11, 2016 for Trial Implementation and may be available for testing at subsequent IHE Connectathons. The supplement may be amended based on the results of testing. Following successful testing it will be incorporated into the Patient Care Coordination Technical Framework. Comments are invited and may be submitted at http://www.ihe.net/PCC_Public_Comments.
- 35 This supplement describes changes to the existing technical framework documents.

"Boxed" instructions like the sample below indicate to the Volume Editor how to integrate the relevant section(s) into the relevant Technical Framework volume.

Amend section X.X by the following:

Where the amendment adds text, make the added text **bold underline**. Where the amendment removes text, make the removed text **bold strikethrough**. When entire new sections are added, introduce with editor's instructions to "add new text" or similar, which for readability are not bolded or underlined.

General information about IHE can be found at: www.ihe.net.

- Information about the IHE Patient Care Coordination domain can be found at: http://www.ihe.net/IHE_Domains.
 - Information about the organization of IHE Technical Frameworks and Supplements and the process used to create them can be found at: http://www.ihe.net/Profiles.

 and the process used to create them can be found at: http://www.ihe.net/Profiles.
- The current version of the IHE Patient Care Coordination Technical Framework can be found at: http://www.ihe.net/Technical_Frameworks.

CONTENTS

	1.1	Preface to Volume 1 of the PCC Technical Framework	6
	2 Int	roduction	10
55	2.1	Relationship to Standards	10
	2.2	Relationship to Product Implementations	11
	2.3	Framework Development and Maintenance	
	2.4	About the Patient Care Coordination Integration Profiles	12
	2.5	Dependencies of the PCC Integration Profiles	14
60	2.6	PCC Integration Profiles Overview	
	2.7	History of Annual Changes	17
	2.8	Product Implementations	19
	3 Qu	nery for Existing Data Integration Profile (QED)	21
	3.1	Technical Approach	21
65	3.2	Classification of Information	21
	3.3	Actors/Transaction	22
	3.4	Options	23
	3.5	Grouping	25
	3.6	Process Flow	26
70	Actor I	Definitions	28
	Transac	ction Definitions	28
	Append	dix A How to Prepare an IHE Integration Statement	29
	A.1	Structure and Content of an IHE Integration Statement	30
	A.2	Format of an IHE Integration Statement	
75	1 Pre	eface to Volume 2	
	1.1	Intended Audience	
	1.2	Related Information for the Reader	
	1.3	Copyright Permissions	35
	1.4	How to Contact Us	
80	2 Int	roduction	36
	2.1	Relationship to Standards	
	2.2	Relationship to Product Implementations	
	2.3	Relation of this Volume to the Technical Framework	
		E Transactions	
85	3.2 (Query Existing Data	46
	3.3	PCC-3	
	3.4	PCC-4	
	3.5	PCC-5	
	3.6	PCC-6	
90	3.7	PCC-7	
		mespaces and Vocabularies	
	4.1	IHE Format Codes	83

IHE Patient Care Coordination Technical Framework Supplement – Query for Existing Data (QED)

	4.2	IHEActCode Vocabulary	84
	4.3	IHERoleCode Vocabulary	85
95	5 CD	OA Release 2.0 Content Modules	86
	5.1	CDA and HL7 Version 3 Entry Content Modules	86
	Validati	ing CDA Documents using the Framework	151
	A.3	Validating Documents	152
	A.4	Validating Sections	153
100	A.5	Phases of Validation and Types of Errors	154
	Extension	ons to CDA Release 2.0	
	A.6	IHE PCC Extensions	157
	A.7	Extensions Defined Elsewhere used by IHE PCC	158
	Append	ix E - WSDLs for PCC	159
105	- 1		

IHE Patient Care Coordination Technical Framework Supplement – Query for Existing Data (QED)

110 Content of the Technical Framework

This technical framework defines relevant standards and constraints on those standards in order to implement a specific use cases for the transfer of information between systems. This document is organized into 2 volumes as follows:

Volume 1 - Profiles

This volume is provided as a high level overview of the profiles including descriptions of the use case, the actors involved, the process flow, and dependencies on other standards and IHE profiles. It is of interest to care providers, vendors' management and technical architects and to all users of the profile

Volume 2 – Transactions and Content Profiles

This volume is intended as a technical reference for the implementation of specific transactions in the use case including references to the relevant standards, constraints, and interaction diagrams. It is intended for the technical implementers of the profile.

1.1 Preface to Volume 1 of the PCC Technical Framework

125 1.1.1 Intended Audience

130

135

140

145

150

The intended audience of this document is:

- Healthcare professionals involved in informatics
- IT departments of healthcare institutions
- Technical staff of vendors participating in the IHE initiative
- Experts involved in standards development
- Those interested in integrating healthcare information systems and workflows

1.1.2 Related Information for the Reader

The reader of volume 1 should read or be familiar with the following documents:

- Volume 1 of the Cross-Enterprise Document Sharing (XDS) Integration Profile documented in the ITI Infrastructure Technical Framework
- Volume 1 of the Notification of Document Availability (NAV) Integration Profile documented in the ITI Infrastructure Technical Framework
- Volume 1 of the Audit Trail and Node Authentication (ATNA) Integration Profile documented in the ITI Infrastructure Technical Framework http://www.ihe.net/Technical_Framework/index.cfm).
- HL7®¹ Clinical Document Architecture Release 2: Section 1, CDA®² Overview.
- Care Record Summary Implementation Guide for CDA Release 2 (US Realm): Section 1
- Presentations from IHE Workshop: Effective Integration of the Enterprise and the Health System - June 28–29, 2005: http://www.ihe.net/Participation/workshop_2005.cfm, June 2005:
- Leveraging IHE to Build RHIO Interoperability
- Cross-Enterprise Document Sharing (XDS)
- Notification of Document Availability (NAV)
- Patient Care Coordination
- Use Cases for Medical Summaries

_

¹ HL7 is the registered trademarks of Health Level Seven International.

² CDA is the registered trademarks of Health Level Seven International.

• Patient Care Coordination - Overview of Profiles

1.1.3 How this Volume is Organized

Section 2 describes the general nature, structure, purpose and function of the Technical Framework. Section 3 and the subsequent sections of this volume provide detailed documentation on each integration profile, including the Patient Care Coordination problem it is intended to address and the IHE actors and transactions it comprises.

The appendices following the main body of the document provide a summary list of the actors and transactions, detailed discussion of specific issues related to the integration profiles and a glossary of terms and acronyms used.

1.1.4 Conventions Used in this Document

This document has adopted the following conventions for representing the framework concepts and specifying how the standards upon which the IHE Technical Framework is based should be applied.

165 1.1.4.1 Technical Framework Cross-references

When references are made to another section within a Technical Framework volume, a section number is used by itself. When references are made to other volumes or to a Technical Framework in another domain, the following format is used:

<domain designator> TF-<volume number>: <section number>

170 where:

175

160

<domain designator>

is a short designator for the IHE domain (e.g., PCC= Patient Care Coordination, ITI = IT Infrastructure, RAD = Radiology)

<volume number>

is the applicable volume within the given Domain Technical Framework (e.g., 1, 2, 3), and <section number>

is the applicable section number.

For example: PCC TF-1: 3.1 refers to Section 3.1 in volume 1 of the IHE Patient Care
Coordination Technical Framework, ITI TF-2: 4.33 refers to Section 4.33 in volume 2 of the IHE
IT Infrastructure Technical Framework.

1.1.4.2 IHE Actor and Transaction Diagrams and Tables

Each integration profile is a representation of a real-world capability that is supported by a set of actors that interact through transactions. Actors are information systems or components of

information systems that produce, manage, or act on categories of information required by operational activities in the enterprise. Transactions are interactions between actors that communicate the required information through standards-based messages.

The diagrams and tables of actors and transactions in subsequent sections indicate which transactions each actor in a given profile must support.

The transactions shown on the diagrams are identified both by their name and the transaction number as defined in PCC TF-2 (Volume 2 of the PCC Technical framework). The transaction numbers are shown on the diagrams as bracketed numbers prefixed with the specific Technical Framework domain.

In some cases, a profile is dependent on a prerequisite profile in order to function properly and be useful. For example, Cross-Enterprise Sharing of Medical Summaries depends on Audit Trail and Node Authentication (ATNA). These dependencies can be found by locating the desired profile in the dependencies section of this document to determine which profile(s) are listed as prerequisites. An actor must implement all required transactions in the prerequisite profiles in addition to those in the desired profile.

200 1.1.4.3 Process Flow Diagrams

205

210

The descriptions of integration profiles that follow include process flow diagrams that illustrate how the profile functions as a sequence of transactions between relevant actors.

These diagrams are intended to provide an overview so the transactions can be seen in the context of an institution's or cross-institutions' workflow. Certain transactions and activities not defined in detail by IHE are shown in these diagrams in italics to provide additional context on where the relevant IHE transactions fit into the broader scheme of healthcare information systems. These diagrams are not intended to present the only possible scenario. Often other actor groupings are possible, and transactions from other profiles may be interspersed.

In some cases the sequence of transactions may be flexible. Where this is the case there will generally be a note pointing out the possibility of variations. Transactions are shown as arrows oriented according to the flow of the primary information handled by the transaction and not necessarily the initiator.

1.1.5 Copyright Permissions

Health Level Seven, Inc., has granted permission to the IHE to reproduce tables from the HL7 standard. The HL7 tables in this document are copyrighted by Health Level Seven, Inc. All rights reserved. Material drawn from these documents is credited where used.

IHE has been very fortunate in having the American College of Obstetricians and Gynecologists (ACOG) help us in the definition of the data found in the Antepartum Summary Profile (APS).

The Antepartum Summary Profile (APS) describes the content structures and specifications the American College of Obstetricians and Gynecologists (ACOG) views are necessary in an antepartum record. ACOG encourages the use of the content structures contained in the

Antepartum Summary Profile of the Patient Care Coordination Technical Framework. ACOG does not endorse any EMR products. Companies or individuals that use these content structures in EMR product or service are prohibited from using ACOG's name and/or its logo on any promotional material, packaging, advertisement, website or in any other context related to the EMR product or service.

Braden Scale For Predicting Pressure Sore Risk, Copyright © Barbara Braden and Nancy Bergstrom, 1988. Reprinted with permission. Barbara Braden and Nancy Bergstrom have granted permission to use the Braden Scale in the IHE Functional Status Assessment Integration Profile to be provided to vendors for demonstration purposes only. Should a vendor chose to include the Braden Scale in their product, they must seek permission to do so from the copyright holders. More information is available from http://www.bradenscale.com/

2 Introduction

This document, the IHE Patient Care Coordination Technical Framework (PCC TF), defines specific implementations of established standards. These are intended to achieve integration goals that promote appropriate exchange of medical information to coordinate the optimal patient care among care providers in different care settings. It is expanded annually, after a period of public review, and maintained regularly through the identification and correction of errata. The latest version of the document is always available via the Internet at

240 http://www.ihe.net/Technical_Framework/ , where the technical framework volumes specific to the various healthcare domains addressed by IHE may be found.

The IHE Patient Care Coordination Technical Framework identifies a subset of the functional components of the healthcare enterprises and health information networks, called IHE actors, and specifies their interactions in terms of a set of coordinated, standards-based transactions. The other domains within the IHE initiative also produce Technical Frameworks within their respective areas that together form the IHE Technical Framework. Currently, the following IHE Technical Framework(s) are available:

- IHE IT Infrastructure Technical Framework
- IHE Cardiology Technical Framework
- IHE Laboratory Technical framework
- IHE Radiology Technical Framework
- IHE Patient Care Coordination Technical Framework

Where applicable, references are made to other technical frameworks. For the conventions on referencing other frameworks, see the preface of this volume.

255 **2.1 Relationship to Standards**

The IHE Technical Framework identifies functional components of a distributed healthcare environment (referred to as IHE actors), solely from the point of view of their interactions in the healthcare enterprise. It further defines a coordinated set of transactions based on standards (such as HL7, IETF, ASTM, DICOM^{®3}, ISO, OASIS, etc.) in order to accomplish a particular use case. As the scope of the IHE initiative expands, transactions based on other standards may be included as required.

At its current level of development, IHE has also created Content Integration Profiles to further specify the payloads of these transactions, again based on standards. This has become necessary

-

245

250

³ DICOM is the registered trademark of the National Electrical Manufacturers Association for its standards publications relating to digital communications of medical information.

as the healthcare industry moves towards the use of transaction standards that have been used in more traditional computing environments.

In some cases, IHE recommends selection of specific options supported by these standards. However, IHE does not introduce technical choices that contradict conformance to these standards. If errors in or extensions to existing standards are identified, IHE's policy is to report them to the appropriate standards bodies for resolution within their conformance and standards evolution strategy.

IHE is therefore an implementation framework, not a standard. Conformance claims for products must still be made in direct reference to specific standards. In addition, vendors who have implemented IHE integration capabilities in their products may publish IHE Integration Statements to communicate their products' capabilities. Vendors publishing IHE Integration Statements accept full responsibility for their content. By comparing the IHE Integration Statements from different products, a user familiar with the IHE concepts of actors and integration profiles can determine the level of integration between them. See PCC TF-1: Appendix C for the format of IHE Integration Statements.

2.2 Relationship to Product Implementations

- The IHE actors and transactions described in the IHE Technical Framework are abstractions of the real-world healthcare information system environment. While some of the transactions are traditionally performed by specific product categories (e.g., HIS, Clinical Data Repository, Electronic Health record systems, Radiology Information Systems, Clinical Information Systems or Cardiology Information Systems), the IHE Technical Framework intentionally avoids associating functions or actors with such product categories. For each actor, the IHE Technical Framework defines only those functions associated with integrating information systems. The IHE definition of an actor should therefore not be taken as the complete definition of any product that might implement it, nor should the framework itself be taken to comprehensively describe the architecture of a healthcare information system.
- The reason for defining actors and transactions is to provide a basis for defining the interactions among functional components of the healthcare information system environment. In situations where a single physical product implements multiple functions, only the interfaces between the product and external functions in the environment are considered to be significant by the IHE initiative. Therefore, the IHE initiative takes no position as to the relative merits of an integrated environment based on a single, all-encompassing information system versus one based on multiple systems that together achieve the same end.

2.3 Framework Development and Maintenance

The IHE Patient Care Coordination Technical Framework is continuously maintained and expanded on an annual basis by the IHE Patient Care Coordination Technical Committee. The development and maintenance process of the Framework follows a number of principles to

270

275

ensure stability of the specification so that both vendors and users may use it reliably in specifying, developing and acquiring systems with IHE integration capabilities.

The first of these principles is that any extensions or clarifications to the Technical Framework must maintain backward compatibility with previous versions of the framework (except in rare cases for corrections) in order to maintain interoperability with systems that have implemented IHE Actors and Integration Profiles defined there. The IHE Patient Care Coordination Technical Framework is developed and re-published annually following a three-step process:

- 1. The Patient Care Coordination Technical Committee develops supplements to the current stable version of the Technical Framework to support new functionality identified by the IHE Strategic and PCC Planning Committees and issues them for public comment.
- 2. The Committee addresses all comments received during the public comment period and publishes an updated version of the Technical Framework for "Trial Implementation." This version contains both the stable body of the Technical Framework from the preceding cycle and the newly developed supplements. It is this version of the Technical Framework that is used by vendors in developing trial implementation software for the IHE Connectathons.
- 3. The Committee regularly considers change proposals to the Trial Implementation version of the Technical Framework, including those from implementers who participate in the Connectathon. After resolution of all change proposals received within 60 days of the Connectathon, the Technical Framework version is published as "Final Text".

As part of the Technical framework maintenance the Committee will consider change proposals received after the publication to the "Final Text".

2.4 About the Patient Care Coordination Integration Profiles

IHE Integration Profiles offer a common language that healthcare professionals and vendors can use to discuss integration needs of healthcare enterprises and the integration capabilities of information systems in precise terms. Integration Profiles specify implementations of standards that are designed to meet identified clinical needs. They enable users and vendors to state which IHE capabilities they require or provide, by reference to the detailed specifications of the IHE Patient Care Coordination Technical Framework.

Integration profiles are defined in terms of IHE Actors, transactions and their content. Actors (listed in PCC TF-1: Appendix A) are information systems or components of information systems that produce, manage, or act on information associated with clinical and operational activities. Transactions (listed in PCC TF-1: Appendix B) are interactions between actors that communicate the required information through standards-based messages. Content is what is exchanged in these transactions, and are defined by Content Profiles.

305

310

315

320

330

Vendor products support an Integration Profile by implementing the appropriate actor(s) and transactions. A given product may implement more than one actor and more than one integration profile.

Content Profiles define how the content used in a transaction is structured. Each transaction is viewed as having two components, a payload, which is the bulk of the information being carried, and metadata that describes that payload. The binding of the Content to an IHE transaction specifies how this payload influences the metadata of the transaction. Content modules within the Content Profile then define the payloads. Content modules are transaction neutral, in that what they describe is independent of the transaction in which they are used, whereas content bindings explain how the payload influences the transaction metadata.

The figure below shows the relations between the Content Integration Profiles of the Patient Care Coordination Domain.

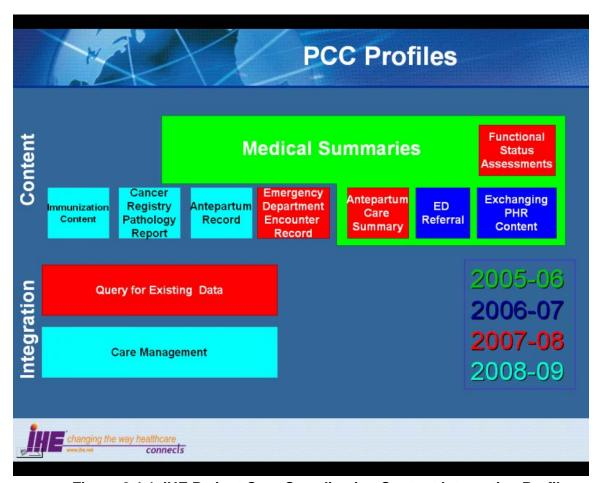


Figure 2.4-1: IHE Patient Care Coordination Content Integration Profiles

340

345

2.5 Dependencies of the PCC Integration Profiles

Dependencies among IHE Integration Profiles exist when implementation of one integration profile is a prerequisite for achieving the functionality defined in another integration profile. The table below defines these dependencies. Some dependencies require that an actor supporting one profile be grouped with one or more actors supporting other integration profiles. For example, Cross-Enterprise Sharing of Medical Summaries (XDS-MS) requires that its actors be grouped with a Secured Node Actor of the Audit Trail and Node Authentication (ATNA) Integration Profile. The dependency exists because XDS-MS and XDS Actors must support a secured communication channel with proper auditing of the exchange of patient identified information in order to function properly in an environment where protection of patient privacy is critical.

Table 2.5-1: PCC Profile Dependencies

Integration Profile	Depends on	Dependency Type	Purpose
All PCC	Audit Trail and Node Authentication (ATNA)	Each Content Creator and Content Consumer Actor shall be grouped with the ATNA Secured Node Actor	Required to manage audit trail of exported PHI, node authentication, and transport encry ption.
Content Profiles	Consistent Time (CT)	Each Content Creator and Content Consumer Actor shall be grouped with the Time Client Actor	Required to manage and resolve conflicts in multiple updates.
Functional Status Assessments (FSA)	Cross Enterprise Document Exchange of Medical Summaries (XDS- MS) OR Exchange of Personal Health Record Content (XPHR) OR Emergency Department Referral (EDR)	Content Consumers implementing the Functional Status Assessments Profile shall be grouped with either the XDS-MS, XPHR or EDR Content Consumer. Content Creators implementing the Functional Status Assessments Profile shall be grouped with either the XDS-MS, XPHR or EDR Content Creator.	Ensures that the Functional Status Assessment is communicated as part of an exchange of medical summary information.
Functional Status Assessments	Audit Trail and Node Authentication (ATNA)	Each actor in this profile shall be grouped with the ATNA Secure Node or Secure Application Actor.	Required to manage audit trail of exported PHI, node authentication, and transport encryption.
(QED)	Consistent Time (CT)	Each actor in this profile shall be grouped with the Time Client Actor	Required to manage and resolve conflicts in multiple updates.

To support a dependent profile, an actor must implement all required transactions in the prerequisite profiles in addition to those in the dependent profile. In some cases, the prerequisite is that the actor selects any one of a given set of profiles.

2.6 PCC Integration Profiles Overview

In this document, each IHE Integration Profile is defined by:

- The IHE actors involved
- The specific set of IHE transactions exchanged by each IHE actor.
- The content of the IHE transactions
- These requirements are presented in the form of a table of transactions required for each actor supporting the Integration Profile. Actors supporting multiple Integration Profiles are required to support all the required transactions of each Integration Profile supported. When an Integration Profile depends upon another Integration Profile, the transactions required for the dependent Integration Profile have not been included in the table.
- The content of the transactions are presented as Content Integration Profiles. These are specification of the content to be exchange, along with explanations (called bindings) of how the content affects the transactions in which it is exchanged. It is expected that Content Integration Profiles will be used environments where the physician offices and hospitals have a coordinated infrastructure that serves the information sharing needs of this community of care. Several mechanisms are supported by IHE profiles:
 - A registry/repository-based infrastructure is defined by the IHE Cross-Enterprise Document Sharing (XDS) and other IHE Integration Profiles such as patient identification (PIX & PDQ), and notification of availability of documents (NAV).
 - A media-based infrastructure is defined by the IHE Cross-Enterprise Document Media Interchange (XDM) Profile.
 - A reliable messaging-based infrastructure is defined by the IHE Cross-Enterprise Document Reliable Interchange (XDR) Profile.
 - All of these infrastructures support Security and privacy through the use of the Consistent Time (CT) and Audit Trail and Node Authentication (ATNA) Profiles.
- For more details on these profiles, see the IHE IT Infrastructure Technical Framework, found at http://ihe.net/Technical_Frameworks.
- Such an infrastructure is assumed by the use cases that focus on the context for defining the specific clinical information content for this profile. These content integration profiles use similar transactions and differ only in the content exchanged. A process flow for these use cases using Cross Enterprise Document Sharing (XDS) and Notification of Document Availability (NAV) is shown in the figure below. Other process flows are possible using XDM and/or XDR.

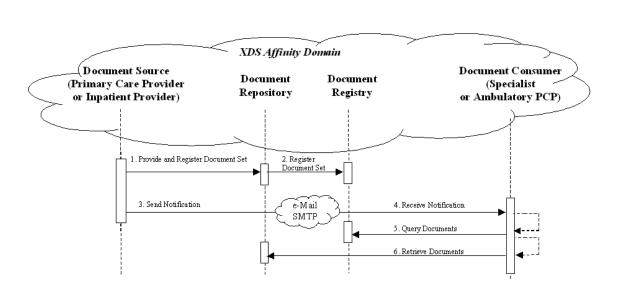


Figure 2.6-1: Use Case Process Flow Diagram

405 These steps are:

- 1. Extract/capture a collection of records into a set of documents packaged as an XDS Submission Set. This submission contains at least one clinical document, and may contain a number of other related clinical documents. For example, Medical Summaries are clinical documents (already known in the paper world), which often serve the dual purpose of documenting an encounter and providing the rationale for sending the information to another provider. This step utilizes the transactions provided by the ITI XDS Profile to place the records in an XDS Repository (local or shared).
- 2. The Repository ensures that the documents of the submission set are registered with the XDS Registry of the Affinity Domain (set of cooperating care delivery institutions).
- 3. Notify the other provider that documents are now available for review. This step utilizes the transactions provided by the ITI NAV Profile to perform the e-mail notification.
 - 4. The e-mail notification that contains no patient identified information is received by the specialist EMR system.
- 5. The receiving provider can then utilize existing query transactions from the XDS Profile to find the URL of the Documents.
 - 6. Finally, the receiving provider may choose to display the document, or import relevant information from these records into their own EMR system.

2.6.1 Unplanned Access to past Content

In many cases, a provider may need to assess information from the patient care history, and patients may have content in the XDS repository from prior visits to other providers. For example, Medical Summaries, as well as other documents such as laboratory and radiology reports are critical for emergency physicians and nurses to provide the best care to patient in acute conditions. The figure below shows the transactions required for this use case, again, using XDS. Other process flows are possible using XDM and/or XDR.

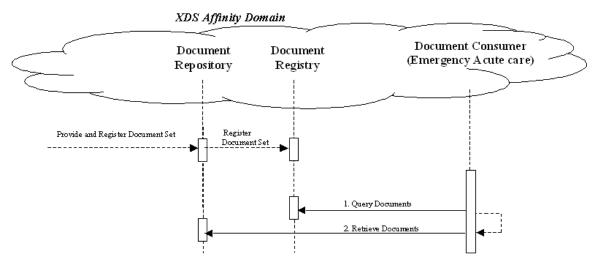


Figure 2.6-2: Unplanned Access Process Flow Diagram

Note that IHE Integration Profiles are not statements of conformance to standards, and IHE is not a certifying body. Users should continue to request that vendors provide statements of their conformance to standards issued by relevant standards bodies, such as HL7 and DICOM. Standards conformance is a prerequisite for vendors adopting IHE Integration Profiles.

Also note that there are critical requirements for any successful integration project that IHE cannot address. Successfully integrating systems still requires a project plan that minimizes disruptions and describes fail-safe strategies, specific and mutually understood performance expectations, well-defined user interface requirements, clearly identified systems limitations, detailed cost objectives, plans for maintenance and support, etc.

2.7 History of Annual Changes

In the 2005-2006 cycle of the IHE Patient Care Coordination initiative, the first release of the IHE PCC Technical Framework introduced the following integration profile:

• Cross-Enterprise Sharing of Medical Summaries (XDS-MS) – a mechanism to automate the sharing process between care providers of Medical Summaries, a class of clinical documents that contain the most relevant portions of information about the patient intended for a specific provider or a broad range of potential providers in

435

440

450

different settings. Medical Summaries are commonly created and consumed at points in time of transfers of care such as referrals or discharge.

In the 2006-2007 cycle of the IHE Patient Care Coordination initiative, the following integration profiles were added to the technical framework.

- 455
- Exchange of Personal Health Record Content (XPHR) provides a standardsbased specification for managing the interchange of documents between a Personal Health Record used by a patient and systems used by other healthcare providers to enable better interoperability between these systems.

460

Basic Patient Privacy Consents (BPPC) – enables XDS Affinity Domains to be more flexible in the privacy policies that they support, by providing mechanisms to record patient privacy consents, enforce these consents, and create Affinity Domain defined consent vocabularies that identify information sharing policies. Please Note: This profile was transferred to the ITI Domain in the Fall of 2007, and can be found here http://www.ihe.net/Technical Framework/index.cfm#IT

465

- Pre-procedure History and Physical Content Profile (PPHP) supports the exchange of information allowing for the assessment and amelioration of risks related to a procedure. *Please Note: This profile has been withdrawn*.
- **Emergency Department Referral Profile (EDR)** provides a means to communicate medical summary data from an EHR System to an EDIS System.

In the 2007-2008 cycle of the IHE Patient Care Coordination initiative, the following integration 470 profiles were added to the technical framework.

- Antepartum Care Summary (APS) describes the content and format of summary documents used during Antepartum care.
- Emergency Department Encounter Summary (EDES) describes the content and format of records created during an emergency department visit.

475

Functional Status Assessment Profile (FSA) - supports the handoff of assessment information between practitioners during transfers of care by defining the Functional Status Assessment option on the XDS-MS and XPHR Profiles.

480

Query for Existing Data (QED) - allows information systems to query data repositories for clinical information on vital signs, problems, medications, immunizations, and diagnostic results. • Public Health Laboratory Report (PHLAB) - extends the XD*-LAB Profile to

support reporting from public health laboratories for disease surveillance activities. Please Note: This profile has been subsequently moved to the XD-LAB specification, and can be found here http://ihe.net/Technical_Frameworks/#laboratory

485 In addition, all content within the technical framework was revised in the 2007-2008 cycle to encourage compatibility with the ASTM/HL7 Continuity of Care Document Implementation Guide.

In the 2008-2009 cycle of the IHE Patient Care Coordination initiative, the following integration profiles were added to the technical framework.

- Antepartum Record (APR) describes the content and format of summary documents used during Antepartum care.
- Care Management (CM) describes the content and format of summary documents used during Antepartum care.
- Immunization Content (IC) describes the content and format of summary documents used during Antepartum care.
- Cancer Registry Pathology Report (CPR) describes the content and format of summary documents used during Antepartum care.

2.8 Product Implementations

490

495

520

Developers have a number of options in implementing IHE actors and transactions in product implementations. The decisions cover three classes of optionality:

- For a system, select which actors it will incorporate (multiple actors per system are acceptable).
- For each actor, select the integration profiles in which it will participate.
- For each actor and profile, select which options will be implemented.
- All required transactions must be implemented for the profile to be supported (for XDS-MS, refer to the transaction descriptions for XDS in ITI TF-2). Implementers should provide a statement describing which IHE actors, IHE integration profiles and options are incorporated in a given product. The recommended form for such a statement is defined in PCC TF-1: Appendix C.
- In general, a product implementation may incorporate any single actor or combination of actors. When two or more actors are grouped together, internal communication between actors is assumed to be sufficient to allow the necessary information flow to support their functionality; for example, the Document Source Actor of XDS-MS may use the Patient Identifier Cross-reference Consumer Actor to obtain the necessary patient identifier mapping information from its local patient id to that used in the document sharing domain. The exact mechanisms of such internal communication are outside the scope of the IHE Technical Framework.
 - When multiple actors are grouped in a single product implementation, all transactions originating or terminating with each of the supported actors shall be supported (i.e., the IHE transactions shall be offered on an external product interface). The following examples describe which actors typical systems might be expected to support. This is not intended to be a requirement, but rather to provide illustrative examples.

An acute care EMR serving a hospital might include a Document Source Actor, Document Consumer Actor, a Document Repository Actor, a Patient Identification Consumer Actor, as well as a Secured Node Actor. An Ambulatory EMR serving a physician practice might include a

	IHE Patient Care Coordination Technical Framework Supplement – Query for Existing Data (QED)	
525	Document Source Actor, Document Consumer Actor, a Patient Demographics Client Actor, a well as a Secured Node Actor.	ıs

3 Query for Existing Data Integration Profile (QED)

The Query for Existing Data Profile (QED) supports dynamic queries for clinical data,, including vital signs, problems, medications, immunizations, diagnostic results, procedures and visit history. A wide variety of systems often need access to dynamic clinical information stored and maintained in an EMR system or other clinical data repository. This profile makes the information widely available to other systems within and across enterprises to support provision of better clinical care. The information made available by this profile can be used to support clinical care, quality reporting, financial transactions, public health reporting, clinical trials, drug interaction checking, and patient qualification for various protocols.

3.1 Technical Approach

The QED Profile leverages the existing content modeling defined previously in other IHE document profiles and the HL7 CCD®⁴ implementation guide to deliver information that is sematically equivalent as a web service using the IHE ITI web services and HL7 web services guidelines.

3.2 Classification of Information

The QED Profile classifies information into six different categories for the purpose of determining where it might be found.

Common Observations

540

555

These are a collection of simple measurements or reported values that can be determined using simple measuring devices (e.g., Height, Weight), or which can be reported by the patient (date of last menstrual period). These measurements do NOT include anything that might be recorded as a problem, allergy, risk, or which requires interpretation, clinical decision making, or diagnostic quality equipment or procedures for performing the measurement.

Diagnostic Results

These are a collection of observations made or performed using laboratory testing equipment, imaging procedures, vision examinations, et cetera.

Problems and Allergies

These are a collection of diagnoses, clinical findings, allergies, or other risk factors that are recorded for the patient. The information may be obtained from patient reports, or through clinical decision making. It includes such information as would be found in social and family

⁴ CCD is the registered trademarks of Health Level Seven International.

history sections of clinical reports. This classification can be further subdivided into three groups.

560 Conditions

This is a collection of disease conditions for the patient.

Intolerances

This is a collection of the patient's allergies and other intolerances.

Risk Factors

565 This is

This is a collection of the patients significant risk factors, as might be established based on a review of family history, social history, occupational exposures, et cetera. By themselves, they may not be indicative of a disease condition, but could contribute to one.

Medications

This is a collection of the medications that a patient is or has been taking for treatment of one or more conditions.

Immunizations

This is a collection of immunizations that have been given, or which are planned to be given to the patient.

575 Professional Services

This is a collection of procedures and/or encounters which the patient has participated in, or is expected to participate in.

Each of these major classifications of information can often be found in distinct repositories of information. For example, patient vital signs, problems and allergies may be recorded in simple EHR system; diagnostic results in a laboratory or radiology information system; medications in a pharmacy information system, immunizations in an immunization registry, and professional services in a practice management system.

3.3 Actors/Transaction

There are two actors in this profile, the Clinical Data Consumer and the Clinical Data Source.

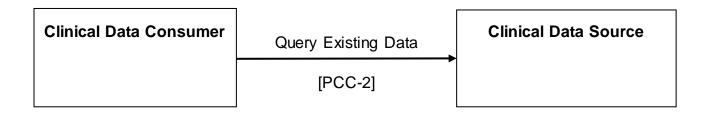


Figure 3.3-1: Query for Existing Data Actor Diagram

The table below lists the transactions for each actor directly involved in the Query for Existing

Data Profile. In order to claim support of this integration profile, an implementation must
perform the required transactions (labeled 'R'). Transactions labeled 'O' are optional. A complete
list of options defined by this integration profile and that implementations may choose to support
is listed below under the Options Section.

Actor	Name	Optionality	Transaction
Clinical Data Consumer	Query Existing Data	R	PCC-2
Clinical Data Source	Ouery Existing Data	R	PCC-2

Note: The Actor shall support at least one of these transactions.

3.4 Options

Actor	Option	
Clinical Data Source	Vital Signs Option (1)	
	Problems and Allergies Option (1)	
	Diagnostic Results Option (1)	
	Medications Option (1) Immunizations Option (1)	
	Multi-Patient Query Option	
	Vital Signs Option (1)	
Clinical Data Consumer	Problems and Allergies Option (1)	
	Diagnostic Results Option (1)	

IHE Patient Care Coordination Technical Framework Supplement – Query for Existing Data (QED)

Medications Option (1)
Immunizations Option (1)
Professional Services Option (1)
Multi-Patient Query Option

⁽¹⁾ At least one of these options shall be supported by the Actor

Requirements for the actors that implement these options are summarized below, and are given in more detail in the description of transaction PCC-2 found in PCC TF-2:3.1.

3.4.1 Vital Signs Option

A Clinical Data Consumer that implements the Vital Signs Option implements the Query Existing Data transaction using the specified vocabulary to query for vital signs. A Clinical Data Source that implements the Vital Signs Option responds to all vocabulary specified for vital signs in PCC-2 in section 6.3.3.4.5.

3.4.2 Problems and Allergies Option

A Clinical Data Consumer that implements the Problems and Allergies Option implements the Query Existing Data transaction using the specified vocabulary to query for problems or allergies or both. A Clinical Data Source that implements the Problems and Allergies Option responds to all vocabulary specified for problems and allergies in PCC-2 in section 6.3..

3.4.3 Diagnostic Results Option

A Clinical Data Consumer that implements the Diagnostic Results Option implements the Query Existing Data transaction using the specified vocabulary to query for diagnostic results. A Clinical Data Source that implements the Diagnostic Results Option responds to all vocabulary specified for Diagnostic Results in PCC-2 in section 6.3.3.5.2.

3.4.4 Medications Option

A Clinical Data Consumer that implements the Medications Option implements the Query Existing Data transaction using the specified vocabulary to query for medications. A Clinical Data Source that implements the Medications Option responds to all vocabulary specified for medications in PCC-2 in section 6.3.3.3.

3.4.5 Immunizations Option

A Clinical Data Consumer that implements the Immunizations Option implements the Query Existing Data transaction using the specified vocabulary to query for immunizations. A Clinical Data Source that implements the Immunizations Option responds to all vocabulary specified for immunizations in PCC-2 in section 6.3.3.3.5.

3.4.6 Professional Services Option

A Clinical Data Consumer that implements the Professional Services Option implements the Query Existing Data transaction using the specified vocabulary to query for professional services or both. A Clinical Data Source that implements the Professional Services Option responds to all vocabulary specified for professional services in PCC-2 in section 6.3.3.1.

3.4.7 Multi-Patient Query Option

A Clinical Data Consumer that implements the Multi-Patient Query Option requests information about multiple patients using a wildcard for the patient identifier. A Clinical Data Source that implements the Multi-Patient Query Option responds to a request for information about multiple patients when the patient identifier is expressed using a wildcard.

3.5 Grouping

635

3.5.1 Audit Trail and Node Authentication and Consistent Time

All actors of this profile shall be grouped with either the Secure Node or the Secure Application

Actor, to ensure the security of the information being exchanged. These actors shall also implement Time Client to ensure that consistent time is maintained across systems.

3.5.2 Retrieve Form for Data Capture

When grouped with a Form Filler or Form Manager Actor, a Clinical Data Consumer Actor shall appropriately populate forms with recently gathered clinical data.

645 **3.5.3 Cross Enterprise Document Sharing**

A Clinical Data Source Actor may be grouped with a Cross Enterprise Document Repository Actor. Data gathered from clinical documents submitted to the Document Repository can be a source of information returned by the Clinical Data Source Actor. Information returned by the Clinical Data Source shall include references to all documents used in generating the results.

3.5.4 Content Integration Profiles

A Content Creator may be grouped with a Clinical Data Consumer to obtain some or all of the information necessary to create a Medical Summary based on information found in a Clinical Data Source.

A Content Creator may be grouped with a Clinical Data Source. When grouped with a Content Creator, the Clinical Data Source Actor shall respond to queries containing the relevant vocabulary codes used by the Content Creator.

Note: This may create additional vocabulary requirements on applications implementing the Clinical Data Source Profile and another IHE content profile!

3.5.5 Patient Identity Cross Referencing and Patient Demographics Query

A clinical data consumer may be grouped with a Patient Identifier Cross-reference Consumer or a Patient Demographics Consumer Actor to resolve patient identifiers prior to submitting queries to a Repository.

Within an enterprise, the need to cross-reference patient identifiers may not be necessary. However, once enterprise boundaries are crossed, these identifiers will need to be resolved. In that case either PIX or PDQ shall be used.

3.6 Process Flow

665

680

685

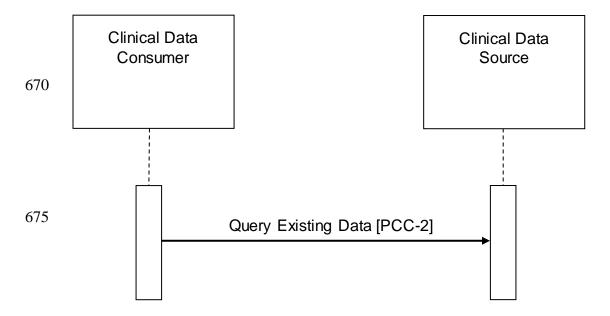


Figure 3.6-1 Query for Existing Data Process Flow

3.6.1 Clinical Trials

A patient participating in a clinical trial arrives for a trial-related visit to a physician office. The physician completes a report in his/her EMR gathering information relevant to the trial. Upon completion of the visit, a research assistant gathers the data relevant to the trial and submits it to the clinical trial information system.

Among the data needed to gather are the patient's current medications. During the information gathering process, forms are populated with the list of the patient's current medications via a query of the EMR where the patient data is stored using [PCC-2]. Information gathered by these forms in then stored in the clinical trial information system.

690 **3.6.2 Claims**

695

700

705

710

715

A claims administrator begins a claim for treatment of a patient who is pregnant. They log into their practice management system to begin processing the claim. Since this claim is for services provided during pregnancy, a patient measurement is needed to complete the claim. The practice management / billing system queries the EMR for the date of last menstruation for the patient using [PCC-2], and completes the claim. It may also query the EMR for details of the procedures performed using [PCC-2].

3.6.3 Drug Safety

Medication to be administered for a radiology procedure may cause an allergic reaction in some patients. The RIS can query the EMR for current problems and allergies and medications using [PCC-2] to enable display of this information to the operator, or to send to a decision support system to determine if this medication is OK to administer.

A CPOE system needs to generate a medication order for a patient for a medication whose dosage is based on weight. Prior to generating the order, the system will query the EMR for the most recent weight measurements of the patient to determine the correct dose using [PCC-2]. The system also request information about the patient's current problems and allergies and medications to perform drug interaction checking before completing the order.

3.6.4 Public Health, Biosurveillance, and Disease Registries

During a routine pediatric visit, an EMR queries an immunization registry for the immunization history for the patient using [PCC-2]. Upon review of the information, it appears that on a recent visit, the patient was scheduled for immunization, but the immunization was not given due to a current fever. The fever is no longer present, so the immunization is given to the patient.

Upon completion of the visit, a reporting application is notified. The reporting application queries the EMR visit data to see if any immunizations were given during the just completed visit using [PCC-2]. If an immunization was given during the visit, the reporting application collects the appropriate data and submits it to an immunization registry.

3.6.5 Identifying Qualifying Patients

Decision support systems can query the EMR to obtain specific data elements for a patient, and use that information to determine if the patient qualifies for a clinical trial, or if the visit is one that requires additional reporting.

Upon completion of a visit, the EMR activates a decision support system. The decision support system queries the EMR for patient diagnoses using [PCC-2]. Upon determining that the patient has been diagnosed with Diabetes, the decision support system notifies the EMR that it needs to activate protocols for diabetic care. This use case could be continued as described in the section below.

725 **3.6.6 Quality Reports and Disease Management**

Upon completion of a visit, certain quality measures need to be gathered in order to produce an aggregate measure. A quality system can query the EMR to determine for each patient the values that need to be measured.

A diabetic patient completes a routine visit. The EMR queries a Lab Result Repository using [PCC-2] to determine if a recent HgA1C result is available from the last six months. Upon failing to find one the EMR system notifies the physician that an updated HgA1C test is required.

3.6.7 Disease Management

A physician wants to monitor a patient's blood sugar levels and body mass index. She requests a graph of the patient's blood sugar lab results (lab) and BMI (vital signs) for the past 9 months from a desktop application. The desktop application queries the EMR for the selected vital signs for the indicated time period using [PCC-2], and graphs the data appropriately.

Actor Definitions

Actors are information systems or components of information systems that produce, manage, or act on information associated with operational activities in the enterprise.

Content Creator

The Content Creator is responsible for the creation of content and transmission to a Content Consumer.

Content Consumer

A Content Consumer is responsible for viewing, import, or other processing of content created by a Content Creator.

Clinical Data Consumer

A Clinical Data Consumer makes use of clinical patient data.

Clinical Data Source

A Clinical Data Source maintains patient information about vital signs, problem and allergies, results from diagnostic tests (e.g., Lab, Imaging, or other test results), medications, immunizations or historical or planned visits and procedures.

Transaction Definitions

Query Existing Data

Request information about recent patient information, used to obtain vital signs measurements, problems and allergies, diagnostic results, medications, immunizations, or procedures or visits relevant for a patient. The query may request information about some or

all of the above topics, or may request information on a specific topic, or one entered for a specific encounter or date range.

Appendix A How to Prepare an IHE Integration Statement

IHE Integration Statements are documents prepared and published by vendors to describe the conformance of their products with the IHE Technical Framework. They identify the specific IHE capabilities a given product supports in terms of IHE actors and integration profiles described in the technical frameworks of each domain.

- Users familiar with these concepts can use Integration Statements to determine what level of integration a vendor asserts a product supports with complementary systems and what clinical and operational benefits such integration might provide. Integration Statements are intended to be used in conjunction with statements of conformance to specific standards (e.g., HL7, IETF, DICOM, W3C, etc.).
- The IHE testing process, culminating in a multi-party interactive testing event called the Connect-a-thon, provides vendors with valuable feedback and provides a baseline indication of the conformance of their implementations. The process is not intended to independently evaluate, or ensure, product compliance. In publishing the results of the Connect-a-thon and facilitating access to vendors' IHE Integration Statements, IHE and its sponsoring organizations are in no way attesting to the accuracy or validity of any vendor's IHE Integration Statements or any other claims by vendors regarding their products.
- IMPORTANT -- PLEASE NOTE: Vendors have sole responsibility for the accuracy and validity of their IHE Integration Statements. Vendors' Integration Statements are made available through IHE simply for consideration by parties seeking information about the integration capabilities of particular products. IHE and its sponsoring organizations have not evaluated or approved any IHE Integration Statement or any related product, and IHE and its sponsoring organizations shall have no liability or responsibility to any party for any claims or damages, whether direct, indirect, incidental or consequential, including but not limited to business interruption and loss of revenue, arising from any use of, or reliance upon, any IHE Integration Statement.

A.1 Structure and Content of an IHE Integration Statement

An IHE Integration Statement for a product shall include:

1. The Vendor Name

800

810

- 790 2. The Product Name (as used in the commercial context) to which the IHE Integration Statement applies.
 - 3. The Product Version to which the IHE Integration Statement applies.
 - 4. A publication date and optionally a revision designation for the IHE Integration Statement.
- 795 5. The following statement: "This product implements all transactions required in the IHE Technical Framework to support the IHE Integration Profiles, Actors and Options listed below:"
 - 6. A list of IHE Integration Profiles supported by the product and, for each Integration Profile, a list of IHE Actors supported. For each integration profile/actor combination, one or more of the options defined in the IHE Technical Framework may also be stated. Profiles, Actors and Options shall use the names defined by the IHE Technical Framework Volume I. (Note: The vendor may also elect to indicate the version number of the Technical Framework referenced for each Integration Profile.)

Note that implementation of the integration profile implies implementation of all required transactions for an actor as well as selected options. The statement shall also include references and/or internet links to the following information:

- 7. Specific internet address (or universal resource locator [URL]) where the vendor's Integration Statements are posted
- 8. URL where the vendor's standards conformance statements (e.g., HL7, DICOM, etc.) relevant to the IHE transactions implemented by the product are posted.
- 9. URL of the IHE Initiative's web page for general IHE information www.himss.org/ihe.

An IHE Integration Statement is not intended to promote or advertise aspects of a product not directly related to its implementation of IHE capabilities.

A.2 Format of an IHE Integration Statement

815 Each Integration Statement shall follow the format shown below. Vendors may add a cover page and any necessary additional information in accordance with their product documentation policies.

IHE Integration Statement	Date	12 Oct 2005	
Vendor	Product Name	Version	
Any Medical Systems Co.	IntegrateRecord	V2.3	
This product implements all transactions required in the IHE Technical Framework to support the IHE Integration Profiles, Actors and Options listed below:			
Integration Profiles Implemented	Actors Implemented	Options Implemented	
Cross-Enterprise Sharing of Medical Summaries	Document Consumer	View Option	
Audit Trail and Node Authentication	Secure Node	none	
Patient Identity Cross-referencing	Patient Identifier Cross-reference Consumer	PIX Update Notification	
Internet address for vendor's IHE information:www.anymedicalsystemsco.com/ihe			
Links to Standards Conformance Statements for the Implementation			
HL7 www.anymedicalsystemsco.com/hl7			
Links to general information on IHE			
In North America: www.ihe.het	In Europe: www.ihe-europe.org	In Japan: www.jira- net.or.jp/ihe-j	

The assumption of an integration statement is that all actors listed are functionally grouped and conform to any profile specifications for such groupings. In case of exceptions the vendor must explicitly describe the functional groupings.

Volume 2

1 Preface to Volume 2

1.1 Intended Audience

830

835

840

845

850

825 The intended audience of this document is:

- Technical staff of vendors planning to participate in the IHE initiative
- IT departments of healthcare institutions
- Experts involved in standards development
- Anyone interested in the technical aspects of integrating healthcare information systems

1.2 Related Information for the Reader

The reader of volume 2 should read or be familiar with the following documents:

- Volume 1 of the Cross-Enterprise Document Sharing (XDS) Integration Profile documented in the ITI Infrastructure Technical Framework (See http://www.ihe.net/Technical_Framework/index.cfm).
- Volume 1 of the Notification of Document Availability (NAV) Integration Profile documented in the ITI Infrastructure Technical Framework (See http://www.ihe.net/Technical Framework/index.cfm).
- Volume 1 of the Audit Trail and Node Authentication (ATNA) Integration Profile documented in the ITI Infrastructure Technical Framework (See http://www.ihe.net/Technical_Framework/index.cfm).
- HL7 Clinical Document Architecture Release 2: Section 1, CDA Overview.
- Care Record Summary Implementation Guide for CDA Release 2 (US Realm): Section 1
- Presentations from IHE Workshop: Effective Integration of the Enterprise and the Health System June 28–29, 2005: http://www.ihe.net/Participation/workshop_2005.cfm, June 2005:
- For a RHIO-3.ppt Leveraging IHE to Build RHIO Interoperability
- Cross-Enterprise Document Sharing (XDS)
- Notification of Document Availability (NAV)
- Educ.ppt Patient Care Coordination
- Use Cases for Medical Summaries
- Ovrw.ppt Patient Care Coordination Overview of Profiles

1.2.1 How this Document is Organized

Section 1 is the preface, describing the intended audience, related resources, and organizations and conventions used within this document.

Section 2 provides an overview of the concepts of IHE actors and transactions used in IHE to define the functional components of a distributed healthcare environment.

Section 3 defines transactions in detail, specifying the roles for each actor, the standards employed, the information exchanged, and in some cases, implementation options for the transaction.

Section 4 defines a set of payload bindings with transactions.

Section 5 defines the content modules that may be used in transactions.

1.2.2 Conventions Used in this Volume

This document has adopted the following conventions for representing the framework concepts and specifying how the standards upon which the IHE Technical Framework is based should be applied.

1.2.2.1 The Generic IHE Transaction Model

Transaction descriptions are provided in section 4. In each transaction description, the actors, the roles they play, and the transactions between them are presented as use cases.

The generic IHE transaction description includes the following components:

- Scope: a brief description of the transaction.
- Use case roles: textual definitions of the actors and their roles, with a simple diagram relating them, e.g.:

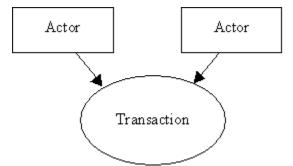


Figure 1.2-1: Use Case Role Diagram

- Referenced Standards: the standards (stating the specific parts, chapters or sections thereof) to be used for the transaction.
- Interaction Diagram: a graphical depiction of the actors and transactions, with related processing within an actor shown as a rectangle and time progressing downward, similar to:

875

Actor Actor Actor

MSG1

MSG2

MSG3

Figure 1.2-2: Interaction Diagram

- The interaction diagrams used in the IHE Technical Framework are modeled after those described in Grady Booch, James Rumbaugh, and Ivar Jacobson, *The Unified Modeling Language User Guide*, <u>ISBN 0-201-57168-4</u>. Simple acknowledgment messages are omitted from the diagrams for brevity.
 - *Message definitions*: descriptions of each message involved in the transaction, the events that trigger the message, its semantics, and the actions that the message triggers in the receiver.

1.3 Copyright Permissions

Health Level Seven, Inc., has granted permission to the IHE to reproduce tables from the HL7 standard. The HL7 tables in this document are copyrighted by Health Level Seven, Inc. All rights reserved. Material drawn from these documents is credited where used.

1.4 How to Contact Us

IHE Sponsors welcome comments on this document and the IHE initiative. They should be directed to http://www.ihe.net/PCC_Public_Comments.

900

890

2 Introduction

905

915

920

This document, the IHE Patient Care Coordination Technical Framework (PCC TF), defines specific implementations of established standards. These are intended to achieve integration goals that promote appropriate exchange of medical information to coordinate the optimal patient care among care providers in different care settings. It is expanded annually, after a period of public review, and maintained regularly through the identification and correction of errata. The latest version of the document is always available via the Internet at http://www.ihe.net/Technical Framework/index.cfm, where the technical framework volumes specific to the various healthcare domains addressed by IHE may be found.

The IHE Patient Care Coordination Technical Framework identifies a subset of the functional components of the healthcare enterprises and health information networks, called IHE actors, and specifies their interactions in terms of a set of coordinated, standards-based transactions.

The other domains within the IHE initiative also produce Technical Frameworks within their respective areas that together form the IHE Technical Framework. Currently, the following IHE Technical Framework(s) are available:

- IHE IT Infrastructure Technical Framework
- IHE Cardiology Technical Framework
- IHE Laboratory Technical framework
- IHE Radiology Technical Framework
- IHE Patient Care Coordination Technical Framework

Where applicable, references are made to other technical frameworks. For the conventions on referencing other frameworks, see the preface of this volume.

2.1 Relationship to Standards

- The IHE Technical Framework identifies functional components of a distributed healthcare environment (referred to as IHE actors), solely from the point of view of their interactions in the healthcare enterprise. At its current level of development, it defines a coordinated set of transactions based on standards (such as HL7, IETF, ASTM, DICOM, ISO, OASIS, etc.) in order to accomplish a particular use case. As the scope of the IHE initiative expands, transactions based on other standards may be included as required.
- P30 Each transaction may have as its payload one or more forms of content, as well as specific metadata describing that content within the transaction. The specification of the payload and metadata about it are the components of a Content Integration Profile. The payload is specified in a Content Module, and the impacts of any particular payload on a transaction are described within a content binding. The payloads of each transaction are also based on standards (such as HL7, IETF, ASTM, DICOM, ISO, OASIS, etc.), again, in order to meet the needs of a specific

use case.

In some cases, IHE recommends selection of specific options supported by these standards. However, IHE does not introduce technical choices that contradict conformance to these standards. If errors in or extensions to existing standards are identified, IHE's policy is to report them to the appropriate standards bodies for resolution within their conformance and standards evolution strategy.

IHE is therefore an implementation framework, not a standard. Conformance claims for products must still be made in direct reference to specific standards. In addition, vendors who have implemented IHE integration capabilities in their products may publish IHE Integration Statements to communicate their products' capabilities. Vendors publishing IHE Integration Statements accept full responsibility for their content. By comparing the IHE Integration Statements from different products, a user familiar with the IHE concepts of actors and integration profiles can determine the level of integration between them. See PCC TF-1: Appendix C for the format of IHE Integration Statements.

2.2 Relationship to Product Implementations

The IHE actors and transactions described in the IHE Technical Framework are abstractions of the real-world healthcare information system environment. While some of the transactions are traditionally performed by specific product categories (e.g., HIS, Clinical Data Repository, Electronic Health record systems, Radiology Information Systems, Clinical Information Systems or Cardiology Information Systems), the IHE Technical Framework intentionally avoids associating functions or actors with such product categories. For each actor, the IHE Technical Framework defines only those functions associated with integrating information systems. The IHE definition of an actor should therefore not be taken as the complete definition of any product that might implement it, nor should the framework itself be taken to comprehensively describe the architecture of a healthcare information system.

The reason for defining actors and transactions is to provide a basis for defining the interactions among functional components of the healthcare information system environment. In situations where a single physical product implements multiple functions, only the interfaces between the product and external functions in the environment are considered to be significant by the IHE initiative. Therefore, the IHE initiative takes no position as to the relative merits of an integrated environment based on a single, all-encompassing information system versus one based on multiple systems that together achieve the same end.

2.3 Relation of this Volume to the Technical Framework

The IHE Technical Framework is based on actors that interact through transactions using some form of content.

Actors are information systems or components of information systems that produce, manage, or act on information associated with operational activities in the enterprise.

Transactions are interactions between actors that transfer the required information through standards-based messages.

37

940

945

950

955

960

965

975 The implementation of the transactions described in this PCC TF-2 support the specification of Integration Profiles defined in PCC TF-1. The role and implementation of these transactions require the understanding of the Integration profile they support.

There is often a very clear distinction between the transactions in a messaging framework used to package and transmit information, and the information content actually transmitted in those messages. This is especially true when the messaging framework begins to move towards mainstream computing infrastructures being adopted by the healthcare industry.

In these cases, the same transactions may be used to support a wide variety of use cases in healthcare, and so more and more the content and use of the message also needs to be profiled, sometimes separately from the transaction itself. Towards this end IHE has developed the concept of a Content Integration Profile.

Content Integration Profiles specify how the payload of a transaction fits into a specific use of that transaction. A content integration profile has three main parts. The first part describes the use case. The second part is binding to a specific IHE transaction, which describes how the content affects the transaction. The third part is a Content Module, which describes the payload of the transaction. A content module is specified so as to be independent of the transaction in which it appears.

2.3.1 Content Modules

980

985

990

995

1000

The Patient Care Coordination Technical Framework organizes content modules categorically by the base standard. At present, the PCC Technical Framework uses only one base standard, CDA Release 2.0, but this is expected to change over time. Underneath each standard, the content modules are organized using a very coarse hierarchy inherent to the standard. So for CDA Release 2.0 the modules are organized by document, section, entry, and header elements.

Each content module can be viewed as the definition of a "class" in software design terms, and has associated with it a name. Like "class" definitions in software design, a content module is a "contract", and the PCC Technical Framework defines that contract in terms of constraints that must be obeyed by instances of that content module. Each content module has a name, also known as its template identifier. The template identifiers are used to identify the contract agreed to by the content module. The PCC Technical Committee is responsible for assigning the template identifiers to each content module.

- Like classes, content modules may inherit features of other content modules of the same type (Document, Section or Entry) by defining the parent content module that they inherit from. They may not inherit features from a different type. Although information in the CDA Header is in a different location than information in a CDA Entry, these two content modules are considered to be of the same type, and so may inherit from each other when necessary.
- The PCC Technical Framework uses the convention that a content module cannot have more than one parent (although it may have several ancestors). This is similar to the constraint in the JavaTM programming language, where classes can derive from only one parent. This convention

is not due to any specific technical limitation of the technical framework, but does make it easier for software developers to implement content modules.

- Each content module has a list of data elements that are required (R), required if known (R2), and optional (O). The presentation of this information varies with the type of content module, and is described in more detail below. Additional data elements may be provided by the sender that are not defined by a specific content module, but the receiver is not required to interpret them.
- Required data elements must always be sent. Data elements that are required may under exceptional circumstances have an unknown value (e.g., the name of an unconscious patient). In these cases the sending application is required to indicate the reason that the data is not available.
- Data elements that are marked required if known (R2) must be sent when the sending application has that data available. The sending application must be able to demonstrate that it can send all required if known elements, unless it does not in fact gather that data. When the information is not available, the sending application may indicate the reason that the data is not available.
- Data elements that are marked optional (O) may be sent at the choice of the sending application. Since a content module may include data elements not specified by the profile, some might ask why these are specified in a content module. The reason for specifying the optional data elements is to ensure that both sender and receiver use the appropriate semantic interpretation of these elements. Thus, an optional element need not be sent, but when it is sent, the content module defines the meaning of that data element, and a receiver can always be assured of what that data element represents when it is present. Senders should not send an optional data element with an unknown value. If the value is not known, simply do not send the data element.
- Other data elements may be included in an instance of a content module over what is defined by the PCC Technical Framework. Receivers are not required to process these elements, and if they do not understand them, must ignore them. Thus, it is not an error to include more than is asked for, but it is an error to reject a content module because it contains more than is defined by the framework. This allows value to be added to the content modules delivered in this framework, through extensions to it that are not defined or profiled by IHE. It further allows content modules to be defined later by IHE that are refinements or improvements over previous content modules.
 - For example, there is a Referral Summary content module defined in this framework. In later years an ED Referral content module can be created that inherits the constraints of the Referral Summary content module, with a few more use case specific constraints added. Systems that do not understand the ED Referral content module but do understand the Referral Summary content module will be able to interoperate with systems that send instances of documents that conform to the ED Referral content module. This interoperability, albeit at a reduced level of functionality, is by virtue of the fact that ED Referrals are simply a refinement of the Referral Summary.
- In order to retain this capability, there are a few rules about how the PCC Technical Committee creates constraints. Constraints that apply to any content module will always apply to any

content modules that inherit from it. Thus, the "contracts" are always valid down the inheritance hierarchy. Secondly, data elements of a content module will rarely be deprecated. This will usually occur only in the cases where they have been deprecated by the base standard. While any specific content module has a limited scope and set of use cases, deprecating the data element prevents any future content module from taking advantage of what has already been defined when a particular data element has been deprecated simply because it was not necessary in the original use case.

2.3.1.1 Document Content Module Constraints

1055

1070

1075

1080

1085

Each document content module will define the appropriate codes used to classify the document, and will also describe the specific data elements that are included. The code used to classify it is specified using an external vocabulary, typically LOINC in the case of CDA Release 2.0 documents. The set of data elements that make up the document are defined, including the whether these data elements must, should or may be included in the document. Each data element is typically a section within the document, but may also describe information that is contained elsewhere within of the document (e.g., in the header). Each data element is mapped into a content module via a template identifier, and the document content module will further indicate whether these are data elements are required, required if known or optional.

Thus, a document content module shall contain as constraints:

• The template identifier of the parent content module when there is one.

- The LOINC code or codes that shall be used to classify the document.
- A possibly empty set of required, required if known, and optional section content modules, and their template identifiers.
- A possibly empty set of required, required if known, and optional header content modules, and their template identifiers.
- Other constraints as necessary.

The template identifier for the document will be provided in the narrative, as will the legal LOINC document type codes and if present, any parent template identifier.

The remaining constraints are presented in two tables. The first table identifies the relevant data elements as determined during the technical analysis, and maps these data elements to one or more standards. The second table actually provides the constraints, wherein each data element identified in the first table is repeated, along with whether it is required, required if known, or optional. Following this column is a reference to the specification for the content module that encodes that data element, and the template identifier assigned to it. The simple example below completes the content specification described above. A simplified example is shown below.

Sample Document Specification SampleDocumentOID

Sample Document has one required section, and one entry that is required if known

2.3.1.1.1 Specification

Data Element Name	Opt	Template ID
Sample Section Comment on section	R	SampleSectionOID
Sample Entry Comment on entry	R2	SampleEntry OID

Table 2.3-1

2.3.1.1.2 Conformance

CDA Release 2.0 documents that conform to the requirements of this content module shall indicate their conformance by the inclusion of the appropriate <templateId> elements in the header of the document. This is shown in the sample document below.

<ClinicalDocument xmlns='urn:hl7-org:v3'> <typeId extension="POCD HD000040" root="2.16.840.1.113883.1.3"/> <templateId root='SampleDocumentOID'/> <id root=' ' extension=' '/> <code code=' ' displayName=' '</pre> codeSystem='2.16.840.1.113883.6.1' codeSystemName='LOINC'/> <title>Sample Document</title> <effectiveTime value='20080601012005'/> <confidentialityCode code='N' displayName='Normal'</pre> codeSystem='2.16.840.1.113883.5.25' codeSystemName='Confidentiality' /> <languageCode code='en-US'/> <component><structuredBody> <component> <section> <templateId root='SampleSectionOID'/> <!-- Required Sample Section content --> </section> </component> </strucuredBody></component> </ClinicalDocument>

2.3.1.1.3 Schematron

```
<pattern name='Template_SampleDocumentOID'>
<rule context='*[cda:templateId/@root="SampleDocumentOID"]'>
   <!-- Verify that the template id is used on the appropriate type of
object -->
   <assert test='../cda:ClinicalDocument'>
    Error: The Sample Document can only be used on Clinical
Documents.
   </assert>
   <!-- Verify the document type code -->
   <assert test='cda:code[@code = "{{{LOINC}}}}"]'>
    Error: The document type code of a Sample Document must be
\{\{\{\texttt{LOINC}\}\}\}
   </assert>
   <assert test='cda:code[@codeSystem = "2.16.840.1.113883.6.1"]'>
    Error: The document type code must come from the LOINC code
    system (2.16.840.1.113883.6.1).
   </assert>
   <assert test='.//cda:templateId[@root = "SampleSectionOID"]'>
     <!-- Verify that all required data elements are present -->
    Error: A(n) Sample Document must contain Sample Section.
    See http://wiki.ihe.net/index.php?title=SampleDocumentOID
   </assert>
   <assert test='.//cda:templateId[@root = "SampleEntryOID"]'>
     <!-- Alert on any missing required if known elements -->
     Warning: A(n) Sample Document should contain Sample Entry.
     See http://wiki.ihe.net/index.php?title=SampleDocumentOID
   </assert>
 </rule>
</pattern>
```

2.3.1.2 Section Content Module Constraints

Section content modules will define the content of a section of a clinical document. Sections will usually contain narrative text, and so this definition will often describe the information present in the narrative, although sections may be wholly comprised of subsections.

Sections may contain various subsections, and these may be required, required if known or optional. Sections may also contain various entries, and again, these may be required, required if known, or optional. A section may not contain just entries; it must have at least some narrative text or subsections to be considered to be valid content.

Again, sections can inherit features from other section content modules. Once again, sections are classified using an external vocabulary (again typically this would be LOINC), and so the list of possible section codes is also specified. Sections that inherit from other sections will not specify a LOINC code unless it is to restrict the type of section to smaller set of LOINC codes specified by one of its ancestors.

Thus, a section content module will contain as constraints:

- The template identifier of the parent content module when there is one.
- The LOINC code or codes that shall be used to classify the section.
- A possibly empty set of required, required if known, and optional section content modules, and their template identifiers for the subsections of this section.
- A possibly empty set of required, required if known, and optional entry content modules, and their template identifiers.
- Other constraints as necessary.

These constraints are presented in this document using a table for each section content module, as shown below.

Sample Section				
Template ID	SampleSo	SampleSectionOID		
Parent Template	foo (SampleParentOID)			
General Description	Description of this section			
LOINC Codes	Opt	Description		
XXXXX-X	R	SECTION NAME		
Entries	Opt	Description		
OID	R	Sample Entry		
Subsections	Opt	Description		

1095

1100

OID Sample Subsection 2.3.1.2.1 Parent Template The parent of this template is <u>foo</u>. <component> <section> <templateId root='SampleParentOID'/> <templateId root='SampleSectionOID'/> <id root=' ' extension=' '/> <code code=' ' displayName='</pre> codeSystem='2.16.840.1.113883.6.1' codeSystemName='LOINC'/> Text as described above </text> <entry> Required and optional entries as described above </entry> <component> Required and optional subsections as described above </component> </section>

2.3.1.3 Entry and Header Content Modules Constraints

Entry and Header content modules are the lowest level of content for which content modules are defined. These content modules are associated with classes from the HL7 Reference Information Model (RIM). These "RIM" content modules will constrain a single RIM class. Entry content modules typically constrain an "Act" class or one of its subtypes, while header content modules will normally constrain "Participation", "Role" or "Entity" classes, but may also constrain an "Act" class.

Entry and Header content modules will describe the required, required if known, and optional XML elements and attributes that are present in the CDA Release 2.0 instance. Header and Entry content modules may also be built up using other Header and Entry content modules. An entry or header content module may also specify constraints on the vocabularies used for codes found in the entry, or data types for the values found in the entry.

Thus, an entry or header content module will contain as constraints:

- The template identifier of the parent content module when there is one.
- A description of the XML elements and attributes used in the entry, along with explanations of their meaning.
- An indication of those XML elements or attributes that are required, required if known, or optional.
- Vocabulary domains to use when coding the entry.

1125

IHE Patient Care Coordination Technical Framework Supplement – Query for Existing Data (QED)

- Data types used to specify the value of the entry.
- Other constraints as necessary.

An example is shown below:

Sample Entry

Some text describing the entry.

```
<observation classCode='OBS' moodCode='EVN'>
    <templateId root='foo'/>
</observation>
```

1140 2.3.1.4 <observation classCode='OBS' moodCode='EVN'>

Some details about the observation element

2.3.1.5 <templateId root='foo'/>

Some details about the template id element

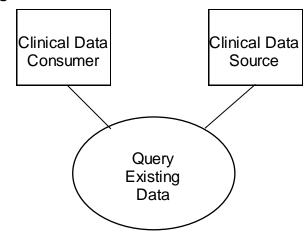
3 IHE Transactions

This section defines each IHE transaction in detail, specifying the standards used, and the information transferred.

3.2 Query Existing Data

This section corresponds to Transaction PCC-2 of the IHE Patient Care Coordination Technical Framework. Transaction PCC-2 is used by the Clinical Data Consumer and Clinical Data Source Actors.

3.2.1 Use Case Roles



Actor

1150

1155 Clinical Data Consumer

Role

Requests clinical data matching a minimal set of selection criteria from the Clinical Data Source.

Corresponding HL7 Version 3 Application Roles

1160 Care Record Query Placer (QUPC_AR004030UV)

Query by Parameter Placer (QUQI_AR000001UV01)

Actor

Clinical Data Source

Role

Returns clinical data matching the selection criteria supplied by the Clinical Data Consumer.

Corresponding HL7 Version 3 Application Roles

Care Record Query Fulfiller (QUPC_AR004040UV)

Query by Parameter Fulfiller (QUQI_AR000002UV01)

1170 **3.2.2 Referenced Standards**

Care Record <u>HL7 Care Provision Care Record (DSTU)</u>

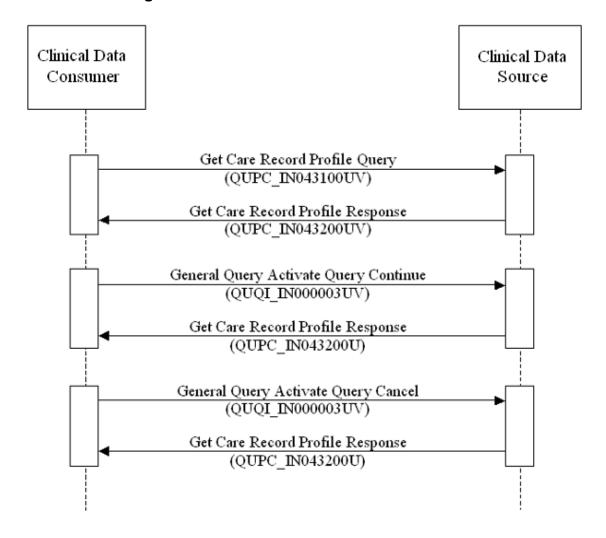
CareQuery <u>HL7 Care Provision Care Record Query (DSTU)</u>

HL7 Version 3 Standard: Infrastructure Management – Query Infrastructure

HL7WS HL7 Version 3 Standard: Transport Specification - Web Services Profile, Release

SOAP
 Simple Object Access Protocol Version 1.1 (SOAP 1.1)
 SOAP12
 Simple Object Access Protocol Version 1.2 (SOAP 1.2)

3.2.3 Interaction Diagrams



3.2.4 Get Care Record Profile Query

3.2.4.1 Trigger Events

When the Clinical Data Consumer needs to obtain information about a patient it will trigger a Get Care Record Care Profile event. This corresponds to the HL7 trigger event: QUPC_TE043100UV.

3.2.4.2 Message Semantics

The Query Care Record Event Profile Query corresponds to the HL7 Interaction QUPC_IN043100UV.

A schema for this interaction can be found at:

 $\frac{http://www.hl7.org/v3ballot2007\,may/html/processable/multicacheschemas/Q\,UPC_IN043100UV}{.xsd}. This schema includes:$

- the transmission wrapper MCCI_MT000100UV01,
- the control act wrapper QUQI_MT020001UV01, and
- the message payload QUPC_MT040100UV.

These components of the interaction are specified in the HL7 standards described above.

3.2.4.3 Transmission Wrapper

1185

The transmission wrapper MCCI_MT000100UV01 provides information about the message transmission and routing. Transmission wrappers are further described in ITI TF-2: Appendix O. An example transmission wrapper is given below for this interaction. Items marked in dark gray are transmitted as specified in ITI TF-2: Appendix O. Items in bold black text are further constrained by this profile in this interaction.

```
<QUPC IN043100UV xmlns="urn:hl7-org:v3" ITSVersion="XML 1.0"
1195
                         xmlns:xsi="http://www.w3.org/2001/XMLSchema-instance">
         <id root=' ' extension=' '/>
         <creationTime value=' '/>
         <interactionId extension='QUPC_IN043100UV' root='2.16.840.1.113883.5'/>
         cprocessingCode code='D|P|T'/>
1200
        cprocessingModeCode code='T'/>
         <acceptAckCode code='AL'/>
         <receiver typeCode="RCV">
           <device determinerCode="INSTANCE">
            <id/>
1205
             <name/>
             <telecom value=' ' />
            <manufacturerModelName/>
             <softwareName/>
           </device>
1210
        </receiver>
         <sender typeCode="SND">
           <device determinerCode="INSTANCE">
            <id/>
            <name/>
1215
            <telecom value=' ' />
            <manufacturerModelName/>
            <softwareName/>
          </device>
        </sender>
1220
         <controlActProcess>
         See Control Act Wrapper below
         </controlActProcess>
        </QUPC_IN043100UV>
```

3.2.4.3.1 <QUPC_IN043100UV xmlns="urn:hl7-org:v3" ITSVersion="XML_1.0" xmlns:xsi="http://www.w3.org/2001/XMLSchema-instance">

The HL7 Interaction being sent will control the name of the root element in the message. The namespace of this message shall be urn:hl7-org:v3, and the ITSVersion attribute shall be "XML_1.0".

3.2.4.3.2 <interactionId extension='QUPC_IN043100UV' root='2.16.840.1.113883.5'/>

The identifier for the interaction shall be sent as shown above.

3.2.4.3.3 cessingModeCode code='T'/>

The processingModeCode distinguishes the type of processing being performed. This element shall be present and have the value shown above to indicate that this message is for current processing.

3.2.4.3.4 <acceptAckCode code='AL'/>

The acceptAckCode indicates whether the sender wants to receive an acknowledgement, and shall be sent as shown above.

1230

3.2.4.4 Control Act Wrapper

The control act wrapper QUQI_MT020001UV01 provides information about the business actors related to the transaction, including the author or performer of the act. Control act wrappers are further described in ITI TF-2: Appendix O. An example transmission wrapper is given below for this interaction. Items marked in dark gray are transmitted as specified in ITI TF-2: Appendix O. Items in bold black text are further constrained by this profile in this interaction.

```
1245
```

```
<controlActProcess moodCode="RQO">
         <id root=' ' extension=' '/>
          <code code='QUPC_TE043100UV'/>
          <effectiveTime value=' '/>
1250
          <languageCode code=' '/>
          <authorOrPerformer typeCode=' '></authorOrPerformer>
          <queryByParameter>
           <id root=' ' extension=' '/>
           <statusCode code='new'/>
1255
           <responseModalityCode code='R'/>
           <responsePriorityCode code='I'/>
           <initialQuantity value=/>
           <initialQuantityCode code='REPC RM000100UV' codeSystem='2.16.840.1.113883'>
           <parameterList>
1260
             see Query Parameter List below
           </parameterList>
          </queryByParameter>
        </controlActProcess>
```

3.2.4.4.1 <controlActProcess moodCode="RQO">

The controlActProcess element is where information about the business act being performed is recorded. The moodCode is set to "RQO" by the sender to indicate a request to perform an action, in this case, a query.

3.2.4.4.2 <code code='QUPC TE043100UV'/>

The trigger event which caused the act to be transmitted is recorded in the code element is recorded as shown above.

3.2.4.4.3 <queryByParameter>

HL7 Version 3 messages that perform a query specify the details of it in the <queryByParameter> element.

3.2.4.4.4 <id root=' ' extension=' '/>

The sending system shall specify the identifier of the query. This is the identifier that is used in subsequent continuation or cancel messages.

3.2.4.4.5 <statusCode code='new'/>

When passing the parameter list, the <statusCode> element shall be recorded as above to indicate that this is a new query.

1280 3.2.4.4.6 1280 3.2.4.4.6 </pre

The query response shall always be in real-time.

3.2.4.4.7 <responsePriorityCode code='I'/>

The query response shall always be immediate.

3.2.4.4.8 <initialQuantityCode code='REPC_RM000100UV' codeSystem='2.16.840.1.113883.5'>

The <initialQuantityCode> shall be sent when <initialQuantity> is sent. The code shall be the identifier of the HL7 artifact that is to be counted (e.g., R-MIM or C-MET identifier). In this profile what is being counted is clinical statements, so the code to use shall be REPC_RM000100UV.

1290 **3.2.4.5 Parameter List**

1285

1295

1300

The message supports specification of the data items listed in the table below as query parameters. The first column of this table provides the name of the parameter. The next column indicates the number of times it may occur in the query. The next column indicates the type of data expected for the query parameter. The next column indicates the vocabulary domain used for coded values. The last two columns indicate whether the Clinical Data Consumer must send this parameter and whether the Clinical Data Source must support this parameter.

A Clinical Data Consumer may supply parameters other than those required by this profile, but must appropriately handle any detected issue alert raised by the Clinical Data Source in its response.

Table 3.2-1: Query Parameters for PCC-2

Parameter Name	Cardinality	Data Type	Vocabulary Domain	Clinical Data Consumer	Clinical Data Source
careProvisionCode	01	CD		0	R
careProvisionReason	0*	CD		0	0
<u>careRecordTimePeriod</u>	01	IVL <ts></ts>		O	R
<u>clinicalStatementTimePeriod</u>	01	IVL <ts></ts>		O	R
includeCarePlanAttachment	01	BL		R	R
<u>maximumHistoryStatements</u>	01	INT		0	R

Parameter Name	Cardinality	Data Type	Vocabulary Domain	Clinical Data Consumer	Clinical Data Source
$\underline{patient Administrative Gender}$	01	CE	AdministrativeGender	0	R
<u>patientBirthTime</u>	01	TS		0	R
<u>patientId</u>	11	II		R	R
<u>patientName</u>	01	PN		0	R

An example of the query specification is described in the figure below.

```
1305
         <parameterList>
           <careProvisionCode>
             <value code='' displayName='' codeSystem='' codeSystemName=''/>
           </careProvisionCode>
           <careProvisionReason>
1310
             <value code='' displayName='' codeSystem='' codeSystemName=''/>
           </careProvisionReason>
           <careRecordTimePeriod>
             <value><low value=''/><high value=''/></value>
           </careRecordTimePeriod>
1315
           <clinicalStatementTimePeriod>
             <value><low value=''/><high value=''/></value>
           </clinicalStatementTimePeriod>
           <includeCarePlanAttachment><value value='true false'/></includeCarePlanAttachment>
           <maximumHistoryStatements><value=''/></maximumHistoryStatements>
1320
           <patientAdministrativeGender>
             <value code='' displayName=''</pre>
               codeSystem='2.16.840.1.113883.5.1' codeSystemName='AdministrativeGender'/>
           </patientAdministrativeGender>
           <patientBirthTime><value=''/></patientBirthTime>
1325
           <patientId><value root='' extension=''/></patientId>
           <patientName><value></patientName>
         </parameterList>
```

3.2.4.5.1 <parameterList>

The <parameterList> element shall be present, and contains the set of query parameters being used in this query.

3.2.4.5.2 <careProvisionCode><value code=' ' displayName=' ' codeSystem=' ' codeSystemName=' '/></careProvisionCode>

This <are ProvisionCode> may be present. This element describes the information that is being looked for in the <value> element. When the <are ProvisionCode> element is not present, it indicates that all relevant results are to be reported up to the maximum number specified in maximumHistoryStatements for each result. To obtain results that have not been coded, the <value> element may be specified with a nullFlavor attribute. There are various flavors of NULL defined in the HL7 NullFlavor vocabulary. A query for results coded using a specific flavor of

null shall return all flavors of null that are equal to, or subordinate to that flavor of null within the HL7 hierarchy of null flavors. A Clinical Data Consumer can restrict the results returned in the query by setting the value attribute of <value> element in the <careProvisionCode> element to a code identifying the clinical data to be returned. A Clinical Data Source can use the codes specified in the sections below to obtain different kinds of clinical data.

A Clinical Data Consumer implementing one of the options for that actor shall be able to issue a query using at least one of the codes listed for that option as specified in the table below. A Clinical Data Source implementing one of these options must support all codes listed in the table below for that option.

Actor Option	Code	Returns	Template Id
Vital Signs Option	COBSCAT	All Vital Signs	Vital Signs Observation
	Any Code from the Vital Signs Table below	The vital sign identified by the code	Vital Signs Observation
	MEDCCAT	All problem entries	Problem Entry
	CONDLIST	All Concern Entries	Concern Entry
Problems and Allergies Option	PROBLIST	All Problem Concerns	Problem Concern
	INTOLIST	All Allergy Concerns	Allergy and Intolerance Concern
	RISKLIST	All Risks ¹	Concern Entry
Diagnostic Results Option	LABCAT	All Lab Results	Simple Observations
	DICAT	All Imaging Results	Simple Observations
	RXCAT	All Medications	<u>Medications</u>
	MEDLIST	All Medications	<u>Medications</u>
Medications Option	CURMEDLIST	All active medications	<u>Medications</u>
	DISCHMEDLIST	Discharge Medications	<u>Medications</u>
	HISTMEDLIST	All Historical Medications	<u>Medications</u>
Immunizations Option	IMMUCAT	All Immunizations	<u>Immunizations</u>
Professional Services Option	PSVCCAT	All professional service entries	Encounters Procedures Entry

IHE Patient Care Coordination Technical Framework Supplement – Query for Existing Data (QED)

A Clinical Data Consumer Actor may make requests using other codes not specified above to obtain other clinical data, but these are not guaranteed to be supported by the Clinical Data Source actor.

Note: Clinical Data Sources that are grouped with Content Creators are required to support the vocabulary used within the templates defining the content being created!

Querying for Substances

1370

Often, a query needs to identify a particular substance, such as in the case for a query about the use of a specific medication, immunization, or allergy to a given substance. To support these queries, IHE requires that Clinical Data Sources that can respond to queries using appropriate vocabularies for substances use the following form:

3.2.4.5.3 <value code='DRUG|IMMUNIZE|INTOL' displayName=' 'codeSystem='1.3.5.1.4.1.19376.1.5.3.2' codeSystemName='IHEActCode'>

The <value> element expresses in the code attribute whether the act being queried for is:

Code	Definition
DRUG	Treatment with a specific drug
IMMUNIZ	Immunization of a patient
INTOL	A record of an allergy or intolerance to a substance

One of the values listed above shall be used in the code attribute. The codeSystem shall be recorded as listed above.

3.2.4.5.4 <qualifier><name code='SUBSTANCE|SUBSTCLASS'/>

The <qualifier> element further qualifies the concept being requested. The <name> element indicates whether the substance is being described, or the class of substances is being described.

Code	Definition
SUBSTANCE	The substance used
SUBSTCLASS	A class of substances used

3.2.4.5.5 <value code=' ' displayName=' ' codeSystem=' ' codeSystemName=' '/>

The <value> element inside the <qualifier> describes the substance or class of substances of interest in the query.

3.2.4.5.6 <careProvisionReason><value code=' ' displayName=' ' codeSystem=' ' codeSystemName=' '/></careProvisionReason>

This element identifies the reason why the result was recorded. If specified, only those results which are recorded for the specified reason will be returned.

The <value> element of the <careProvisionReason> element may contain a value identifying a specific condition that was the reason for obtaining the result or prescribing the medication or immunization. A Clinical Data Source Actor that chooses to honor this query parameter shall return only those results that were for the indicated reason. Should the Clinical Data Source Actor not support the use of the <careProvisionReason> element, it shall indicate this by raising the appropriate alert as described in the expected actions recorded in PCC-2.

For Public Comment

1380

1405

For immunizations, there is a desire to identify a specific immunization program that was the reason for the immunization, how might an immunization program be referenced? A code might identify the specific pathogen against which the patient is being immunized, but for public health use, a more discrete question is being asked: What program caused the patient to come in for immunization? This seems to require the ability to query for an identifier.

3.2.4.5.7 <careRecordTimePeriod><value><low value=' '/><high value=' '/></value></careRecordTimePeriod>

This element describes the time period over which the results were recorded. A query could for example, request new entries that have been processed for this patient since the last query request. If specified, only those results that were authored within the specified time period will be returned.

3.2.4.5.8 <clinicalStatementTimePeriod><value><low value=' '/><high value=' '/></value></clinicalStatementTimePeriod>

This element describes the effective time for the clinical statement. If specified, only those results that were effective within the clinical statement effective time will be returned.

The effectiveTime range of the returned clinical statements shall overlap or be wholly contained within the time range described by the <clinicalStatementTimePeriod> element. In the example below, the clinical statements with the effectiveTime values represented by time ranges B, C and D would be returned, while those with effectiveTime values represented by time ranges A and E would not, because they fall outside of the specified <clinicalStatementTimePeriod> value.

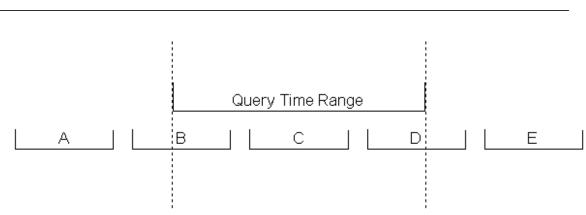


Figure 3.2-1: Effective Time and Clinical Statement Time Period

1410 3.2.4.5.9 <includeCarePlanAttachment><value value='true|false'/></includeCarePlanAttachment>

The <includeCarePlanAttachment> element shall be sent, and must be set to either true or false depending upon whether care plans should be returned or not. A Data Source may choose not to honor this request when the value is set to true, but must then raise a BUS detected issue alert to indicate that this capability is not supported. Note that many data repositories will not associate a care plan attachment with a specific result.

3.2.4.5.10 <maximumHistoryStatements><value value=' '/></maximumHistoryStatements>

This value indicates the maximum number of each type of result that will be returned by the query. No more than the maximum number will be returned. This value is NOT the maximum number of clinical statements returned, rather it is the maximum number of clinical statements returned for individual type of clinical statement specified in the careProvisionCode. Thus, if all results are requested (e.g., all Vital Signs), and maximumHistoryStatements/value/@ value = 1, you will receive the most current value for each kind of result requested (e.g., one each of the most recent value for height, weight, blood pressure, temperature, et cetera).

3.2.4.5.11 <patientAdministrativeGender> <value code=' ' displayName=' ' codeSystem='2.16.840.1.113883.5.1' codeSystemName='AdministrativeGender'/>

The patient gender may be provided in the query. If provided, it serves as a verification of the patient identity. The value must match the patient gender of the patient specified in patientId. If the two values do not match, the Clinical Data Source will raise a detected issue alert.

3.2.4.5.12 <patientBirthTime><value value=' '/></patientBirthTime>

The patient birth time may be provided in the query. If provided, it serves as a verification of the patient identity. The value must match the patient birth time of the patient specified in patientId. If the two values do not match, the Clinical Data Source will raise a detected issue alert.

1415

3.2.4.5.13 <patientld><value root=' ' extension=' '/></patientld>

The patient identifier shall be specified in this element. The root and extension attributes shall be present. When used in cross enterprise settings, the root attribute shall the affinity domain identity OID.

Sending a query with a known invalid patientId element can be used to *ping* a Clinical Data Source. For example, setting the root attribute to "0" and omitting the extension attribute should result in a response that raises an ILLEGAL detected issue alert on the patientId field, since the value "0" will never be used as the OID of a patient identity domain. This capability can be used by a Clinical Data Consumer to verify that it can connect to a Clinical Data Source when configuration parameters are modified.

To request data for multiple patients, a Clinical Data Consumer implementing the Multi-Patient Query Option shall use the * character in the extension when specifying that any patient identifier will match. When this wildcard is used, the <patientName>, <patientGenderCode> or <patientBirthTime> elements shall not be used.

1450 3.2.4.5.14 <patientName><value></value></patientName>

The patient name may be provided in the query. If provided, it serves as a verification of the patient identity. The value must match the patient name of the patient specified in patientId. If the two values do not match, the Clinical Data Source will raise a detected issue alert.

3.2.4.6 Expected Actions -- Clinical Data Consumer

The clinical data consumer shall send a query as specified in the QUPC_IN043100UV interaction. The message shall be sent using web services as specified in the ITI-TF: Appendix V. The name of the query response message shall be QUPC_IN043100UV_Message in the WSDL. The following WSDL snippet defines the type for this message:

The message type is declared to be of the appropriate type by the following WSDL snippet:

Other WSDL declarations required for this transaction are defined under the Domain Content section.

3.2.5 Get Care Record Profile Response

3.2.5.1 Trigger Events

1480

1485

This message is triggered upon receipt of a Query Care Record Event Profile Query, or General Query Activate Query Continue or General Query Query Cancel Message. This corresponds to HL7 trigger event: QUPC_TE043200UV

3.2.5.2 Message Semantics

The Get Care Record Profile Response corresponds to the HL7 Interaction QUPC_IN043200UV. A schema for this interaction can be found at:

 $\frac{http://www.hl7.org/v3ballot2007\,may/html/processable/multicacheschemas/Q\,UPC_IN043200UV}{.xsd.\,This\,\,schema\,\,includes:}$

- the transmission wrapper MCCI_MT000300UV01,
- the control act wrapper MFMI_MT700712UV01, and
- the message payload REPC_MT004000UV.

These components of the interaction are specified in the HL7 standards described above.

1490 **3.2.5.3 Transmission Wrapper**

The transmission wrapper MCCI_MT000300UV01 provides information about the message transmission and routing. Transmission wrappers are further described in ITI TF-2: Appendix O.

An example transmission wrapper is given below for this interaction. Items marked in dark gray are transmitted as specified in ITI TF-2: Appendix O. Items in bold black text are further constrained by this profile in this interaction.

```
<QUPC_IN043200UV xmlns="urn:hl7-org:v3" ITSVersion="XML_1.0"</pre>
                        xmlns:xsi="http://www.w3.org/2001/XMLSchema-instance">
         <id root=' ' extension=' '/>
         <creationTime value=' '/>
1500
         <interactionId extension='QUPC_IN043200UV' root='2.16.840.1.113883.5'/>
         cprocessingCode code='D|P|T'/>
        cprocessingModeCode code='T'/>
         <acceptAckCode code='NE'/>
         <receiver typeCode="RCV">
1505
           <device determinerCode="INSTANCE">
            <id/>
             <name/>
             <telecom value=' ' />
            <manufacturerModelName/>
1510
             <softwareName/>
           </device>
        </receiver>
         <sender typeCode="SND">
           <device determinerCode="INSTANCE">
1515
            <id/>
            <name/>
            <telecom value=' ' />
            <manufacturerModelName/>
             <softwareName/>
1520
          </device>
         </sender>
         <controlActProcess>
         See Control Act Wrapper below
         </controlActProcess>
1525
        </QUPC_IN043200UV>
```

3.2.5.3.1 <QUPC_IN043200UV xmlns="urn:hl7-org:v3" ITSVersion="XML_1.0" xmlns:xsi="http://www.w3.org/2001/XMLSchema-instance">

The HL7 Interaction being sent will control the name of the root element in the message. The namespace of this message shall be urn:hl7-org:v3, and the ITSVersion attribute shall be "XML 1.0".

3.2.5.3.2 <interactionId extension='QUPC_IN043200UV' root='2.16.840.1.113883.5'/>

The identifier for the interaction shall be sent as shown above.

3.2.5.3.3 code='T'/>

The processingModeCode distinguishes the type of processing being performed. This element shall be present and have the value shown above to indicate that this message is for current processing.

3.2.5.3.4 <acceptAckCode code='NE'/>

The acceptAckCode indicates whether the receiver wants to receive an acknowledgement, and shall be sent as shown above. Query responses shall not require acknowledgements.

3.2.5.4 Control Act Wrapper

1545

The control act wrapper MFMI_MT700712UV01 provides information about the business actors related to the transaction, including the author or performer of the act. Control act wrappers are further described in ITI TF-2: Appendix O. An example transmission wrapper is given below for this interaction. Items marked in dark gray are transmitted as specified in ITI TF-2: Appendix O. Items in bold black text are further constrained by this profile in this interaction.

```
<controlActProcess moodCode="EVN">=
         <id root=' 'extension=' '/>
1550
         <code code='QUPC_TE043200UV'/>
         <effectiveTime value=' '/>
         <languageCode code=' '/>
         <authorOrPerformer typeCode=' '></authorOrPerformer>
         <subject>
1555
            See Query Response below
         </subject>
         <queryAck>
           <queryId root=' ' extension=' '/>
           <statusCode code=' '/>
1560
           <queryResponseCode code=' '/>
           <resultTotalQuantity value=' '/>
           <resultCurrentQuantity value=' '/>
           <resultRemainingQuantity value=' '/>
         </queryAck>
1565
       </controlActProcess>
```

3.2.5.4.1 <controlActProcess moodCode="EVN">

The controlActProcess element is where information about the business act being performed is recorded. The moodCode is set to "EVN" by the sender to indicate a response to a query.

3.2.5.4.2 <code code='QUPC TE043200UV'/>

The trigger event which caused the act to be transmitted is recorded in the code element is recorded as shown above.

3.2.5.4.3 <subject>

The <subject> element shall be present to record the responses in a query request or continuation response.

1575 **3.2.5.4.4 <queryAck>**

The queryAck element is transmitted in any message that is a response to a query, query continuation or query cancellation message.

3.2.5.4.5 <queryld root=' 'extension=' '/>

The <queryId> element shall be transmitted in a queryAck element. It shall contain an identifier that was used in the original query message.

3.2.5.4.6 <statusCode code=' '/>

The statusCode element in the queryAck element indicates the status of the query. It may contain the value 'deliveredResponse' or 'aborted'. If the value is 'aborted', no additional messages should be sent to the Clinical Data Source for the specified query.

1585 3.2.5.4.7 <queryResponseCode code=' '/>

1590

1595

The queryResponseCode element indicates at a high level the results of performing the query. It may have the value 'OK' to indicate that the query was performed and has results. It may have the value 'NF' to indicate that the query was performed, but no results were located. It may have the value 'QE' to indicate that an error was detected in the incoming query message, or 'AE' to indicate some other application error occurred.

3.2.5.4.8 <resultTotalQuantity value=' '/>

The resultTotalQuantity element should be present, and if so, enumerates the number of results found. It shall be present once the last result has been located by the Clinical Data Source. This element gives the count of the total number of results located by the query. When present, the resultRemainingQuantity element shall also be present.

3.2.5.4.9 <resultCurrentQuantity value=' '/>

The resultCurrentQuantity element shall be present, and shall enumerate number of results returned in the current response.

3.2.5.4.10 <resultRemainingQuantity value=' '/>

This resultRemainingQuantity element may be present, and shall be present if resultTotalQuantity is present. It shall enumerate the number of results that follow the results currently returned.

3.2.5.5 Query Response

The <subject> element of the <controlActProcess> element shall appear as shown in the example below.

<subject> <registrationEvent> <statusCode code='active'/> 1610 <custodian> <assignedEntity> <id root='' extension=''/> <addr></addr> <telecom></telecom> 1615 <assignedOrganization> <name></name> </assignedOrganization> </assignedEntity> </custodian> 1620 <subject 2> <careProvisionEvent> <recordTarget> <patient> <id root='' extension=''/> 1625 <addr></addr> <telecom value='' use=''/> <statusCode code='active'/> <patientPerson> <name></name> 1630 <administrativeGenderCode code='' displayName='' codeSystem='2.16.840.1.113883.5.1' codeSystemName='AdministrativeGender'/>

thTime value=''/> </patientPerson> 1635 </patient> </recordTarget> <pertinentInformation3> <!-- Domain Content --> </pertinentInformation3> 1640 </careProvisionEvent> <parameterList> </parameterList> </subject2> </registrationEvent> 1645 </subject>

3.2.5.5.1 <subject>

The <subject> element shall be present, and is where the results are returned.

3.2.5.5.2 <registrationEvent>

At least one <registrationEvent> element shall be present for each set of records returned from a different custodial source.

The <registrationEvent> is used to record the information about how the <careProvisionEvent> being returned was recorded or "registered" in the custodial system. The response to a Care Profile query is a CareProvisionEvent that is constructed in response to the query. This <careProvisionEvent> is transitory in nature, and has limited "registration" information content.

IHE Patient Care Coordination Technical Framework Supplement – Query for Existing Data (QED)

A Clinical Data Source that aggregates information from two or more other data repositories shall separate the information into multiple <registrationEvent> elements so as to record the different custodians of the information.

A Clinical Data Source that implements the Multi-Patient Query Option and is responding to a query asking for information about multiple patients shall separate information about each distinct patient into multiple <registrationEvent> elements so as to record the different patients associated with each response.

3.2.5.5.3 <statusCode code='active'/>

The <statusCode> element records the status of the data records. Queries shall only return active records, not replaced records, so the value of this element shall always be returned as 'active'.

1665 **3.2.5.5.4 < custodian >**

1660

The <custodian> element records the Clinical Data Source that is the custodian, or "owner", of the data record. A Data Source Actor may return records from multiple custodians, but shall separate the data records from each custodian into different <registrationEvent> elements.

3.2.5.5.5 <assignedEntity>

The <assignedEntity> element shall be present, and provides contact and identification information about the <custodian>.

3.2.5.5.6 <id root=' ' extension=' '/>

The <id> element shall be present, and shall uniquely identify the custodian of the data records.

3.2.5.5.7 <addr></addr>

The <addr> element shall be present, and shall provide a postal address for the custodian of the data records.

3.2.5.5.8 <telecom></telecom>

At least one <telecom> element shall be present that provides a telephone number to contact the custodian of the data records. A <telecom> element may be present that provides the web service end-point address of the custodian of the data records.

For Public Comment

1680

How might the web service end-point address be used? Is it a good idea to include it, or should we omit this from the profile?

3.2.5.5.9 <assignedOrganization> <name></name>

</assignedOrganization>

The name of the organization that is the custodian of the data records shall be provided.

3.2.5.5.10 <subject2>

The <subject2> element provides the data content requested from the query.

3.2.5.5.11 <careProvisionEvent>

The <careProvisionEvent> elements returned by the Care Record Profile Query are compositions based upon the information requested in the query. It is transitory in nature, and does not necessarily correspond to a single care provision activity stored within the Clinical Data Source.

3.2.5.5.12 <recordTarget>

The <recordTarget> element records information about the patient for whom the Clinical Data Source is returning results.

1695 **3.2.5.5.13 <patient>**

1705

The <patient> element contains information identifying the patient and providing contact information.

3.2.5.5.14 <id root=' ' extension=' '/>

At least one <id> element shall be present that identifies the patient. This <id> element shall be the same as the value of the <patientId> passed in the query. Other <id> elements may be present.

3.2.5.5.15 <addr></addr>

At least one <addr> element shall be present to provide a postal address for the patient. It may have the nullFlavor attribute set to UNK if unknown (e.g., for a repository that contains pseudonomized information), or set to MSK for repositories that may contain the information, but which do not choose to divulge the information (e.g., due to access permissions, et cetera).

3.2.5.5.16 <telecom value=' ' use=' '/>

At least one <telecom> element shall be present to provide a telephone number to contact the patient. It may have the nullFlavor attribute set to UNK if unknown (e.g., for a repository that contains pseudonomized information), or set to MSK for repositories that may contain the information, but which do not choose to divulge the information (e.g., due to access permissions, et cetera). Other <telecom> elements may be present to contain other contact methods, e.g., e-mail. One cannot determine from a <telecom> element with the nullFlavor attribute whether it is supposed to contain a telephone number, e-mail address, URL, or other sort of

telecommunications address. Due to this limitation, the assumption will be made that a telecom> element with a nullFlavor attribute represents a telephone number that is unavailable.

3.2.5.5.17 <statusCode code='normal'/>

The <statusCode> element shall be present, and shall be represented exactly as shown above. This indicates that the *role* of patient is in one of the normal states, e.g., has not been explicitly removed or "nullified".

3.2.5.5.18 <patientPerson>

1720

1735

The <patientPerson> element shall be present, and provides further identification information about the patient.

3.2.5.5.19 <name></name>

The <name> element shall be present, and normally provides the patient's name. The <name> element may have the nullFlavor attribute set to UNK if unknown (e.g., for a repository that contains pseudonomized information), or set to MSK for repositories that may contain the information, but which do not choose to divulge the information (e.g., due to access permissions, et cetera).

3.2.5.5.20 <administrativeGenderCode code=' ' displayName=' ' codeSystem='2.16.840.1.113883.5.1' codeSystemName='AdministrativeGender'/>

The <administrativeGenderCode> element shall be present, and normally provides the patient's gender using the HL7 <u>AdministrativeGender</u> vocabulary. The <administrativeGender> element may have the nullFlavor attribute set to UNK if unknown (e.g., for a repository that contains pseudonomized information), or set to MSK for repositories that may contain the information, but which do not choose to divulge the information (e.g., due to access permissions, et cetera).

3.2.5.5.21
 sirthTime value=' '/>

3.2.5.5.22 <pertinentInformation3>

<!-- Domain Content>

1745 **<pertinentInformation3>**

This data element shall be present. It shall contain one of the data elements found in the Clinical Data Source that matches the specified query parameters. The content of this data element is a care statement that varies depending upon the specific transaction, and is further defined in the section on Domain Content. Each care statement shall have at least one <author> element that

IHE Patient Care Coordination Technical Framework Supplement – Query for Existing Data (QED)

indicates to whom the care statement is attributed. Each care statement may have zero or more <informant> elements that indicates who provided information related to the care statement. See the section below on Authors and Informants for more information on how this information should be recorded.

3.2.5.5.23 <parameterList>

The <parameterList> shall be present, and shall contain content that is identical to the <parameterList> passed in the query.

3.2.5.6 Expected Actions -- Data Source

The Clinical Data Source shall send a response as specified in the QUPC_IN043200UV interaction. The message shall be sent using web services as specified in the ITI-TF: Appendix V. The name of the query response message shall be QUPC_IN043200UV_Message in the WSDL. The following WSDL snippet defines the type for this message:

The message type is declared to be of the appropriate type by the following WSDL snippet:

```
<message name='QUPC_IN043200UV_Message'>
    <part element='h17:QUPC_IN043200UV' name="Body"/>
    </message>
```

Other WSDL declarations required for this transaction are defined under the Domain Content section.

3.2.5.6.1 Response to a New Query

The Clinical Data Source, shall:

- 1. Receive and validate the query message.
 - 2. Create the response message.
 - 3. Add an ILLEGAL detected issue alert to the response message if the content is invalid (e.g., does not pass schema validation or is otherwise malformed), and immediately return a response indicating the error, and that the query was aborted. Set the text of the alert to the name of the first data element that is not valid. The Clinical Data Source may send more than one ILLEGAL detected issue alert if it is able to determine that multiple data elements in the query are not valid.

1785

1780

1760

- 4. Add a NAT detected issue alert to the response message if the requesting party is not authorized to perform the query, and immediately return a response indicating the error, and that the query was aborted.
- 5. Add a VALIDAT detected issue alert to the response message for each of the patientName, patientGenderCode or patientBirthTime fields specified in the query that do not match the values known by the Clinical Data Source Actor. The text value on the alert shall be set to the name of the parameter that does not match (patientName, patientGenderCode or patientBirthTime).
- 6. Add a BUS detected issue alert to the response message if includeCarePlanAttachment is true, but care plans are not associated with observation values. The text value on the alert shall be set to includeCarePlanAttachment.
- 7. Add a BUS detected issue alert to the response message if a careProvisionReason value is specified, but the Clinical Data Source cannot query by this field. The text value on the alert shall be set to careProvisionReason.
 - 8. Add a KEY204 detected issue alert to the response message if any of the vocabulary domains are not recognized by the Clinical Data Source. The text value on the alert shall be set to the name of the query parameter that used the unrecognized vocabulary domain.
 - 9. Add a CODE_INVALID detected issue alert to the response message if any of the codes specified are not recognized by the Clinical Data Source. The text value on the alert shall be set to the name of the query parameter that used the unrecognized vocabulary domain.
- 10. Add a FORMAT detected issue alert to the response message if any date ranges are incorrectly formed (low > high). The text value on the alert shall be set to the name of the query parameter that has the error.
- 11. Add an ILLEGAL detected issue alert to the response message if the Clinical Data Source does not recognize the identity domain used to identify the patient. Set the text value on the alert to patientId.
- 12. Add a KEY204 detected issue alert to the response message if the Clinical Data Source does not know about the patient. Set the text value on the alert to patientId. This is distinct from having nothing to report. If the patient is recognized but there is no data to report, the result returned should simply have no data. However, if information is requested for a patient that isn't known, then the KEY204 alert shall be raised.
- 13. Add an appropriate detected issue alert if any parameters otherwise not specified by this profile have been provided, but are not supported by the Clinical Data Source.
- 14. If any issues were detected, set queryAck/statusCode/@code to aborted, and queryAct/queryResponse/@code to QE, and return the response.

1790

1795

1800

1805

1810

1815

- 15. Add an ISSUE alert to the response message if at any time during response generation, an application error occurs that prevents further processing. Set the text of the alert to the reason for the application error (e.g., a stack trace or exception message). Set queryAct/statusCode/@code to aborted, and queryAct/responseCode/@code to AE, and return the response.
- 1830 16. Query for the data requested by the query.
 - 17. If results are found, set queryAct/queryResponse/@code to OK, otherwise set it to NF.
 - 18. Set queryAck/statusCode/@code to deliveredResponse.
 - 19. Add any results to the response up to the maximum number of history statements requested.
- 1835 20. If all results have been returned, release the query results.

A conforming Clinical Data Source shall support those parameters that have an R in the Source column from Table 3.2-1, and need not support those query parameters that have an O in this column.

3.2.5.6.2 Response to a Query Continuation

1840 The Clinical Data Source, shall:

1845

1850

1855

- 1. Receive and validate the query continuation message.
- 2. Add an ILLEGAL detected issue alert to the response message if the content is invalid (e.g., does not pass schema validation or is otherwise malformed), and immediately return a response indicating the error, and that the query was aborted. Set the text of the alert to the name of the first data element that is not valid. The Clinical Data Source may send more than one ILLEGAL detected issue alert if it is able to determine that multiple data elements in the continuation are not valid.
- 3. Create the response message.
- 4. Add a KEY204 detected issue alert to the response message if the Clinical Data Source does not recognize the queryId.
- 5. Add a VALIDAT detected issue alert to the response message if the query was previously aborted or otherwise terminated.
- 6. Add an appropriate detected issue alert if any parameters otherwise not specified by this profile have been provided, but are not supported by the Clinical Data Source.
- 7. If any issues were detected, set queryAck/statusCode/@code to aborted, and queryAct/queryResponse/@code to QE, and return the response.
 - 8. Add an ISSUE alert to the response message if at any time during response generation, an application error occurs that prevents further processing. Set the text of the alert to the reason for the application error (e.g., a stack trace or exception message). Set

- 1860
- queryAct/statusCode/@code to aborted, and queryAct/responseCode/@code to AE, and return the response.
- 9. Scroll to the result requested in queryContinuation/startResultNumber, querying additional data if necessary.
- 1865

1870

- 10. If more results are found, set queryAct/queryResponse/@code to OK, otherwise set it to NF.
- 11. If no more results are found, ensure that the queryAck/resultTotalQuantity indicates the total number of results found.
- 12. Set queryAck/statusCode/@code to deliveredResponse.
- 13. Add any results to the response up to the maximum number of history statements requested.
- 14. Return the response message.
- 15. Release query results if no additional messages on the query are received within an application configurable timeout value.

3.2.5.6.3 Response to a Query Cancel

- 1875 The Clinical Data Source, shall:
 - 1. Receive and validate the query cancelation message.
 - 2. Create the response message.
 - 3. Add an ILLEGAL detected issue alert to the response message if the content is invalid (e.g., does not pass schema validation or is otherwise malformed), and immediately return a response indicating the error, and that the query was aborted. Set the text of the alert to the name of the first data element that is not valid. The Clinical Data Source may send more than one ILLEGAL detected issue alert if it is able to determine that multiple data elements in the cancellation are not valid.
- 4. Add a KEY204 detected issue alert to the response message if the Clinical Data Source does not recognize the queryId.
 - 5. Add an appropriate detected issue alert if any parameters otherwise not specified by this profile have been provided, but are not supported by the Clinical Data Source.
 - 6. Add an ISSUE alert to the response message if at any time during response generation, an application error occurs that prevents further processing. Set the text of the alert to the reason for the application error (e.g., a stack trace or exception message).
 - 7. Set queryAck/statusCode/@code to aborted,
 - 8. If any application errors were detected, set the queryAct/queryResponse/@code to AE, otherwise, if any other issues were detected, set the value to QE, otherwise set it to NF.

1890

IHE Patient Care Coordination Technical Framework Supplement – Query for Existing Data (QED)

- 9. Return the response message.
- 1895 10. Release query results.

1900

1905

3.2.5.6.4 Raising Alerts

If the content of the request is not valid (e.g., according to the Schema or the rules of this profile), at least on ILLEGAL alert shall be raised indicating the data element that was invalid. A response will be sent indicating that the request was invalid, and no further processing shall be performed.

If the requesting party is not authorized to perform the query, the minimum response shall be sent indicating only that the requester is not authorized to perform the query.

In other cases, all possible alerts shall be accumulated before returning a response to the caller. This enables Clinical Data Consumer Actors to send a test query that will enable them to verify the vocabulary and other request parameters that are desired.

An alert is raised by sending a response containing one or more <reasonOf> elements, coded as shown below.

3.2.5.6.5 <reasonOf>

The <reasonOf> element is required to indicate that an alert has occurred.

3.2.5.6.6 <detectedIssueEvent>

The details of the alert shall be present in the <detectedIssueEvent> element.

3.2.5.6.7 <code code=' ' displayName=' ' codeSystem='2.16.840.1.113883.5.4' codeSystemName='ActCode'/>

The <code> element shall contain ISSUE or one of its descendants from the HL7 ActCode vocabulary.

3.2.5.6.8 <text></text>

If a validation or other business rule error occurred, the erroneous parameter shall be identified in <text> element using the element name, and nothing else should be present.

If an application error occurred, the <text> element shall contain diagnostic information (e.g., stack trace or exception message).

If the reason for the alert was an unrecognized code (CODE_INVALID), the text element shall contain the name of the erroneous parameter, and may contain a space separated list of OIDs identifying value sets which would be valid.

If the reason for the alert was an unrecognized identifier (KEY204) for the vocabulary used in the careProvisionCode or careProvisionReason element, the text element shall contain the name of the erroneous parameter, and may contain a space separated list of the OIDs for code systems which would be valid.

3.2.5.7Expected Actions -- Clinical Data Consumer

The clinical data consumer processes the query response data. If the response indicates that more data is available, the clinical data consumer can request additional data using the General Query Activate Query Continue message, indicating which data is being requested.

3.2.6 General Query Activate Query Continue

3.2.6.1 Trigger Events

1940

1945

1955

When a Clinical Data Consumer needs to obtain more results from a query, it will trigger the continuation of the query. This corresponds the HL7 trigger event: QUQI_TE000003UV01

3.2.6.2 Message Semantics

- The Query Care Record Event Profile Query corresponds to the HL7 Interaction QUQI_IN000003UV01. A schema for this interaction can be found at:

 http://www.hl7.org/v3ballot2007may/html/processable/multicacheschemas/QUQI_IN000003UV01.xsd. This schema includes:
 - the transmission wrapper MCCI MT000300UV01, and
 - the control act wrapper QUQI_MT000001UV01.

These components of the interaction are specified in the HL7 standards described above.

3.2.6.3 Transmission Wrapper

The transmission wrapper MCCI_MT000300UV01 provides information about the message transmission and routing. Transmission wrappers are further described in ITI TF-2: Appendix O. An example transmission wrapper is given below for this interaction. Items marked in dark gray are transmitted as specified in ITI TF-2: Appendix O. Items in bold black text are further constrained by this profile in this interaction.

```
1965
        <QUQI_IN000003UV01 xmlns="urn:hl7-org:v3" ITSVersion="XML_1.0"
                       xmlns:xsi="http://www.w3.org/2001/XMLSchema-instance">
         <id root=' ' extension=' '/>
         <creationTime value=' '/>
         <interactionId extension='QUQI_IN000003UV01' root='2.16.840.1.113883.5'/>
1970
         cprocessingCode code='D|P|T'/>
         cprocessingModeCode code='T'/>
         <acceptAckCode code='AL'/>
         <receiver typeCode="RCV">
           <device determinerCode="INSTANCE">
1975
             <name/>
            <telecom value=' ' />
             <manufacturerModelName/>
            <softwareName/>
1980
           </device>
        </receiver>
         <sender typeCode="SND">
           <device determinerCode="INSTANCE">
            <id/>
1985
            <name/>
            <telecom value=' ' />
             <manufacturerModelName/>
             <softwareName/>
           </device>
1990
         </sender>
         <controlActProcess>
         See Control Act Wrapper below
        </controlActProcess>
        </QUQI_IN000003UV01>
```

3.2.6.3.1 <QUQI_IN000003UV01 xmlns="urn:hl7-org:v3" ITSVersion="XML_1.0" xmlns:xsi="http://www.w3.org/2001/XMLSchema-instance">

The HL7 Interaction being sent will control the name of the root element in the message. The namespace of this message shall be urn:hl7-org:v3, and the ITSVersion attribute shall be "XML_1.0".

2000 3.2.6.3.2 <interactionId extension='QUQI_IN000003UV01' root='2.16.840.1.113883.5'/>

The identifier for the interaction shall be sent as shown above.

3.2.6.3.3 cessingModeCode code='T'/>

The processingModeCode distinguishes the type of processing being performed. This element shall be present and have the value shown above to indicate that this message is for current processing.

3.2.6.3.4 <acceptAckCode code='AL'/>

The acceptAckCode indicates whether the sender wants to receive an acknowledgement, and shall be sent as shown above.

3.2.6.4 Control Act Wrapper

The control act wrapper QUQI_MT020001UV01 provides information about the business actors related to the transaction, including the author or performer of the act. Control act wrappers are further described in ITI TF-2: Appendix O. An example transmission wrapper is given below for this interaction. Items marked in gray are transmitted as specified in ITI TF-2: Appendix O.

2015 Items in bold black text are further constrained by this profile in this interaction.

```
<controlActProcess moodCode="RQO">
         <id root=' ' extension=' '/>
2020
          <code code='QUQI_TE000003UV01'/>
          <effectiveTime value=' '/>
          <languageCode code=' '/>
          <authorOrPerformer typeCode=' '></authorOrPerformer>
         <queryContinuation>
2025
           <queryId root=' ' extension=' '/>
           <statusCode code='waitContinuedQueryResponse'/>
           <startResultNumber value=' '/>
           <continuationQuantity value=' '/>
         </gueryContinuation>
2030
        </controlActProcess>
```

3.2.6.4.1 <controlActProcess moodCode="RQO">

The controlActProcess element is where information about the business act being performed is recorded. The moodCode is set to "RQO" by the sender to indicate a request to perform an action, in this case, a continuation of a query.

2035 3.2.6.4.2 <code code='QUQI TE000003UV01'/>

The trigger event which caused the act to be transmitted is recorded in the code element as shown above.

3.2.6.5 Continuation Request

3.2.6.5.1 <queryContinuation>

The queryContinuation element shall be sent in messages that are used to obtain more query results or cancel a current query.

3.2.6.5.2 <queryld root=' 'extension=' '/>

The identifier of the query to continue or cancel shall be reported in the queryId element.

3.2.6.5.3 <statusCode code='waitContinuedQueryResponse'/>

The statusCode element shall be sent, and indicates that this is a continuation of the query.

3.2.6.5.4 <startResultNumber value=' '/>

2050

2055

2075

The startResultNumber element may be sent to indicate the query result to start returning from. If this element is sent, it shall be honored by the Clinical Data Source. If this element is omitted, results will be sent that follow the last set of results sent. Results are numbered from 1, so setting this value to 1 will start with the first result returned. Setting this value to a number less than 1 will result in undefined application behavior.

3.2.6.5.5 < continuation Quantity value=' '/>

The continuationQuantity element may be sent on continuation requests to indicate the number of addition records to return. If sent it shall have a value greater than 0. The Clinical Data Source may send fewer results than requested, but shall send no more than this value.

3.2.6.5.6 Expected Actions -- Clinical Data Consumer

Upon completion of all result processing, the clinical data consumer shall send a General Query Query Activate Continue message to obtain additional results.

The Clinical Data Source shall send a response as specified in the QUQI_IN000003UV01
2060 interaction. The message shall be sent using web services as specified in the ITI-TF: Appendix V. The name of the query response message shall be QUQI_IN000003UV01_Message in the WSDL. The following WSDL snippet defines the type for this message:

The message type is declared to be of the appropriate type by the following WSDL snippet:

```
<message name='QUQI_IN000003UV01_Message'>
    <part element='h17:QUQI_IN000003UV01' name="Body"/>
    </message>
```

Other WSDL declarations required for this transaction are defined under the Domain Content section.

3.2.7 General Query Query Cancel

3.2.7.1 Trigger Events

2090

2095

When the Clinical Data Consumer is finished with the query, it shall cancel the query. This corresponds the HL7 trigger event: QUQI TE000003UV01 -- General Query Activate Query Continue

3.2.7.2 Message Semantics

- The Query Care Record Event Profile Query Cancel corresponds to the HL7 Interaction QUQI_IN000003UV01. A schema for this interaction can be found at:

 http://www.hl7.org/v3ballot2007may/html/processable/multicacheschemas/QUQI_IN000003UV
 01.xsd. This schema includes:
 - the transmission wrapper MCCI_MT000300UV01, and
 - the control act wrapper QUQI_MT000001UV01.

These components of the interaction are specified in the HL7 standards described above.

3.2.7.3 Transmission Wrapper

The transmission wrapper MCCI_MT000300UV01 provides information about the message transmission and routing. Transmission wrappers are further described in ITI TF-2: Appendix O. The transmission wrapper used in the Query Cancel message is the same as the transmission wrapper used in the Query Continuation message described in the previous section.

3.2.7.4 Control Act Wrapper

The control act wrapper QUQI_MT020001UV01 provides information about the business actors related to the transaction, including the author or performer of the act. Control act wrappers are further described in ITI TF-2: Appendix O. An example transmission wrapper is given below for this interaction. Items marked in gray are transmitted as specified in ITI TF-2: Appendix O. Items in bold black text are further constrained by this profile in this interaction.

```
2105
        <controlActProcess moodCode="RQO">
         <id root=' ' extension=' '/>
          <code code='QUQI_TE000003UV01'/>
         <effectiveTime value=' '/>
          <languageCode code=' '/>
2110
         <authorOrPerformer typeCode=' '></authorOrPerformer>
         <queryContinuation>
           <queryId root=' ' extension=' '/>
           <statusCode code='aborted'/>
           <startResultNumber value=' '/>
2115
            <continuationQuantity value='0'/>
          </queryContinuation>
        </controlActProcess>
```

3.2.7.4.1 <controlActProcess moodCode="RQO">

The controlActProcess element is where information about the business act being performed is recorded. The moodCode is set to "RQO" by the sender to indicate a request to perform an action, in this case, a continuation of a query.

3.2.7.4.2 <code code='QUQI TE000003UV01'/>

The trigger event which caused the act to be transmitted is recorded in the code element as shown above.

2125 **3.2.7.5 Cancellation Request**

3.2.7.5.1 <queryContinuation>

The queryContinuation element shall be sent in messages that are used to obtain more query results or cancel a current query.

3.2.7.5.2 <queryld root=' ' extension=' '/>

2130 The identifier of the query to continue or cancel shall be reported in the <queryId> element.

3.2.7.5.3 <statusCode code='aborted'/>

The statusCode element shall be sent as shown above, and indicates that this is a continuation of the query.

3.2.7.5.4 <startResultNumber value=' '/>

The startResultNumber element shall not be sent in a cancellation request.

3.2.7.5.5 <continuationQuantity value=' 0'/>

The continuationQuantity element shall be sent and shall have a value 0 to indicate a cancellation.

3.2.7.6 Expected Actions -- Clinical Data Consumer

When finished with all query results, the clinical data consumer shall send a General Query Query Cancel message to cancel the query. The name of the query response message shall be QUQI_IN000003UV01_Message in the WSDL, and this is declared as shown above for the Query Continue message. Other WSDL declarations required for this transaction are defined under the Domain Content section.

2145 **3.2.8 Get Care Record Profile Response**

A Clinical Data Source Actor shall respond to a query request by returning matching clinical statements within <pertinentInformation3> elements. All information returned shall specify the author or authors of the returned information in a subordinate <author> element, and may indicate the informants in <informant> elements.

2150 3.2.8.1 Common Observations and Vital Signs

The following rules applied to a Clinical Data Source supporting the Vital Signs option. When careProvisionCode is set to COBSCAT from the HL7 ActCode vocabulary domain, a Clinical Data Source supporting shall respond by returning all matching observations that correspond to the LOINC code values from the table in Vital Signs Observation. It shall also respond to any of the individual LOINC codes found in that table to return specific kinds of vital signs measurements. The observations returned shall conform the PCC Vital Signs Observation entry template.

A Clinical Data Source Actor may respond to requests using other LOINC codes to return other common observations. These observations shall conform to the <u>Simple Obervations</u> entry template. For example, a Clinical Data Source Actor may respond to a query request where the LOINC code matches any individual LOINC code found in the table in the <u>Pregnancy Observations</u> with clinical statements conforming to that entry template.

3.2.8.2 Problems and Allergies

The following rules applied to a Clinical Data Source supporting the Problems and Allergies option. The clinical statements that are returned for codes specified in the table above in the section on careProvisionCode shall conform to the template identifiers shown therein.

A Clinical Data Source Actor may respond to query requests using other codes to return information about specific problem, allergy or risk observations. These observations shall conform to the Problem Entry or Allergy and Intolerance Entry

2170 **3.2.8.3 Medications**

2155

The following rules applied to a Clinical Data Source supporting the Medications option. Clinical statements representing medications that are returned by this transaction shall conform to the <u>Medications</u> template.

3.2.8.4 Immunizations

The following rules applied to a Clinical Data Source supporting the Immunizations option. Clinical statements representing medications that are returned by this transaction shall conform to the Immunizations template.

3.2.8.5 Professional Services

A Clinical Data Source Actor shall respond to a query request for Professional Services by returning clinical statements matching the query parameter returned within <pertinentInformation3> data elements. The clinical statements containing Professional Services shall conform to the templates shown above.

3.2.9 WSDL Declarations

The following WSDL naming conventions SHALL apply for this transaction:

41	83

WSDL Item	Value
wsdl:definitions/@name	ClinicalDataSource
Get Care Record Profile Query	QUPC_IN043100UV_Message
Get Care Record Profile Response	QUPC_IN043200UV_Message
General Query Activate Continue / Cancel	QUQI_IN000003UV01_Messsage
portType	ClinicalDataSource_PortType
Query Operation	ClinicalDataSource_QUPC_IN043100UV
Continue Operation	ClinicalDataSource_QUQI_IN000003UV01_Continue
Cancel Operation	ClinicalDataSource_QUQI_IN000003UV01_Cancel
SOAP 1.1 binding	ClinicalDataSource_Binding_Soap11
SOAP 1.1 port	ClinicalDataSource_Port_Soap11
SOAP 1.2 binding	ClinicalDataSource_Binding_Soap12
SOAP 1.2 port	ClinicalDataSource_Port_Soap12

The following WSDL snippets specify the Port Type and Binding definitions, according to the requirements specified in ITI TF-2: Appendix V. A full WSDL example for the Clinical Data Source Actor can be found at

2190 ftp://ftp.ihe.net/TF_Implementation_Material/PCC/ClinicalDataSource.wsdl.

For a general description of the WSDLs for PCC see the Appendix of the same name in this volume.

3.2.9.1 Port Type

```
2195
        <portType name="ClinicalDataSource_PortType">
         <operation name="ClinicalDataSource_QUPC_IN043100UV">
           <input message="tns:QUPC_IN043100UV_Message"</pre>
             wsaw:Action="urn:hl7-org:v3:QUPC_IN043100UV"/>
           <output message="tns:QUPC_IN043200UV_Message"</pre>
2200
             wsaw:Action="urn:hl7-org:v3:QUPC_IN043200UV "/>
         </operation>
         <operation name="ClinicalDataSource_QUQI_IN000003UV01_Continue">
           <input message="tns:QUQI_IN000003UV01_Message"</pre>
             wsaw:Action="urn:hl7-org:v3:QUQI_IN000003UV01"/>
2205
           <output message="tns:QUPC_IN043200UV_Message"</pre>
             wsaw:Action="urn:hl7-org:v3:QUPC_IN043200UV "/>
         </operation>
         <operation name="ClinicalDataSource_QUQI_IN000003UV01_Cancel">
           <input message="tns:QUQI_IN000003UV01_Message"</pre>
2210
             wsaw:Action="urn:hl7-org:v3:QUQI_IN000003UV01"/>
           <output message="tns:QUPC_IN043200UV_Message"</pre>
             wsaw:Action="urn:hl7-org:v3:QUPC_IN043200UV "/>
         </operation>
        </portType>
```

2215 **3.2.9.2 Bindings**

```
<binding name="ClinicalDataSource_Binding_Soap12"</pre>
           type="ClinicalDataSource_PortType">
         <wsoap12:binding style="document"</pre>
2220
           transport="http://schemas.xmlsoap.org/soap/http"/>
         <operation name="ClinicalDataSource_QUPC_IN043100UV">
           <wsoap12:operation soapAction="urn:hl7-org:v3:QUPC_IN043100UV"/>
           <input>
             <wsoap12:body use="literal"/>
2225
           </input>
           <output>
             <wsoap12:body use="literal"/>
           </output>
         </operation>
2230
        </binding>
        <binding name="ClinicalDataSource Binding Soap11"</pre>
           type="ClinicalDataSource_PortType">
         <wsoap11:binding style="document"</pre>
           transport="http://schemas.xmlsoap.org/soap/http"/>
2235
         <operation name="ClinicalDataSource_QUPC_IN043100UV">
           <wsoap11:operation soapAction="urn:h17-org:v3:QUPC IN043100UV"/>
           <input>
             <wsoap11:body use="literal"/>
           </input>
2240
           <output>
             <wsoap11:body use="literal"/>
           </output>
         </operation>
        </binding>
2245
```

3.3 PCC-3

The functionality of this transaction was incorporated into PCC-2 as a result of a Change Proposal. This transaction is now reserved.

2250 **3.4 PCC-4**

The functionality of this transaction was incorporated into PCC-2 as a result of a Change Proposal. This transaction is now reserved.

3.5 PCC-5

The functionality of this transaction was incorporated into PCC-2 as a result of a Change Proposal. This transaction is now reserved.

3.6 PCC-6

The functionality of this transaction was incorporated into PCC-2 as a result of a Change Proposal. This transaction is now reserved.

3.7 PCC-7

The functionality of this transaction was incorporated into PCC-2 as a result of a Change Proposal. This transaction is now reserved.

4 Namespaces and Vocabularies

2265

This section lists the namespaces and identifiers defined or referenced by the IHE PCC Technical Framework, and the vocabularies defined or referenced herein. The following vocabularies are referenced in this document. An extensive list of registered vocabularies can be found at http://hl7.amg-hq.net/oid/frames.cfm.

codeSystem	codeSystemName	Description
1.3.6.1.4.1.19376.1.5.3.1	IHE PCC Template Identifiers	This is the root OID for all IHE PCC Templates. A list of PCC templates can be found below in CDA Release 2.0 Content Modules.
1.3.6.1.4.1.19376.1.5.3.2	IHEActCode	See IHEActCode Vocabulary below
1.3.6.1.4.1.19376.1.5.3.3	IHE PCC RoleCode	See <u>IHERoleCode Vocabulary</u> below
1.3.6.1.4.1.19376.1.5.3.4		Namespace OID used for IHE Extensions to CDA Release 2.0
2.16.840.1.113883.10.20.1	CCD Root OID	Root OID used for by ASTM/HL7 Continuity of Care Document
2.16.840.1.113883.5.112	RouteOfAdministration	See the HL7 RouteOfAdministration Vocabulary
2.16.840.1.113883.5.1063	Severity Observation	See the HL7 Severity Observation Vocabulary
2.16.840.1.113883.6.1	LOINC	Logical Observation Identifier Names and Codes
2.16.840.1.113883.6.96	SNOMED-CT	SNOMED Controlled Terminology
2.16.840.1.113883.6.103	ICD-9CM (diagnosis codes)	International Classification of Diseases, Clinical Modifiers, Version 9
2.16.840.1.113883.6.104	ICD-9CM (procedure codes)	International Classification of Diseases, Clinical Modifiers, Version 9
2.16.840.1.113883.6.26	MEDCIN	A classification system from MEDICOMPSystems.
2.16.840.1.113883.6.88	RxNorm	RxNorm
2.16.840.1.113883.6.63	FDDC	First DataBank Drug Codes
2.16.840.1.113883.6.12	C4	Current Procedure Terminology 4 (CPT-4) codes.
2.16.840.1.113883.6.257	Minimum Data Set for Long Term Care	The root OID for Minimum Data Set Answer Lists

4.1 IHE Format Codes

The table below lists the format codes, template identifiers and media types used by the IHE Profiles specified in the PCC Technical Framework, and also lists, for reference purposes the same values for other selected IHE Profiles from other committees.

Profile	Format Code	Media Type	Template ID
	200	6 Profiles	
Medical Summaries (XDS-MS)	urn:ihe:pcc:xds- ms:2007	text/xml	1.3.6.1.4.1.19376.1.5.3.1.1.3 (Referral) 1.3.6.1.4.1.19376.1.5.3.1.1.4 (Discharge Summary)
	200	7 Profiles	
Exchange of Personal Health Records (XPHR)	urn:ihe:pcc:xphr:2007	text/xml	1.3.6.1.4.1.19376.1.5.3.1.1.5 (Extract) 1.3.6.1.4.1.19376.1.5.3.1.1.6 (Update)
Emergency Department Referral (EDR)	urn:ihe:pcc:edr:2007	text/xml	1.3.6.1.4.1.19376.1.5.3.1.1.10
	200	8 Profiles	
Antepartum Summary (APS)	urn:ihe:pcc:aps:2007	text/xml	1.3.6.1.4.1.19376.1.5.3.1.1.11.2
Emergency Department Encounter Summary (EDES)	urn:ihe:pcc:edes:2007	text/xml	1.3.6.1.4.1.19376.1.5.3.1.1.13.1.1 (Triage Note) 1.3.6.1.4.1.19376.1.5.3.1.1.13.1.2 (Nursing Note) 1.3.6.1.4.1.19376.1.5.3.1.1.13.1.3 (Composite Triage and Nursing Note) 1.3.6.1.4.1.19376.1.5.3.1.1.13.1.4 (Physician Note)
	200	9 Profiles	
Antepartum Record (APR)	urn:ihe:pcc:apr:2008	text/xml	1.3.6.1.4.1.19376.1.5.3.1.1.16.1.1 (Antepartum History and Physical) 1.3.6.1.4.1.19376.1.5.3.1.1.16.1.2 (Antepartum Laboratory) 1.3.6.1.4.1.19376.1.5.3.1.1.16.1.3 (Antepartum Education)
Immunization Registry Content (IRC)	urn:ihe:pcc:irc:2008	text/xml	
Cancer Registry Content (CRC)	urn:ihe:pcc:crc:2008	text/xml	
Care Management (CM)	urn:ihe:pcc:cm:2008	text/xml	
	ITI	Profiles	

Scanned Documents	urn:ihe:iti:xds- sd:text:2008 urn:ihe:iti:xds- sd:pdf:2008	text/xml
Basic Patient Privacy Consents	urn:ihe:iti:bppc:2007	text/xml
Basic Patient Privacy Consents with Scanned Document	urn:ihe:iti:bppc- sd:2007	text/xml
LAB Profiles		
CDA Laboratory Report	urn:ihe:lab:???:2007	text/xml

4.2 IHEActCode Vocabulary

CCD ASTM/HL7 Continuity of Care Document

CCR ASTM CCR Implementation Guide

The IHEActCode vocabulary is a small vocabulary of clinical acts that are not presently supported by the HL7 ActCode vocabulary. The root namespace (OID) for this vocabulary is 1.3.5.1.4.1.19376.1.5.3.2. These vocabulary terms are based on the vocabulary and concepts used in the CCR and CCD standards listed above.

Code	Description
COMMENT	This is the act of commenting on another act.
PINSTRUCT	This is the act of providing instructions to a patient regarding the use of medication.
FINSTRUCT	This is the act of providing instructions to the supplier regarding the fulfillment of the medication order.
IMMUNIZ	The act of immunization of a patient using a particular substance or class of substances identified using a specified vocabulary. Use of this vocabulary term requires the use of either the SUBSTANCE or SUBSTCLASS qualifier described below, along with an identified substance or class of substances.
DRUG	The act of treating a patient with a particular substance or class of substances identified using a specified vocabulary. Use of this vocabulary term requires the use of either the SUBSTANCE or SUBSTCLASS qualifier described below, along with an identified substance or class of substances.
INTOL	An observation that a patient is somehow intolerant of (e.g., allergic to) a particular substance or class of substances using a specified vocabulary. Use of this vocabulary

	term requires the use of either the SUBSTANCE or SUBSTCLASS qualifier described below, along with an identified substance or class of substances.
SUBSTANCE	A qualifier that identifies the substance used to treat a patient in an immunization or drug treatment act. The substance is expected to be identified using a vocabulary such as RxNORM, SNOMED CT or other similar vocabulary and should be specific enough to identify the ingredients of the substance used.
SUBSTCLASS	A qualifier that identifies the class of substance used to treat a patient in an immunization or drug treatment act. The class of substances is expected to be identified using a vocabulary such as NDF-RT, SNOMED CT or other similar vocabulary, and should be broad enough to classify substances by mechanism of action (e.g., Beta Blocker), intended effect (Diuretic, antibiotic) or
For Public Comment	What else needs to appear above for SUBSTCLASS?

4.3 IHERoleCode Vocabulary

2280

The IHERoleCode vocabulary is a small vocabulary of role codes that are not presently supported by the HL7 Role Code vocabulary. The root namespace (OID) for this vocabulary is 1.3.5.1.4.1.19376.1.5.3.3.

Code	Description	
EMPLOYER	The employer of a person.	
SCHOOL	The school in which a person is enrolled.	
AFFILIATED	An organization with which a person is affiliated (e.g., a volunteer organization).	
PHARMACY	The pharmacy a person uses.	

5 CDA Release 2.0 Content Modules

This section contains content modules based upon the HL7 CDA Release 2.0 Standard, and related standards and/or implementation guides.

2285 5.1 CDA and HL7 Version 3 Entry Content Modules

5.1.1 Authors and Informants

Each clinical statement that can be made in a CDA Document or HL7 Version 3 message shall be attributable to one or more authors. These are found in <author> elements, either directly within the clinical statement, or in one of its ancestors in the XML document or message. Each clinical statement may also contain information from zero or more informants. These are found in <informant> elements, again, either directly within the clinical statement, or in one of its ancestors in the XML document or message.

5.1.1.1 <author>

2290

2300

2305

Authors shall be described in an <author> element that is either directly on the clinical statement, or which can be reached by one of its ancestors.

5.1.1.2 <time value=' '/>

The time of authorship shall be recorded in the <time> element.

5.1.1.3 <assignedAuthor> -OR- <assignedEntity1> <id root=' ' extension=' '> <addr></addr> <telecom value=' ' use=' '>

In a CDA document details about the author are provided in the <assignedAuthor> element. In Version 3 messages, they are provided in the <assignedEntity1> element. The semantics are identical even though the element names differ. The identifier of the author, and their address and telephone number shall be present inside the <id>, <addr> and <telecom> elements.

5.1.1.4 <assignedPerson><name></assignedPerson> </representedOrganization><name></representedOrganization>

The author's and/or the organization's name shall be present when the <author> element is present.

2310 **5.1.2** Linking Narrative and Coded Entries

This section defines a linking mechanism that allows entries or portions thereof to be connected to the text of the clinical document.

5.1.2.1 Standards

RIM HL7 Version 3 Reference Information Model

CDAR2 HL7 Clinical Document Architecture Release 2.0

5.1.2.2 Constraints for CDA

Elements within the narrative <text> will use the ID attribute to provide a destination for links. Elements within an <entry> will be linked to the text via a URI reference using this attribute as the fragment identifier. This links the coded entry to the specific narrative text it is related to within the CDA instance, and can be traversed in either direction. This serves three purposes:

- 1. It supports diagnostics during software development and testing.
- 2320 2. It provides a mechanism to enrich the markup that can be supported in the viewing application.
 - 3. It eliminates the need to duplicate content in two places, which prevents a common source of error, and eliminates steps needed to validate that content that should be identical in fact is.
- Each narrative content element within CDA may have an ID attribute. This attribute is of type xs:ID. This means that each ID in the document must be unique within that document. Within an XML document, an attribute of type xs:ID must start with a letter, and may be followed one or more letters, digits, hyphens or underscores. Three different examples showing the use of the ID attribute, and references to it appear below:

Table 5.1-1: Example Uses of ID

Use of ID	References to ID
Table Cell 1 1 Table Cell 2	<code> <originaltext><reference value="#foo"></reference></originaltext> </code> <code> <originaltext><reference value="#bar"></reference></originaltext> </code>
<item id="baz">List item 1</item> <!--</td--><td><pre><code> <originaltext><reference value="#baz"></reference></originaltext> </code></pre></td>	<pre><code> <originaltext><reference value="#baz"></reference></originaltext> </code></pre>
<pre><paragraph id="p-1">A paragraph <content id="c-1">with content</content> </paragraph></pre>	<pre><code> <originaltext><reference value="#p-1"></reference></originaltext> </code> <code> <originaltext><reference value="#c-1"></reference></originaltext> </code></pre>

This allows the text to be located with a special type of URI reference, which simply contains a fragment identifier. This URI is local to the document and so just begins with a hash mark (#), and is followed by the value of the ID being referenced. Given one of these URIs stored in a variable named the URI, the necessary text value can be found via the following XPath expression:

```
string(//*[@ID=substring-after('#',$theURI)])
```

The table below shows the result of this expression using the examples above:

\$theURI	Returned Value	
"#bar"	"Table Cell 1"	
"#foo"	"Table Cell 1Table Cell 2" (note the spacing issue between 1 and T)	
"#p-1"	"A paragraph with content"	
"#c-1"	"with content"	

If your XSLT processor is schema aware, even more efficient mechanisms exist to locate the element than the above expression. Having identified the critical text in the narrative, any elements using the HL7 CD datatype (e.g., <code>) can then contain a <reference> to the <originalText> found in the narrative. That is why, although CDA allows <value> to be of any type in <entry> elements, this profile restricts them to always be of xsi:type='CD'. Now, given an item with an ID stored in a variable named theID all <reference> elements referring to it can be found via the following XPath expression:

2350 //cda:reference[@URI=concat('#',\$theID)]

5.1.2.3 Constraints for HL7 Version 3 Messages

Unlike CDA entries, structured statements in HL7 Version 3 Messages do not have a related narrative text section. Therefore full text representations should be included in the <text> element care statement acts.

2355 **5.1.3 Severity 1.3.6.1.4.1.19376.1.5.3.1.4.1**

Any condition or allergy may be the subject of a severity observation. This structure is included in the target act using the <entryRelationship> element defined in the CDA Schema. The example below shows the recording the condition or allergy severity, and is used as the context for the following sections.

2360

2335

2340

5.1.3.1 Standards

PatCareStruct HL7 Care Provision Domain (DSTU)

CCD ASTM/HL7 Continuity of Care Document

5.1.3.2 Specification

```
<observation classCode='COND' moodCode='EVN'>
2365
            <entryRelationship typeCode='SUBJ' inversionInd='true'>
              <observation classCode='OBS' moodCode='EVN'>
                <templateId root='2.16.840.1.113883.10.20.1.55'/>
2370
                <templateId root='1.3.6.1.4.1.19376.1.5.3.1.4.1'/>
                <code code='SEV' displayName='Severity'</pre>
                  codeSystem='2.16.840.1.113883.5.4' codeSystemName='ActCode' />
                <text><reference value='#severity-2'/></text>
                <statusCode code='completed'/>
2375
                <value xsi:type='CD' code='H|M|L'</pre>
                  codeSystem='2.16.840.1.113883.5.1063'
                  codeSystemName='ObservationValue' />
              </observation>
            </entryRelationship>
2380
          </observation>
```

This specification models a severity observation as a separate observation from the condition.

While this model is different from work presently underway by various organizations (i.e., SNOMED, HL7, TermInfo), it is not wholly incompatible with that work. In that work, qualifiers may be used to identify severity in the coded condition observation, and a separate severity observation is no longer necessary. The use of qualifiers is not precluded by this specification. However, to support semantic interoperability between EMR systems using different vocabularies, this specification does require that severity information also be provided in a separate observation. This ensures that all EMR systems have equal access to the information, regardless of the vocabularies they support.

5.1.3.2.1 <entryRelationship typeCode='SUBJ' inversionInd='true'>

The related statement is made about the severity of the condition (or allergy). For CDA, this observation is recorded inside an <entryRelationship> element occurring in the condition, allergy or medication entry. The containing <entry> is the subject (typeCode='SUBJ') of this new observation, which is the inverse of the normal containment structure, thus inversionInd='true'. For HL7 Version 3 Messages this relationship is represented with a <sourceOf> element, however the semantics, typeCode, and inversionInd is unchanged.

2400 5.1.3.2.2 <observation moodCode='EVN' classCode='OBS'>

The related statement is another event (moodCode='EVN') observing (<observation classCode='OBS'>) the severity of the (surrounding) related entry (e.g., a condition or allergy).

The <templateId> elements identifies this <observation> as a severity observation, allowing for validation of the content. As a side effect, readers of the CDA can quickly locate and identify severity observations. The templateId elements shown above must be present.

5.1.3.2.4 <code code='SEV' codeSystem='2.16.840.1.113883.5.4' displayName='Severity' codeSystemName='ActCode' />

This observation is of severity, as indicated by the <code> element listed above. This element is required. The code and codeSystem attributes shall be recorded exactly as shown above.

5.1.3.2.5 <text><reference value='#severity-2'/></text>

The <observation> element shall contain a <text> element. For CDA, the <text> elements shall contain a <reference> element pointing to the narrative where the severity is recorded, rather than duplicate text to avoid ambiguity. For HL7 Version 3 Messages, the <text> element should contain the full parrative text.

5.1.3.2.6 <statusCode code='completed'/>

The code attribute of <statusCode> for all severity observations shall be completed. While the <statusCode> element is required in all acts to record the status of the act, the only sensible value of this element in this context is completed.

5.1.3.2.7 <value xsi:type='CD' code='H|M|L' codeSystem='2.16.840.1.113883.5.1063' codeSystemName='SeverityObservation'>

The <value> element contains the level of severity. It is always represented using the CD datatype (xsi:type='CD'), even though the value may be a coded or uncoded string. If coded, it should use the HL7 SeverityObservation vocabulary (codeSystem='2.16.840.1.113883.5.1063') containing three values (H, M, and L), representing high, moderate and low severity depending upon whether the severity is life threatening, presents noticeable adverse consequences, or is unlikely substantially affect the situation of the subject.

2430 5.1.4 Problem Status Observation 1.3.6.1.4.1.19376.1.5.3.1.4.1.1

Any problem or allergy observation may reference a problem status observation. This structure is included in the target observation using the <entryRelationship> element defined in the CDA Schema. The clinical status observation records information about the current status of the

2415

problem or allergy, for example, whether it is active, in remission, resolved, et cetera. The example below shows the recording of clinical status of a condition or allergy, and is used as the context for the following sections.

5.1.4.1 Standards

CCD ASTM/HL7 Continuity of Care Document

5.1.4.2 Specification

```
2440
        <entry>
           <observation classCode='OBS' moodCode='EVN'>
             <entryRelationship typeCode='REFR' inversionInd='false'>
2445
               <observation classCode='OBS' moodCode='EVN'>
                 <templateId root='2.16.840.1.113883.10.20.1.57'/>
                 <templateId root='2.16.840.1.113883.10.20.1.50'/>
                 <templateId root='1.3.6.1.4.1.19376.1.5.3.1.4.1.1'/>
                 <code code='33999-4' displayName='Status'</pre>
2450
                   codeSystem='2.16.840.1.113883.6.1' codeSystemName='LOINC' />
                 <text><reference value='#cstatus-2'/></text>
                 <statusCode code='completed'/>
                 <value xsi:type='CE' code=' ' codeSystem='2.16.840.1.113883.6.96'</pre>
        codeSystemName='SNOMED CT'/>
2455
               </observation>
             </entryRelationship>
           </observation>
```

This CCD models a problem status observation as a separate observation from the problem, allergy or medication observation. While this model is different from work presently underway by various organizations (i.e., SNOMED, HL7, TermInfo), it is not wholly incompatible with that work. In that work, qualifiers may be used to identify problem status in the coded condition observation, and a separate clinical status observation is no longer necessary. The use of qualifiers in the problem observation is not precluded by this specification or by CCD. However, to support semantic interoperability between EMR systems using different vocabularies, this specification does require that problem status information also be provided in a separate observation. This ensures that all EMR systems have equal access to the information, regardless of the vocabularies they support.

2470 5.1.4.3 <entryRelationship typeCode='REFR' inversionInd='false'>

The related statement is made about the clinical status of the problem or allergy. For CDA, this observation is recorded inside an <entryRelationship> element occurring in the problem or allergy. For HL7 Version 3 Messages, the <entryRelationship> tag name is <sourceOf>, though the typeCode and inversionInd attributes and other semantics remain the same. The containing observation refers to (typeCode='REFR') this new observation.

5.1.4.4 <observation moodCode='EVN' classCode='OBS'>

The related statement is another event (moodCode='EVN') observing (<observation classCode='OBS'>) the clinical status of the (surrounding) related observation (e.g., a problem or allergy).

2480 5.1.4.5 <templateld root='2.16.840.1.113883.10.20.1.57'/> <templateld root='2.16.840.1.113883.10.20.1.50'/> <templateld root='1.3.6.1.4.1.19376.1.5.3.1.4.1.1'/>

These <templateId> elements identify this <observation> as a problem status observation, allowing for validation of the content.

2485 **5.1.4.6 <code code='33999-4' codeSystem='2.16.840.1.113883.6.1'** displayName='Status' codeSystemName='LOINC'/>

This observation is of clinical status, as indicated by the <code> element. This element must be present. The code and codeSystem shall be recorded exactly as shown above.

5.1.4.7 <text><reference value='#cstatus-2'/></text>

The <observation> element shall contain a <text> element that points to the narrative text describing the clinical status. For CDA, the <text> elements shall contain a <reference> element pointing to the narrative section (see <u>Linking Narrative and Coded Entries</u>), rather than duplicate text to avoid ambiguity. For HL7 Version 3 Messages, the <text> element SHALL contain the full narrative text.

2495 5.1.4.8 <statusCode code='completed'/>

The code attribute of <statusCode> for all clinical status observations shall be completed. While the <statusCode> element is required in all acts to record the status of the act, the only sensible value of this element in this context is completed.

5.1.4.9 <value xsi:type='CE' code=' ' displayName=' ' codeSystem='2.16.840.1.113883.6.96' codeSystemName='SNOMED CT'>

The <value> element contains the clinical status. It is always represented using the CE datatype (xsi:type='CE'). It shall contain a code from the following set of values from SNOMED CT.

Code	Description
55561003	Active
73425007	Inactive
90734009	Chronic
7087005	Intermittent
255227004	Recurrent

Code	Description
415684004	Rule out
410516002	Ruled out
413322009	Resolved

5.1.5 Health Status 1.3.6.1.4.1.19376.1.5.3.1.4.1.2

A problem observation may reference a health status observation. This structure is included in the target observation using the <entryRelationship> element defined in the CDA Schema. The health status observation records information about the current health status of the patient. The example below shows the recording the health status, and is used as the context for the following sections.

5.1.5.1 Specification

```
2510
        <entry>
         <observation classCode='OBS' moodCode='EVN'>
           <entryRelationship typeCode='REFR' inversionInd='false'>
2515
             <observation classCode='OBS' moodCode='EVN'>
               <templateId root='2.16.840.1.113883.10.20.1.57'/>
               <templateId root='2.16.840.1.113883.10.20.1.51'/>
               <templateId root='1.3.6.1.4.1.19376.1.5.3.1.4.1.2'/>
               <code code='11323-3' displayName='Health Status'</pre>
2520
                 codeSystem='2.16.840.1.113883.6.1' codeSystemName='LOINC' />
               <text><reference value='#hstatus-2'/></text>
               <statusCode code='completed'/>
               <value xsi:type='CE' code=' ' codeSystem='2.16.840.1.113883.6.96'</pre>
2525
        codeSystemName='SNOMED CT'/>
             </observation>
           </entryRelationship>
         </observation>
2530
        </entry>
```

This specification models a health status observation as a separate observation about the patient.

5.1.5.2 <entryRelationship typeCode='REFR'>

The related statement is made about the health status of the patient. For CDA, this observation is recorded inside an <entryRelationship> element occurring in the observation. The contained observation is referenced (typeCode='REFR') by the observation entry. For HL7 Version 3 Messages, the entryRelationship tagName is sourceOf, though the typeCode and inversionInd attributes and other semantics remain the same.

5.1.5.3 <observation moodCode='EVN' classCode='OBS'>

The related statement is another event (moodCode='EVN') observing (<observation classCode='OBS'>) the health status of the patient.

5.1.5.4 <templateld root='2.16.840.1.113883.10.20.1.57'/> <templateld root='2.16.840.1.113883.10.20.1.51'/> <templateld root='1.3.6.1.4.1.19376.1.5.3.1.4.1.2'/>

2545 The <templateId> element identifies this <observation> as a health status observation, allowing for validation of the content.

5.1.5.5 <code code='11323-3' displayName='Health Status' codeSystem='2.16.840.1.113883.6.1' codeSystemName='LOINC'/>

2550

This observation is of health status, as indicated by the <code> element. This element must be present. The code and codeSystem attributes shall be recorded exactly as shown above.

5.1.5.6 <text><reference value='#hstatus-2'/></text>

The <observation> element shall contain a <text> element that contains the narrative text describing the clinical status. For CDA, the <text> elements shall contain a <reference> element pointing to the narrative section (see <u>Linking Narrative and Coded Entries</u>, rather than duplicate text to avoid ambiguity. For HL7 Version 3 Messages, the <text> element shall contain the full narrative text.

5.1.5.7 <statusCode code='completed'/>

The code attribute of <statusCode> for all health status observations shall be completed. While the <statusCode> element is required in all acts to record the status of the act, the only sensible value of this element in this context is completed.

5.1.5.8 <value xsi:type='CE' code=' ' displayName=' ' codeSystem='2.16.840.1.113883.6.96' codeSystemName='SNOMED CT'>

The <value> element contains the clinical status. It is always represented using the CE datatype (xsi:type='CE').

Code	Description
81323004	Alive and well
313386006	In remission
162467007	Symptom free
161901003	Chronically ill

Code	Description
271593001	Severely ill
21134002	Disabled
161045001	Severely disabled
419099009	Deceased

5.1.6 Comments 1.3.6.1.4.1.19376.1.5.3.1.4.2

This entry allows for a comment to be supplied with each entry. For CDA this structure is included in the target act using the <entryRelationship> element defined in the CDA Schema. The example below shows recording a comment for an <entry>, and is used as context for the following sections. For HL7 Version 3 Messages, this relationship is represented with the element <sourceOf>, although the remainder of the typecodes and semantics are unchanged. Any condition or allergy may be the subject of a comment.

5.1.6.1 Standards

2570

CareStruct <u>HL7 Care Provision Care Structures (DSTU)</u>

ASTM/HL7 Continuity of Care Document

5.1.6.2 Specification

2575

```
<entry>
         <observation classCode='OBS' moodCode='EVN'>
2580
           <entryRelationship typeCode='SUBJ' inversionInd='true'>
              <act classCode='ACT' moodCode='EVN'>
                <templateId root='2.16.840.1.113883.10.20.1.40'/>
                <templateId root='1.3.6.1.4.1.19376.1.5.3.1.4.2'/>
                <code code='48767-8' displayName='Annotation Comment'</pre>
2585
                  codeSystem='2.16.840.1.113883.6.1'
                  codeSystemName='LOINC' />
                <text><reference value='#comment-2'/></text>
                <statusCode code='completed' />
                <author>
2590
                  <time value=''/>
                  <assignedAuthor>
                    <id root='' extension=''>
                    <addr></addr>
                    <telecom value='' use=''>
2595
                    <assignedPerson><name></name></assignedPerson>
                    <representedOrganization><name></representedOrganization>
                  </assignedAuthor>
                </author>
              </act>
2600
           </entryRelationship>
          </observation>
        </entry>
```

5.1.6.3 <entryRelationship typeCode='SUBJ' inversionInd='true'>

Again, a related statement is made about the condition, allergy or medication. In CDA this observation is recorded inside an <entryRelationship> element occurring at the end of the condition or allergy entry. The containing <observation> is the subject (typeCode='SUBJ') of this new observation, which is the inverse of the normal containment structure, thus inversionInd='true'. For HL7 Version 3 Messages, the relationship element is <sourceOf>, however the typeCode and inversionInd remain the same.

5.1.6.4 <act classCode='ACT' moodCode='EVN'>

The related statement is an event (moodCode='EVN') describing the act (classCode='ACT') of making an arbitrary comment or providing instruction on the related entry.

5.1.6.5 <templateld root='2.16.840.1.113883.10.20.1.40'/> <templateld root='1.3.6.1.4.1.19376.1.5.3.1.4.2'/>

These <templateId> elements identify this <act> as a comment, allowing for validation of the content.

5.1.6.6 <code code='48767-8' displayName='Annotation Comment' codeSystem='1.3.6.1.4.1.19376.1.5.3.2' codeSystemName='LOINC'/>

The <code> element indicates that this is a comment and shall be recorded as shown above. The codeSystem and code attributes shall use the values specified above.

5.1.6.7 <text><reference value='#comment-2'/></text>

The <text> element provides a way to represent the <reference> to the text of the comment in the narrative portion of the document. For CDA, this SHALL be represented as a <reference> element that points to the narrative text section of the CDA. The comment itself is not the act being coded, so it appears in the <text> of the <observation>, not as part of the <code>. For HL7 Version 3 Messages, the <text> element SHALL contain the full narrative text.

5.1.6.8 <statusCode code='completed' />

The code attribute of <statusCode> for all comments must be completed.

2630 **5.1.6.9 <author>**

The comment may have an author.

5.1.6.10 <time value=' '/>

The time of the comment creation shall be recorded in the <time> element when the <author> element is present.

2635 **5.1.6.11 <assignedAuthor>**

```
<id root=' ' extension=' '>
<addr></addr>
<telecom value=' ' use=' '>
```

The identifier of the author, and their address and telephone number must be present inside the 2640 <id>, <addr> and <telecom> elements when the <author> element is present.

5.1.6.12 <assignedPerson><name></name></assignedPerson> <representedOrganization><name></representedOrganization>

The author's and/or the organization's name must be present when the <author> element is present.

2645 5.1.7 Patient Medication Instructions 1.3.6.1.4.1.19376.1.5.3.1.4.3

Any medication may be the subject of further instructions to the patient, for example to indicate that it should be taken with food, et cetera.

This structure is included in the target substance administration or supply act using the <entryRelationship> element defined in the CDA Schema. The example below shows the

recording of patient medication instruction for an <entry>, and is used as context for the following section.

5.1.7.1 Standards

Pharmacy HL7 Pharmacy Domain (Normative)

5.1.7.2 Specification

```
2655
         <substanceAdministration classCode='SBADM' moodCode='EVN'>
           <entryRelationship typeCode='SUBJ' inversionInd='true'>
             <act classCode='ACT' moodCode='INT'>
2660
               <templateId root='2.16.840.1.113883.10.20.1.49'/>
               <templateId root='1.3.6.1.4.1.19376.1.5.3.1.4.3'/>
               <code code='PINSTRUCT' codeSystem='1.3.6.1.4.1.19376.1.5.3.2'</pre>
                 codeSystemName='IHEActCode' />
               <text><reference value='#comment-2'/></text>
2665
               <statusCode code='completed' />
             </act>
           </entryRelationship>
         </substanceAdministration>
2670
        </entry>
```

5.1.7.3 <entryRelationship typeCode='SUBJ' inversionInd='true'>

Again, a related statement is made about the medication or immunization. This observation is recorded inside an <entryRelationship> element occurring at the end of the substance administration or supply entry. The containing <entry> is the subject (typeCode='SUBJ') of this new observation, which is the inverse of the normal containment structure, thus inversionInd='true'.

5.1.7.4 <act classCode='ACT' moodCode='INT'>

The related statement is the intent (moodCode='INT') on how the related entry is to be performed. .

2680 5.1.7.5 <templateld root='2.16.840.1.113883.10.20.1.49'/> <templateld root='1.3.6.1.4.1.19376.1.5.3.1.4.3'/>

These <templateId> elements identify this <act> as a medication instruction, allowing for validation of the content. As a side effect, readers of the CDA can quickly locate and identify medication instructions.

2685 5.1.7.6 <code code='PINSTRUCT' codeSystem='1.3.6.1.4.1.19376.1.5.3.2' codeSystemName='IHEActCode' />

The <code> element indicates that this is a patient medication instruction. This element shall be recorded exactly as specified above.

Note: These values will be sent to HL7 for harmonization with the HL7 Act Vocabulary.

2690 5.1.7.7 <text><reference value='#comment-2'/></text>

The <text> element indicates the text of the comment. For CDA, this SHALL be represented as a <reference> element that points at the narrative portion of the document. The comment itself is not the act being coded, so it appears in the <text> of the <observation>, not as part of the <code>. For HL7 Version 3 Messages, the full text SHALL be represented here.

2695 5.1.7.8 <statusCode code='completed' />

The code attribute of <statusCode> for all comments must be completed.

5.1.8 Medication Fulfillment Instructions 1.3.6.1.4.1.19376.1.5.3.1.4.3.1

Any medication may be the subject of further instructions to the pharmacist, for example to indicate that it should be labeled in Spanish, et cetera.

This structure is included in the target substance administration or supply act using the <entryRelationship> element defined in the CDA Schema. The figure below is an example of recording an instruction for an <entry>, and is used as context for the following sections.

5.1.8.1 Standards

Pharmacy HL7 Pharmacy Domain (Normative)

5.1.8.2 Specification

```
<entry>
2710
         <supply classCode='SPLY' moodCode='EVN'>
           <entryRelationship typeCode='SUBJ' inversionInd='true'>
             <act classCode='ACT' moodCode='INT'>
               <templateId root='2.16.840.1.113883.10.20.1.43'/>
2715
               <templateId root='1.3.6.1.4.1.19376.1.5.3.1.4.3.1'/>
               <code code='FINSTRUCT' codeSystem='1.3.6.1.4.1.19376.1.5.3.2'</pre>
                 codeSystemName='IHEActCode' />
               <text><reference value='#comment-2'/></text>
               <statusCode code='completed' />
2720
             </act>
           </entryRelationship>
         </supply>
        </entry>
```

2725 5.1.8.3 <entryRelationship typeCode='SUBJ' inversionInd='true'>

Again, a related statement is made about the medication or immunization. In CDA, this observation is recorded inside an <entryRelationship> element occurring at the end of the substance administration or supply entry. The containing <act> is the subject (typeCode='SUBJ') of this new observation, which is the inverse of the normal containment structure, thus inversionInd='true'. For HL7 Version 3 Messages, this relationship is represented with the <sourceOf> element however the semantics, typeCode, and inversionInd remain the same.

5.1.8.4 <act classCode='ACT' moodCode='INT'>

The related statement is the intent (moodCode='INT') on how the related entry is to be performed.

These <templateId> elements identify this <act> as a medication fulfillment instruction, allowing for validation of the content.

5.1.8.6 <code code='FINSTRUCT' codeSystem='1.3.6.1.4.1.19376.1.5.3.2' codeSystemName='IHEActCode' />

The <code> element indicates that this is a medication fulfillment instruction. This element shall be recorded exactly as specified above.

Note: These values will be sent to HL7 for harmonization with the HL7 $\,$ Act Vocabulary.

2730

2745 5.1.8.7 <text><reference value='#comment-2'/></text>

The <text> element contains a free text representation of the instruction. For CDA this SHALL contain a <reference>element to the text of the comment in the narrative portion of the document. The comment itself is not the act being coded, so it appears in the <text> of the <observation>, not as part of the <code>. For HL7 Version 3 Messages, the full text SHALL be represented here.

5.1.8.8 <statusCode code='completed' />

2750

2765

The code attribute of <statusCode> for all comments must be completed.

5.1.9 External References 1.3.6.1.4.1.19376.1.5.3.1.4.4

- CDA Documents may reference information contained in other documents. While CDA Release 2.0 supports references in content via the linkHtml> element, this is insufficient for many EMR systems as the link is assumed to be accessible via a URL, which is often not the case. In order to link an external reference, one needs the document identifier, and access to the clinical system wherein the document resides. For a variety of reasons, it is desirable to refer to the document by its identity, rather than by linking through a URL.
- 1. The identity of a document does not change, but the URLs used to access it may vary depending upon location, implementation, or other factors.
 - 2. Referencing clinical documents by identity does not impose any implementation specific constraints on the mechanism used to resolve these references, allowing the content to be implementation neutral. For example, in the context of an XDS Affinity domain the clinical system used to access documents would be an XDS Registry and one or more XDS Repositories where documents are stored. In other contexts, access might be through a Clinical Data Repository (CDR), or Document Content Management System (DCMS). Each of these may have different mechanisms to resolve a document identifier to the document resource.
- 3. The identity of a document is known before the document is published (e.g., in an XDS Repository, Clinical Data Repository, or Document Content Management System), but its URL is often not known. Using the document identity allows references to existing documents to be created before those documents have been published to a URL. This is important to document creators, as it does not impose workflow restrictions on how links are created during the authoring process.

Fortunately, CDA Release 2.0 also provides a mechanism to refer to external documents in an entry, as shown below.

5.1.9.1 Specification

```
2780
        <entry>
          <act classCode='ACT' moodCode='EVN'>
            <templateId root='1.3.6.1.4.1.19376.1.5.3.1.4.4'/>
            <id root='' extension=''/>
2785
            <code nullFlavor='NA' />
            <text><reference value='#study-1'/></text>
            <!-- For CDA -->
            <reference typeCode='REFR|SPRT'>
              <externalDocument classCode='DOC' moodCode='EVN'>
2790
                <id extension='' root=''/>
                <text><reference value='http://foo..'/></text>
              </externalDocument>
            </reference>
            <!-- For HL7 Version 3 Messages
2795
            <sourceOf typeCode='REFR|SPRT'>
               <act classCode='DOC' moodCode='EVN'>
                  <id extension='' root=''/>
                  <text><reference value='http://foo...'</text>
               </act>
2800
            </sourceOf>
             -->
          </act>
        </entry>
```

5.1.9.2 <act classCode='ACT' moodCode='EVN'>

The external reference is an act that refers to documentation of an <act> (classCode='ACT'), that previously occurred (moodCode='EVN').

5.1.9.3 <templateld root='1.3.6.1.4.1.19376.1.5.3.1.4.4'/>

The <templateId> element identifies this <act> as a reference act, allowing for validation of the content. As a side effect, readers of the CDA can quickly locate and identify reference acts. The templateId must have root='1.3.6.1.4.1.19376.1.5.3.1.4.1.4.4'.

5.1.9.4 <id root=' 'extension=' '/>

The reference is an act of itself, and must be uniquely identified. If there is no explicit identifier for this act in the source EMR system, a GUID may be used for the root attribute, and the extension may be omitted. Although HL7 allows for multiple identifiers, this profile requires that one and only one be used.

5.1.9.5 <code nullFlavor='NA'/>

The reference act has no code associated with it.

2810

5.1.9.6 <text><reference value='#study-1'/></text>

In order to connect this external reference to the narrative text which it refers, the value of the text- element in the text- element is a URI to an element in the CDA narrative of this document.

5.1.9.7 <reference typeCode='SPRT|REFR'> <externalDocument classCode='DOC' moodCode='EVN'>

External references are listed as either supporting documentation (typeCode='SPRT') or simply reference material (typeCode='REFR') for the reader. If this distinction is not supported by the source EMR system, the value of typeCode should be REFR. For CDA, the reference is indicated by a <reference> element containing an <externalDocument> element which documents (classCode='DOC') the event (moodCode='EVN'). For HL7 Version 3 Messages, the reference is represented with the element <sourceOf> and the external document is represented with a <act> element, however semantics, and attributes remain otherwise without change.

5.1.9.8 <id extension=' 'root=' '/>

The identifier of the document is supplied in the <id> element.

5.1.9.9 <text><reference value=' '/></text>

A link to the original document may be provided here. This shall be a URL where the referenced document can be located. For CDA, the link should also be present in the narrative inside the CDA Narrative in a linkHTML> element.

5.1.10 Internal References 1.3.6.1.4.1.19376.1.5.3.1.4.4.1

CDA and HL7 Version 3 Entries may reference (point to) information contained in other entries within the same document or message as shown below.

2840 **5.1.10.1 Specification**

2850 5.1.10.2 <entryRelationship typeCode=' ' inversionInd='true|false'>

For CDA the act being referenced appears inside a related entryRelationship. The type (typeCode) and direction (inversionInd) attributes will be specified in the entry content module

that contains the reference. For HL7 Version 3 Messages, the relationship is indicated with a <sourceOf> element, however typeCodes and semantics remain unchanged.

2855 **5.1.10.3 <act classCode=' ' moodCode=' '>**

The act being referred to can be any CDA Clinical Statement element type (act, procedure, observation, substanceAdministration, supply, et cetera). For compatibility with the Clinical Statement model the internal reference shall always use the <act> class, regardless of the XML element type of the act it refers to.

2860 **5.1.10.4 <templateld root='1.3.6.1.4.1.19376.1.5.3.1.4.4.1'/>**

The <templateId> element identifies this as an internal reference that conforms to all rules specified in this section.

5.1.10.5 <id root=' 'extension=' '/>

This element shall be present. The root and extension attributes shall identify an element defined elsewhere in the same document.

5.1.10.6 <code code=' ' displayName=' ' codeSystem=' ' codeSystemName=' '/>

This element shall be present. It shall be valued when the internal reference is to element that has a <code> element, and shall have the same attributes as the <code> element in the act it references. If the element it references does not have a <code> element, then the nullFlavor attribute should be set to "NA".

5.1.11 Concern Entry 1.3.6.1.4.1.19376.1.5.3.1.4.5.1

This event (moodCode='EVN') represents an act (<act classCode='ACT') of being concerned about a problem, allergy or other issue. The <effectiveTime> element describes the period of concern. The subject of concern is one or more observations about related problems (see 1.3.6.1.4.1.19376.1.5.3.1.4.5.2) or allergies and intolerances (see 1.3.6.1.4.1.19376.1.5.3.1.4.5.3). Additional references can be provided having additional information related to the concern. The concern entry allows related acts to be grouped. This allows representing the history of a problem as a series of observation over time, for example.

5.1.11.1 Standards

2870

2875

CCD ASTM/HL7 Continuity of Care Document

CareStruct HL7 Care Provision Care Structures (DSTU)

ClinStat ClinStat HL7 Clinical Statement (DRAFT)

5.1.11.2 Specification

2880

2920

```
<act classCode='ACT' moodCode='EVN'>
         <templateId root='2.16.840.1.113883.10.20.1.27'/>
2885
          <templateId root='1.3.6.1.4.1.19376.1.5.3.1.4.5.1'/>
         <id root='' extension=''/>
          <code nullFlavor='NA'/>
          <statusCode code='active|suspended|aborted|completed'/>
          <effectiveTime>
2890
           <low value=''/>
           <high value=''/>
         </effectiveTime>
          <!-- one or more entry relationships identifying problems of concern -->
          <entryRelationship typeCode='SUBJ' inversionInd='false'>
2895
         </entryRelationship>
          <!-- For HL7 Version 3 Messages
          <sourceOf typeCode='SUBJ' inversionInd='false'>
2900
         </sourceOf>
         <!-- optional entry relationship providing more information about the concern -->
          <entryRelationship typeCode='REFR'>
2905
         </entryRelationship>
         <!-- For HL7 Version 3 Messages
          <sourceOf typeCode='REFR' inversionInd='false'>
          </sourceOf>
2910
        </act>
```

5.1.11.3 <act classCode='ACT' moodCode='EVN'>

All concerns reflect the act of recording (<act classCode='ACT'>) the event (moodCode='EVN') of being concerned about a problem, allergy or other issue about the patient condition.

5.1.11.4 <templateld root='2.16.840.1.113883.10.20.1.27'/> <templateld root='1.3.6.1.4.1.19376.1.5.3.1.4.5.1'/>

These template identifiers indicate this entry conforms to the concern content module. This content module inherits constraints from the HL7 CCD Template for problem acts, and so also includes that template identifier.

5.1.11.5 <id root=' 'extension=' '/>

This required element identifies the concern.

5.1.11.6 <code nullFlavor='NA'/>

The code is not applicable to a concern act, and so shall be recorded as shown above.

2925 5.1.11.7 <statusCode code='active|suspended|aborted|completed'/>

The statusCode associated with any concern must be one of the following values:

Table 5.1-2: Please add a title

Value	Description
Active	A concern that is still being tracked.
Suspended	A concern that is active, but which may be set aside. For example, this value might be used to suspend concern about a patient problem after some period of remission, but before assumption that the concern has been resolved.
Aborted	A concern that is no longer actively being tracked, but for reasons other than because the problem was resolved. This value might be used to mark a concern as being aborted after a patient leaves care against medical advice.
Completed	The problem, allergy or medical state has been resolved and the concern no longer needs to be tracked except for historical purposes.
Note: A concern in the "active" state represents one for which some ongoing clinical activity is expected, and that no activity is expected in other states. Specific uses of the suspended and aborted states are left to the implementation.	

5.1.11.8 <effectiveTime><low value=' '/><high value=' '/></effectiveTime>

The <effective Time> element records the starting and ending times during which the concern was active. The <low> element shall be present. The <high> element shall be present for concerns in the completed or aborted state, and shall not be present otherwise.

5.1.11.9 <!-- 1..* entry relationships identifying problems of concern --> <entryRelationship type='SUBJ' inversionInd='false'>

Each concern is about one or more related problems or allergies. This entry shall contain one or more problem or allergy entries that conform to the specification in section Problem Entry or Allergies and Intolerances. This is how a series of related observations can be grouped as a single concern.

For CDA this SHALL be represented with the <entryRelationship> element. For HL7 Version 3 Messages, this SHALL be represented as a <sourceOf> element. The typeCode SHALL be 'SUBJ' for both HL7 Version 3 and CDA. HL7 Version 3 additionally requires that inversionInd SHALL be 'false'.

Note: The Allergy and Intolerances entry is a refinement of the Problem entry.

5.1.11.10 <!-- 0...n optional entry relationship providing more information about the concern --> <entryRelationship type='REFR' inversionInd='false'>

Each concern may have 0 or more related references. These may be used to represent related statements such related visits. This may be any valid CDA clinical statement, and SHOULD be

an IHE entry template. For CDA this SHALL be represented with the <entryRelationship> element. For HL7 Version 3 Messages, this SHALL be represented as a <subjectOf> element. The typeCode SHALL be 'SUBJ' and inversionInd SHALL be 'false'

5.1.12 Problem Concern Entry 1.3.6.1.4.1.19376.1.5.3.1.4.5.2

This entry is a specialization of the Concern Entry, wherein the subject of the concern is focused on a problem. Elements shown in the example below in gray are explained in the Concern Entry.

2955 **5.1.12.1 Standards**

CCD ASTM/HL7 Continuity of Care Document

CareStruct HL7 Care Provision Care Structures (DSTU)

ClinStat HL7 Clinical Statement Pattern (Draft)

5.1.12.2 Parent Template

The parent of this template is <u>Concern Entry</u>. This template is compatible with the ASTM/HL7 Continuity of Care Document template: 2.16.840.1.113883.10.20.1.27

5.1.12.3 Specification

```
2960
        <act classCode='ACT' moodCode='EVN'>
         <templateId root='2.16.840.1.113883.10.20.1.27'/>
         <templateId root='1.3.6.1.4.1.19376.1.5.3.1.4.5.1'/>
         <templateId root='1.3.6.1.4.1.19376.1.5.3.1.4.5.2'/>
         <id root=' ' extension=' '/>
2965
         <code nullFlavor='NA'/>
         <statusCode code='active|suspended|aborted|completed'/>
         <effectiveTime>
           <low value=' '/>
           <high value=' '/>
2970
        </effectiveTime>
         <!-- 1..* entry relationships identifying problems of concern -->
         <entryRelationship type='SUBJ'>
           <observation classCode='OBS' moodCode='EVN'/>
              <templateID root='1.3.6.1.4.1.19376.1.5.3.1.4.5'>
2975
           </observation>
        </entryRelationship>
         <!-- optional entry relationship providing more information about the concern -->
         <entryRelationship type='REFR'>
2980
         </entryRelationship>
        </act>
```

5.1.12.4 <templateld root='1.3.6.1.4.1.19376.1.5.3.1.4.5.1'/> <templateld root='1.3.6.1.4.1.19376.1.5.3.1.4.5.2'/>

This entry has a template identifier of 1.3.6.1.4.1.19376.1.5.3.1.4.5.2, and is a subtype of the Concern Entry, and so must also conform to that specification, with the template identifier of

1.3.6.1.4.1.19376.1.5.3.1.4.5.1. These elements are required and shall be recorded exactly as shown above.

5.1.12.5 <!-- 1..* entry relationships identifying problems of concern --> <observation classCode='OBS' moodCode='EVN'> <templateID root=' 1.3.6.1.4.1.19376.1.5.3.1.4.5'/>

•••

2990

</observation>
<entryRelationship type='SUBJ'>

This entry shall contain one or more problem entries that conform to the <u>Problem Entry</u> template 1.3.6.1.4.1.19376.1.5.3.1.4.5. For CDA this SHALL be represented with the <entryRelationship> element. For HL7 Version 3 Messages, this SHALL be represented as a <subjectOf> element. The typeCode SHALL be 'SUBJ' and inversionInd SHALL be 'false'

5.1.13 Allergy and Intolerance Concern 1.3.6.1.4.1.19376.1.5.3.1.4.5.3

This entry is a specialization of the <u>Concern Entry</u>, wherein the subject of the concern is focused on an allergy or intolerance. Elements shown in the example below in gray are explained in that entry.

5.1.13.1 Standards

CCD <u>ASTM/HL7 Continuity of Care Document</u>

CareStruct HL7 Care Provision Care Structures (DSTU)

ClinStat HL7 Clinical Statement Pattern (Draft)

5.1.13.2 Parent Template

The parent of this template is <u>Concern Entry</u>. This template is compatible with the ASTM/HL7 Continuity of Care Document template: 2.16.840.1.113883.10.20.1.27

5.1.13.3 Specification

```
<act classCode='ACT' moodCode='EVN'>
3010
        <templateId root='2.16.840.1.113883.10.20.1.27'/>
         <templateId root='1.3.6.1.4.1.19376.1.5.3.1.4.5.1'/>
         <templateId root='1.3.6.1.4.1.19376.1.5.3.1.4.5.3'/>
        <id root=' ' extension=' '/>
         <code nullFlavor='NA'/>
3015
         <statusCode code='active|suspended|aborted|completed'/>
         <effectiveTime>
           <low value=' '/>
           <high value=' '/>
        </effectiveTime>
3020
         <!-- 1..* entry relationships identifying allergies of concern -->
         <entryRelationship type='SUBJ'>
           <observation classCode='OBS' moodCode='EVN'/>
             <templateId root='1.3.6.1.4.1.19376.1.5.3.1.4.6'/>
3025
           </observation>
        </entryRelationship>
        <!-- optional entry relationship providing more information about the concern -->
        <entryRelationship type='REFR'>
         </entryRelationship>
3030
        </act>
```

5.1.13.4 <templateld root='2.16.840.1.113883.10.20.1.27'/> <templateld root='1.3.6.1.4.1.19376.1.5.3.1.4.5.1'/> <templateld root='1.3.6.1.4.1.19376.1.5.3.1.4.5.3'/>

This entry has a template identifier of 1.3.6.1.4.1.19376.1.5.3.1.4.5.3, and is a subtype of the Concern entry, and so must also conform to the rules of the Concern Entry. These elements are required and shall be recorded exactly as shown above.

This entry shall contain one or more allergy or intolerance entries that conform to the <u>Allergy and Intolerance Entry</u>. For CDA this SHALL be represented with the <entryRelationship> element. For HL7 Version 3 Messages, this SHALL be represented as a <sourceOf> element. The typeCode SHALL be 'SUBJ' and inversionInd SHALL be 'false'

5.1.14 Problem Entry 1.3.6.1.4.1.19376.1.5.3.1.4.5

This section makes use of the linking, severity, clinical status and comment content specifications defined elsewhere in the technical framework. In HL7 RIM parlance, observations

3040

about a problem, complaint, symptom, finding, diagnosis, or functional limitation of a patient is the event (moodCode='EVN') of observing (<observation classCode='OBS'>) that problem. The <value> of the observation comes from a controlled vocabulary representing such things. The <code> contained within the <observation> describes the method of determination from yet another controlled vocabulary. An example appears below in the figure below.

5.1.14.1 Standards

3055

3085

CCD ASTM/HL7 Continuity of Care Document

CareStruct HL7 Care Provision Care Structures (DSTU)

ClinStat HL7 Clinical Statement Pattern (Draft)

5.1.14.2 Parent Template

This template is compatible with the ASTM/HL7 Continuity of Care Document template: 2.16.840.1.113883.10.20.1.28

3060 **5.1.14.3 Specification**

```
<observation classCode='OBS' moodCode='EVN' negationInd=' false/true '>
        <templateId root='2.16.840.1.113883.10.20.1.28'/>
         <templateId root='1.3.6.1.4.1.19376.1.5.3.1.4.5'/>
3065
        <id root=' ' extension=' '/>
        <code code=' ' displayName=' '
           codeSystem='2.16.840.1.113883.6.96' codeSystemName='SNOMED CT'/>
         <statusCode code='completed'/>
         <effectiveTime><low value=' '/><high value=' '/></effectiveTime>
3070
         <value xsi:type='CD' code=' '</pre>
           codeSystem=' ' displayName=' ' codeSystemName=' '>
           <originalText><reference value=' '/></originalText>
        </value>
3075
        <!-- zero or one <entryRelationship typeCode='REFR' inversionInd='false'> elements
             identifying the health status of concern -->
        <!-- zero or one <entryRelationship typeCode='REFR' inversionInd='false'> elements
             containing clinical status -->
         <!-- zero to many <entryRelationship typeCode='REFR' inversionInd='true'> elements
3080
             containing comments -->
        </observation>
```

5.1.14.4 <observation classCode='OBS' moodCode='EVN' negationInd='false|true'>

The basic pattern for reporting a problem uses the CDA <observation> element, setting the classCode='OBS' to represent that this is an observation of a problem, and the moodCode='EVN', to represent that this is an observation that has in fact taken place. The negationInd attribute, if true, specifies that the problem indicated was observed to not have occurred (which is subtly but importantly different from having not been observed). The value of negationInd should not normally be set to true. Instead, to record that there is "no prior history of chicken pox", one

would use a coded value indicated exactly that. However, it is not always possible to record problems in this manner, especially if using a controlled vocabulary that does not supply precoordinated negations, or which do not allow the negation to be recorded with post-coordinated coded terminology.

5.1.14.5 <templateld root='2.16.840.1.113883.10.20.1.28'/> <templateld root='1.3.6.1.4.1.19376.1.5.3.1.4.5'/>

These <templateId> elements identify this <observation> as a problem, under both IHE and CCD specifications. This SHALL be included as shown above.

5.1.14.6 <id root=' 'extension=' '/>

3095

3105

3110

The specific observation being recorded must have an identifier (<id>) that shall be provided for tracking purposes. If the source EMR does not or cannot supply an intrinsic identifier, then a GUID shall be provided as the root, with no extension (e.g., <id root='CE1215CD-69EC-4C7B-805F-569233C5E159'/>). While HL7 Version 3 allows for more than one identifier element to be provided, this profile requires that only one be used.

5.1.14.7 <code code=' ' displayName=' ' codeSystem='2.16.840.1.113883.6.96' codeSystemName='SNOMED CT'>

The <code> describes the process of establishing a problem. The code element should be used, as the process of determining the value is important to clinicians (e.g., a diagnosis is a more advanced statement than a symptom). The recommended vocabulary for describing problems is shown in the table below. Subclasses of this content module may specify other vocabularies. When the list below is used, the codeSystem is '2.16.840.1.113883.6.96' and codeSystemName is SNOMED CT.

Code	Description
64572001	Condition
418799008	Symptom
404684003	Finding
409586006	Complaint
248536006	Functional limitation
55607006	Problem
282291009	Diagnosis

5.1.14.8 <statusCode code='completed'/>

A clinical document normally records only those condition observation events that have been completed, not observations that are in any other state. Therefore, the <statusCode> shall always have code='completed'.

5.1.14.9 <effectiveTime><low value=' '/><high value=' '/></effectiveTime>

The <effective Time> of this <observation> is the time interval over which the <observation> is known to be true. The <low> and <high> values should be no more precise than known, but as 3120 precise as possible. While HL7 Version 3 allows for multiple mechanisms to record this time interval (e.g., by low and high values, low and width, high and width, or center point and width), we are constraining this to use only the low/high form. The <low> value is the earliest point for which the condition is known to have existed. The <high> value, when present, indicates the time at which the observation was no longer known to be true. Thus, the implication is made that 3125 if the <high> value is specified, that the observation was no longer seen after this time, and it thus represents the date of resolution of the problem. Similarly, the <low> value may seem to represent onset of the problem. Neither of these statements is necessarily precise, as the <low> and <high> values may represent only an approximation of the true onset and resolution (respectively) times. For example, it may be the case that onset occurred prior to the <low> 3130 value, but no observation may have been possible before that time to discern whether the condition existed prior to that time. The <low> value should normally be present. There are exceptions, such as for the case where the patient may be able to report that they had chicken pox, but are unsure when. In this case, the <effectiveTime> element shall have a <low> element with a nullFlavor attribute set to 'UNK'. The <high> value need not be present when the 3135 observation is about a state of the patient that is unlikely to change (e.g., the diagnosis of an incurable disease).

5.1.14.10 <confidentialityCode code=' '/>

While CDA allows for a condition to specify a <confidentialtyCode> for an observation, in practice there is no way to enforce consistent use of this information across institutions to secure confidential patient information. Therefore, it is recommended that this element not be sent. If there are confidentiality issues that need to be addressed other mechanisms should be negotiated within the affinity domain.

5.1.14.11 <uncertaintyCode code=' '/>

CDA allows a condition to be specified with an <uncertaintyCode>. Such conditions can also be recorded as a possible condition (e.g., possible ear infection). There is no present consensus on the best use of this element; therefore, it is recommended that this element not be sent.

5.1.14.12 <value xsi:type='CD' code=' ' codeSystem=' ' codeSystemName=' ' displayName=' '>

The <value> is the condition that was found. This element is required. While the value may be a coded or an un-coded string, the type is always a coded value (xsi:type='CD'). If coded, the code and codeSystem attributes shall be present. The codeSystem should reference a controlled vocabulary describing problems, complaints, symptoms, findings, diagnoses, or functional limitations, e.g., ICD-9, SNOMED-CT or MEDCIN, or others. The table below is an incomplete listing of acceptable values for the codeSystem attribute, along with the codeSystemName.

CodeSystem codeSystemName		Description	
2.16.840.1.113883.6.96	SNOMED-CT	SNOM ED Controlled Terminology	
2.16.840.1.113883.6.103 ICD-9CM (diagnoses)		International Classification of Diseases, Clinical Modifiers, Version 9	
2.16.840.1.113883.6.26	MEDCIN	A classification system from MEDICOMPSystems.	

It is recommended that the codeSystemName associated with the codeSystem, and the displayName for the code also be provided for diagnostic and human readability purposes, but this is not required by this profile. If uncoded, all attributes other than xsi:type='CD' must be absent.

5.1.14.13 <originalText><reference value=' '/></originalText>

The <value> contains a <reference> to the <originalText> in order to link the coded value to the narrative text. The <reference> contains a URI in value attribute. This URI points to the free text description of the problem in the document that is being described.

5.1.14.14 <!-- zero or one <entryRelationship typeCode='SUBJ' inversionInd='true'> elements containing severity -->

An optional <entryRelationship> element may be present indicating the severity of the problem. When present, this <entryRelationship> element shall contain a severity observation conforming to the <u>Severity</u> entry template (1.3.6.1.4.1.19376.1.5.3.1.4.1).

For CDA this SHALL be represented with the <entryRelationship> element. For HL7 Version 3 Messages, this SHALL be represented as a <subjectOf> element. The typeCode SHALL be 'SUBJ' and inversionInd SHALL be 'true'.

5.1.14.15 <!-- zero or one <entryRelationship typeCode='REFR' inversionInd='false'> elements containing clinical status -->

An optional <entryRelationship> may be present indicating the clinical status of the problem, e.g., resolved, in remission, active. When present, this <entryRelationship> element shall contain a clinical status observation conforming to the Problem Status Observation template (1.3.6.1.4.1.19376.1.5.3.1.4.1.1).

For CDA this SHALL be represented with the <entryRelationship> element. For HL7 Version 3 Messages, this SHALL be represented as a <sourceOf> element. The typeCode SHALL be 'REFR' and inversionInd SHALL be 'false'.

5.1.14.16 <!-- zero or one <entryRelationship typeCode='REFR' inversionInd='false'> elements identifying the health status of concern -->

An optional <entryRelationship> may be present referencing the health status of the patient, e.g., resolved, in remission, active. When present, this <entryRelationship> element shall contain a clinical status observation conforming to the Health Status Observation template (1.3.6.1.4.1.19376.1.5.3.1.4.1.1). The typeCode SHALL be 'REFR' and inversionInd SHALL be

'false'. For CDA this SHALL be represented with the <entryRelationship> element. For HL7 Version 3 Messages, this SHALL be represented as a <sourceOf> element.

5.1.14.17 <!-- zero to many <entryRelationship typeCode='SUBJ' inversionInd='true'> element containing comments -->

One or more optional <entryRelationship> elements may be present providing an additional comments (annotations) for the condition. When present, this <entryRelationship> element shall contain a comment observation conforming to the Comment entry template (1.3.6.1.4.1.19376.1.5.3.1.4.2). The typeCode SHALL be 'SUBJ' and inversionInd SHALL be 'true'. For CDA this SHALL be represented with the <entryRelationship> element. For HL7 Version 3 Messages, this SHALL be represented as a <sourceOf> element.

5.1.15 Allergies and Intolerances 1.3.6.1.4.1.19376.1.5.3.1.4.6

Allergies and intolerances are special kinds of problems, and so are also recorded in the CDA <observation> element, with classCode='OBS'. They follow the same pattern as the problem entry, with exceptions noted below.

3200 **5.1.15.1 Standards**

3185

CCD ASTM/HL7 Continuity of Care Document

CareStruct HL7 Care Provision Care Structures (DSTU)

ClinStat <u>HL7 Clinical Statement Pattern (Draft)</u>

5.1.15.2 Specification

```
<observation classCode='OBS' moodCode='EVN' negationInd='false'>
         <templateId root='2.16.840.1.113883.10.20.1.18'/>
3205
         <templateId root='1.3.6.1.4.1.19376.1.5.3.1.4.6'/>
         <id root=' ' extension=' '/>
           code = 'ALG | OINT | DALG | EALG | FALG | DINT | EINT | FINT | DNAINT | ENAINT | FNAINT '
           codeSystem='2.16.840.1.113883.5.4'
3210
           codeSystemName='ObservationIntoleranceType'/>
         <statusCode code='completed'/>
         <effectiveTime>
           <low value=' '/>
           <high value=' '/>
3215
         </effectiveTime>
         <value xsi:type='CD' code=' ' codeSystem=' ' displayName=' ' codeSystemName=' '/>
         <participant typeCode='CSM'>
           <participantRole classCode='MANU'>
             <playingEntity classCode='MMAT'>
3220
               <code code=' 'codeSystem=' '>
                 <originalText><reference value='#substance'/></orginalText>
               </code>
               <name></name>
             </playingEntity>
3225
           </participantRole>
         </participant>
         <!-- zero to many <entryRelationship> elements containing reactions -->
         <!-- zero or one <entryRelationship> elements containing severity -->
         <!-- zero or one <entryRelationship> elements containing clinical status -->
3230
         <!-- zero to many <entryRelationship> elements containing comments -->
        </observation>
```


This entry has a template identifier of 1.3.6.1.4.1.19376.1.5.3.1.4.5.6, and is a subtype of the Problem entry, and so must also conform to the rules of the problem entry, which has the template identifier of 1.3.6.1.4.1.19376.1.5.3.1.4.5.5. These elements are required and shall be recorded exactly as shown above.

5.1.15.4 < code

3240

code='ALG|OINT|DINT|EINT|FINT|DALG|EALG|FALG|DNAINT|ENAINT|FNA INT' displayName=' ' codeSystem='2.16.840.1.113883.5.4' codeSystemName='ObservationIntoleranceType'/>

The <code> element represents the kind of allergy observation made, to a drug, food or environmental agent, and whether it is an allergy, non-allergy intolerance, or unknown class of intolerance (not known to be allergy or intolerance). The <code> element of an allergy entry shall be provided, and a code and codeSystem attribute shall be present. The example above uses the HL7 ObservationIntoleranceType vocabulary domain, which does provide suitable

observation codes. Other vocabularies may be used, such as SNOMED-CT or MEDCIN. The displayName and codeSystemName attributes should be present.

3250 5.1.15.5 <value xsi:type='CD' code=' ' codeSystem=' ' codeSystemName=' ' displayName=' '>

The <value> is a description of the allergy or adverse reaction. While the value may be a coded or an uncoded string, the type is always a coded value (xsitype='CD'). If coded, the code and codeSystem attributes must be present. The codingSystem should reference a controlled vocabulary describing allergies and adverse reactions. If uncoded, all attributes other than xsitype='CD' must be absent. The allergy or intolerance may not be known, in which case that fact shall be recorded appropriately. This might occur in the case where a patient experiences an allergic reaction to an unknown substance.

5.1.15.6 <participant typeCode='CSM'> <participantRole classCode='MANU'> <playingEntity classCode='MMAT'>

The substance that causes the allergy or intolerance may be specified in the <participant> element.

5.1.15.7 <code code=' 'codeSystem=' '> <originalText><reference value=' '/></originalText> </code>

The <code> element shall be present. It may contain a code and codeSystem attribute to indicate the code for the substance causing the allergy or intolerance. It shall contain a <reference> to the <originalText> in the narrative where the substance is named.

3270 5.1.15.8 <!-- zero to many <entryRelationship> elements containing reactions -->

An allergy entry can record the reactions that are manifestations of the allergy or intolerance as shown below.

3255

3260

5.1.15.9 <entryRelationship typeCode='MFST'>

This is a related entry (<entryRelationship>) that indicates the manifestations (typeCode='MFST') the reported allergy or intolerance. These are events that may occur, or have occurred in the past as a reaction to the allergy or intolerance.

</observation>

3290

3295

3300

3305

3310

The entry contained with this entry relationship is some sort of problem that is a manifestation of the allergy. It is recorded using the <u>Problem Entry</u> structure, with the additional template identifier (2.16.840.1.113883.10.20.1.54) indicating that this problem is a reaction.

5.1.15.11 <!-- zero or one <entryRelationship typeCode='SUBJ' inversionInd='true'> elements containing severity -->

An optional <entryRelationship> element may be present indicating the severity of the problem. When present, this <entryRelationship> element shall contain a severity observation conforming to the Severity entry template (1.3.6.1.4.1.19376.1.5.3.1.4.1). For CDA this SHALL be represented with the <entryRelationship> element. For HL7 Version 3 Messages, this SHALL be represented as a <sourceOf> element. The typeCode SHALL be 'SUBJ' and inversionInd SHALL be 'true'.

5.1.15.12 <!-- zero or one <entryRelationship typeCode='REFR' inversionInd='false'> elements containing clinical status -->

An optional <entryRelationship> may be present indicating the clinical status of the allergy, e.g., resolved, in remission, active. When present, this <entryRelationship> element shall contain a clinical status observation conforming to the Problem Status Observation template (1.3.6.1.4.1.19376.1.5.3.1.4.1.1). The typeCode SHALL be 'REFR' and inversionInd SHALL be 'false'. For CDA this SHALL be represented with the <entryRelationship> element. For HL7 Version 3 Messages, this SHALL be represented as a <sourceOf> element.

5.1.15.13 <!-- zero to many <entryRelationship typeCode='SUBJ' inversionInd='true'> element containing comments -->

One or more optional <entryRelationship> elements may be present providing an additional comments (annotations) for the allergy. When present, this <entryRelationship> element shall contain an entry conforming to the Comment entry template (1.3.6.1.4.1.19376.1.5.3.1.4.2). The typeCode SHALL be 'SUBJ' and inversionInd SHALL be 'true'. For CDA this SHALL be represented with the <entryRelationship> element. For HL7 Version 3 Messages, this SHALL be represented as a <sourceOf> element.

3320 **5.1.16 Medications 1.3.6.1.4.1.19376.1.5.3.1.4.7**

This content module describes the general structure for a medication. All medication administration acts will be derived from this content module.

5.1.16.1 Standards

Pharmacy HL7 Pharmacy Domain (Normative)

CCD ASTM/HL7 Continuity of Care Document

5.1.16.2 Specification

```
3325
        <substanceAdministration classCode='SBADM' moodCode='INT|EVN'>
         <templateId root='2.16.840.1.113883.10.20.1.24'/>
         <templateId root='1.3.6.1.4.1.19376.1.5.3.1.4.7'/>
3330
          <templateId root=''/>
         <id root='' extension=''/>
         <code code='' codeSystem='' displayName='' codeSystemName=''/>
          <text><reference value='#med-1'/></text>
         <statusCode code='completed'/>
3335
         <effectiveTime xsi:type='IVL_TS'>
             <low value=''/>
             <high value=''/>
         </effectiveTime>
          <effectiveTime operator='A' xsi:type='TS|PIVL_TS|EIVL_TS|PIVL_PPD_TS|SXPR_TS'>
3340
          </effectiveTime>
          <routeCode code='' codeSystem='' displayName='' codeSystemName=''>
          <doseQuantity value='' unit=''/>
          <approachSiteCode code='' codeSystem='' displayName='' codeSystemName=''>
3345
          <rateQuantity value='' unit=''/>
          <consumable>
           :
         </consumable>
3350
         <!-- 0..* entries describing the components -->
          <entryRelationship typeCode='COMP' >
             <sequenceNumber value=''/>
          </entryRelationship>
         <!-- An optional entry relationship that indicates the reason for use -->
3355
          <entryRelationship typeCode='RSON'>
           <act classCode='ACT' moodCode='EVN'>
             <templateId root='1.3.6.1.4.1.19376.1.5.3.1.4.4.1'/>
             <id root='' extension=''/>
           </act>
3360
          </entryRelationship>
          <!-- An optional entry relationship that provides prescription activity -->
         <entryRelationship typeCode='REFR'>
           <templateId root='1.3.6.1.4.1.19376.1.5.3.1.4.7.3'/>
3365
         </entryRelationship>
          condition>
           <criterion>
             <text><reference value=''></text>
3370
           </criterion>
          condition>
        </substanceAdministation>
```

This section makes use of the linking, severity and instruction entries.

Medications are perhaps the most difficult data elements to model due to variations in the ways that medications are prescribed. This profile identifies the following relevant fields of a medication as being important to be able to generate in a medical summary. The table below

identifies and describes these fields, and indicates the constraints on whether or not they are required to be sent. The fields are listed in the order that they appear in the CDA XML content.

5.1.16.2.1 Medication Fields

Field	Opt.	CDA Tag	Description	
Start and Stop Date	R2	<effectivetime></effectivetime>	The date (and time if available) when the medication regimen began and is expected to finish. The first component of the <effectivetime> encodes the lower and upper bounds over which the <substanceadministration> occurs, and the start time is determined from the lower bound. If the medication has been known to be stopped, the high value must be present, but expressed as a flavor of null (e.g., Unknown).</substanceadministration></effectivetime>	
Frequency	R2	<effectivetime></effectivetime>	The frequency indicates how often the medication is to be administered. It is often expressed as the number of times per day, but which may also include information such as 1 hour before/after meals, or in the morning, or evening. The second <effectivetime> element encodes the frequency. In cases where split or tapered doses are used, these may be found in subordinate <substanceadministration> elements.</substanceadministration></effectivetime>	
Route	R2	<routecode></routecode>	The route is a coded value, and indicates how the medication is received by the patient (by mouth, intravenously, topically, et cetera).	
Dose	R2	<dosequantity></dosequantity>	The amount of the medication given. This should be in some known and measurable unit, such as grams, milligrams, et cetera. It may be measured in "administration" units (such as tablets or each), for medications where the strength is relevant. In this case, only the unit count is specified, no units are specified. It may be a range.	
Site	О	<approachsitecode></approachsitecode>	The site where the medication is administered, usually used with IV or topical drugs.	
Rate	R2	<ratequantity></ratequantity>	The rate is a measurement of how fast the dose is given to the patient over time (e.g., .5 liter / 1 hr), and is often used with IV drugs.	
Product	R	<consumable> <name> </name></consumable>	The name of the substance or product. This should be sufficient for a provider to identify the kind of medication. It may be a trade name or a generic name. This information is required in all medication entries. If the name of the medication is unknown, the type, purpose or other description may be supplied. The name should not include packaging, strength or dosing information. Note: Due to restrictions of the CDA schema, there is no way to explicitly link the name to the narrative text.	
Strength	R2	<consumable> <code> <originaltext></originaltext> </code> </consumable>	The name and strength of the medication. This information is only relevant for some medications, as the dose of the medication is often sufficient to indicate how much medication the patient receives. For example, the medication Percocet comes in a variety of strengths, which indicate specific amounts of two different medications being received in single tablet. Another example is eye-drops, where the medication is in a solution of a particular strength, and the dose quantity is some number of drops. The originalText referenced by the <code> element in the consumable should refer to the name and strength of the medication in the narrative text Note: Due to restrictions of the CDA schema, there is no way to separately record the strength.</code>	

Code	R2	<consumable> <code></code> </consumable>	A code describing the product from a controlled vocabulary, such as RxNorm, First DataBank, et cetera.	
Instructions	R2	<entry relationship=""></entry>	A place to put free text comments to support additional relevant information, or to deal with specialized dosing instructions. For example, "take with food", or tapered dosing.	
Indication	О	<entry relationship=""></entry>	A link to supporting clinical information about the reason for providing the medication (e.g., a link to the relevant diagnosis).	

5.1.16.3 <substanceAdministration classCode='SBADM' moodCode='INT|EVN'>

The general model is to record each prescribed medication in a <substanceAdministration> intent (moodCode='INT'). Medications that have been reported by the patient or administered (instead of prescribed), are recorded in the same element, except that this is now an event (moodCode='EVN'). The <substanceAdministration> element may contain subordinate <substanceAdministration> elements in a related component entry to deal with special cases (see the section below on Special Cases). These cases include split, tapered, or conditional dosing, or combination medications. The use of subordinate <substanceAdministration> elements to deal with these cases is optional. The comment field should always be used in these cases to provide the same information as free text in the top level <substanceAdministration> element. There are a variety of special cases for dosing that need to be accounted for. These are described below. Most of these special cases involve changing the dosage or frequency over time, or based on some measurement. When the dosage changes, then additional entries are required for each differing dosage. The last case deals with combination medications.

3395 **5.1.16.3.1 Normal Dosing 1.3.6.1.4.1.19376.1.5.3.1.4.7.1**

This template identifier is used to identify medication administration events that do not require any special processing. The parent template is <u>1.3.6.1.4.1.19376.1.5.3.1.4.7</u>. Medications that use this template identifier shall not use subordinate <substanceAdministration> acts.

5.1.16.3.2 Tapered Doses 1.3.6.1.4.1.19376.1.5.3.1.4.8

- This template identifier is used to identify medication administration events that require special processing to handle tapered dosing. The parent template is 1.3.6.1.4.1.19376.1.5.3.1.4.7. A tapered dose is often used for certain medications where abrupt termination of the medication can have negative consequences. Tapered dosages may be done by adjusting the dose frequency, the dose amount, or both.
- When merely the dose frequency is adjusted, (e.g., Prednisone 5mg b.i.d. for three days, then 5mg. daily for three days, and then 5mg every other day), then only one medication entry is needed, multiple frequency specifications recorded in <effectiveTime> elements. When the dose varies (e.g., Prednisone 15mg daily for three days, then 10 mg daily for three days, the 5 mg daily for three days), subordinate medication entries should be created for each distinct dosage.

3385

3410 **5.1.16.3.3 Split Dosing 1.3.6.1.4.1.19376.1.5.3.1.4.9**

3415

3430

3435

This template identifier is used to identify medication administration events that require special processing to handle split dosing. The parent template is 1.3.6.1.4.1.19376.1.5.3.1.4.7. A split dose is often used when different dosages are given at different times (e.g., at different times of day, or on different days). This may be to account for different metabolism rates at different times of day, or to simply address drug packaging deficiencies (e.g., and order for Coumadin 2mg on even days, 2.5mg on odd days is used because Coumadin does not come in a 2.25mg dose form).

In this case a subordinate <substanceAdministration> entry is required for each separate dosage.

5.1.16.3.4 Conditional Dosing 1.3.6.1.4.1.19376.1.5.3.1.4.10

This template identifier is used to identify medication administration events that require special processing to handle conditional dosing. The parent template is 1.3.6.1.4.1.19376.1.5.3.1.4.7. A conditional dose is often used when the dose amount differs based on some measurement (e.g., an insulin sliding scale dose based on blood sugar level). In this case a subordinate <substanceAdministration> entry is required for each different dose, and the condition should be recorded.

5.1.16.3.5 Combination Medications 1.3.6.1.4.1.19376.1.5.3.1.4.11

This template identifier is used to identify medication administration events that require special processing to handle combination medications. The parent template is 1.3.6.1.4.1.19376.1.5.3.1.4.7. A combination medication is made up of two or more other medications. These may be prepackaged, such as Percocet, which is a combination of Acetaminophen and oxycodone in predefined ratios, or prepared by a pharmacist, such as a GI cocktail.

In the case of the prepackaged combination, it is sufficient to supply the name of the combination drug product, and its strength designation in a single <substanceAdministation> entry. The dosing information should then be recorded as simply a count of administration units.

In the latter case of a prepared mixture, the description of the mixture should be provided as the product name (e.g., "GI Cocktail"), in the <substanceAdministration> entry. That entry may, but is not required, to have subordinate <substanceAdministration> entries included beneath it to record the components of the mixture.

3440 5.1.16.4 <templateld root='2.16.840.1.113883.10.20.1.24'/> <templateld root='1.3.6.1.4.1.19376.1.5.3.1.4.7' />

All medications entries use the <templateId> elements specified above to indicate that they are medication acts. This element is required. In addition, a medication entry shall further identify itself using one of the template identifiers detailed in the next section.

3445 **5.1.16.5 <templateId root=' '/>**

The <templateId> element identifies this <entry> as a particular type of medication event, allowing for validation of the content. As a side effect, readers of the CDA can quickly locate and identify medication events. The templateId must use one of the values in the table below for the root attribute.

root	Description	
1.3.6.1.4.1.19376.1.5.3.1.4.7.1	A "normal" <substanceadministration> act that may not contain any subordinate <substanceadministration> acts.</substanceadministration></substanceadministration>	
1.3.6.1.4.1.19376.1.5.3.1.4.8	A <substanceadministration> act that records tapered dose information in subordinate <substanceadministration> act.</substanceadministration></substanceadministration>	
1.3.6.1.4.1.19376.1.5.3.1.4.9	A <substanceadministration> act that records split dose information in subordinate <substanceadministration> acts.</substanceadministration></substanceadministration>	
1.3.6.1.4.1.19376.1.5.3.1.4.10	$\begin{tabular}{ll} A < substance Administration > act that records conditional dose information in subordinate < substance Administration > acts. \end{tabular}$	
1.3.6.1.4.1.19376.1.5.3.1.4.11	A <substanceadministration> act that records combination medication component information in subordinate <substanceadministration> acts.</substanceadministration></substanceadministration>	

3450 **5.1.16.6 <id root=' ' extension=' '/>**

3455

3460

3465

A top level <substanceAdministration> element must be uniquely identified. If there is no explicit identifier for this observation in the source EMR system, a GUID may be used for the root attribute, and the extension may be omitted. Although HL7 allows for multiple identifiers, this profile requires that one and only one be used. Subordinate <substanceAdministration> elements may, but need not be uniquely identified.

5.1.16.7 <code code=' 'displayName=' 'codeSystem=' 'codeSystemName=' '>

Do NOT code the medication here. This <code> element is used to supply a code that describes the <substanceAdminstration> act, not the medication being administered or prescribed. This may be a procedure code, such as those found in CPT-4 (and often used for billing), or may describe the method of medication administration, such as by intravenous injection. This element is optional.

5.1.16.8 <text><reference value=' '/></text>

The URI given in the value attribute of the <reference> element points to an element in the narrative content that contains the complete text describing the medication. In a CDA document, the URI given in the value attribute of the <reference> element points to an element in the narrative content that contains the complete text describing the medication. In an HL7 message, the content of the text element shall contain the complete text describing the medication.

5.1.16.9 <statusCode code='completed'/>

The status of all <substanceAdministration> elements must be "completed". The act has either occurred, or the request or order has been placed.

5.1.16.10 <effectiveTime xsi:type='IVL_TS'>

The first <effectiveTime> element encodes the start and stop time of the medication regimen. This an interval of time (xsi:type='IVL_TS'), and must be specified as shown. This is an additional constraint placed upon CDA Release 2.0 by this profile, and simplifies the exchange of start/stop and frequency information between EMR systems.

5.1.16.11 <low value=' '/><high value=' '/>

3475

The <low> and <high> values of the first <effectiveTime> element represent the start and stop times for the medication. The <low> value represents the start time, and the <high> value represents the stop time. If either the <low> or the <high> value is unknown, this shall be recorded by setting the nullFlavor attribute to UNK. The <high> value records the end of the medication regime according to the information provided in the prescription or order. For example, if the prescription is for enough medication to last 30 days, then the high value should contain a date that is 30 days later then the <low> value. The rationale is that a provider, seeing an un-refilled prescription would normally assume that the medication is no longer being taken, even if the intent of the treatment plan is to continue the medication indefinitely.

5.1.16.12 <effectiveTime operator='A' xsi:type='TS|PIVL_TS|EIVL_TS|PIVL_PPD_TS|SXPR_TS' />

The second <effectiveTime> element records the frequency of administration. This <effectiveTime> element must be intersected with the previous time specification (operator='A'), producing the bounded set containing only those time specifications that fall within the start and stop time of the medication regimen. Several common frequency expressions appear in the table below, along with their XML representations.

5.1.16.12.1 Specifying Medication Frequency

Freq	Description	XML Representation	
b.i.d.	Twice a day	<pre><effectivetime institutionspecified="true" operator="A" xsi:type="PIVL_TS"> <period unit="h" value="12"></period></effectivetime></pre>	
q12h	Every 12 hours	<pre><effectivetime institutionspecified="false" operator="A" xsi:type="PIVL_TS"> <period unit="h" value="12"></period></effectivetime></pre>	
Once	Once, on 2005-09-01 at 1:18am.	<pre><effectivetime value="200509010118" xsi:type="TS"></effectivetime></pre>	
t.i.d.	Three times a day, at times determined by the person administering the medication .	<pre><effectivetime institutionspecified="true" operator="A" xsi:type="PIVL_TS"> <period unit="h" value="8"></period></effectivetime></pre>	
q8h	Every 8 hours	<pre><effectivetime institutionspecified="false" operator="A" xsi:type="PIVL_TS"> <period unit="h" value="8"></period></effectivetime></pre>	
qam	In the morning	<pre><effectivetime operator="A" xsi:type="EIVL"><event code="ACM"></event></effectivetime></pre>	
	Every day at 8 in the morning for 10 minutes	<pre><effectivetime operator="A" xsi:type="PIVL_TS"> <phase> <low inclusive="true" value="198701010800"></low> <width unit="min" value="10"></width> </phase> <period unit="d" value="1"></period> </effectivetime></pre>	
q4-6h	Every 4 to 6 hours.	<pre><effectivetime institutionspecified="false" operator="A" xsi:type="PIVL_PPD_TS"> <period unit="h" value="5"></period> <standarddeviation unit="h" value="1"></standarddeviation></effectivetime></pre>	

The last frequency specification is about as bad as it gets, but can still be represented accurately within the HL7 V3 datatypes. The mean (average) of the low and high values is specified for the period. The mean of 4 and 6 is 5. The standard deviation is recorded as one half the difference between the high and low values, with an unspecified distribution. The type attribute of the <effectiveTime> element describes the kind of frequency specification it contains. More detail is given for each type in the table below.

5.1.16.12.2 Data types used in Frequency Specifications

xsi:type	Description
TS	An xsi:type of TS represents a single point in time, and is the simplest of all to represent. The value attribute of the <effectivetime> element specifies the point in time in HL7 date-time format (CCYYMMDDHHMMSS)</effectivetime>
PIVL_TS	An xsi:type of PIVL_TS is the most commonly used, representing a periodic interval of time. The <low> element of <phase> may be present. If so it specifies the starting point, and only the lower order components of this value are relevant with respect to the <period>. The <width> element represents the duration of the dose administration (e.g., for IV administration). The <period> indicates how often the dose is given. Legal values for the unit attribute of <period> are s, min, h, d, wk and mo representing seconds, minutes, hours, days, weeks, and months respectively.</period></period></width></period></phase></low>
EIVL_TS	An xsi:type of EIVL_TS represents an event based time interval, where the event is not a precise time, but is often used for timing purposes (e.g., with meals, between meals, before breakfast, before sleep). Refer to the HL7 TimingEvent vocabulary for the codes to use for the <event> element. This interval may specify an <offset> which provides information about the time offset from the specified event (e.g., <offset><low< td=""></low<></offset></offset></event>

xsi:type	Description
	value='-1' unit='h'/> <width unit="min" value="10"></width> means 1 hour before the event. In that same example, the <width> element indicates the duration for the dose to be given.</width>
PIVL_PPD_TS	An xsi:type of PIVL_PPD_TS represents an probabilistic time interval and is used to represent dosing frequencies like q4-6h. This profile requires that the distributionType of this interval be left unspecified. The <period> element specifies the average of the time interval, and the value of the <standarddeviation> shall be computed as half the width of the interval. The unit attributes of the <period> and <standarddeviation> elements shall be the same.</standarddeviation></period></standarddeviation></period>
SXPR_TS	An xsi:type of SXPR_TS represents a parenthetical set of time expressions. This type is used when the frequency varies over time (e.g., for some cases of tapered dosing, or to handle split dosing). The <comp> elements of this <effectivetime> element are themselves time expressions (using any of the types listed above). Each <comp> element may specify an operator (e.g., to intersect or form the union of two sets).</comp></effectivetime></comp>

5.1.16.13 <routeCode code=' ' displayName=' ' codeSystem='2.16.840.1.113883.5.112' codeSystemName='RouteOfAdministration'>

The <routeCode> element specifies the route of administration using the HL7 RouteOfAdministration vocabulary. A code must be specified if the route is known, and the displayName attribute should be specified. If the route is unknown, this element shall not be sent.

5.1.16.14 <approachSiteCode code=' ' codeSystem=' '> originalText><reference value=' '/></originalText> </approachSiteCode>

The <approachSiteCode> element describes the site of medication administration. It may be coded to a controlled vocabulary that lists such sites (e.g., SNOMED-CT). In CDA documents, this element contains a URI in the value attribute of the <reference> that points to the text in the narrative identifying the site. In a message, the <originalText> element shall contain the text identifying the site.

5.1.16.15 <doseQuantity> <low value=' ' unit=' '/><high value=' ' unit=' '/> </doseQuantity>

The dose is specified if the <doseQuantity> element. If a dose range is given (e.g., 1-2 tablets, or 325-750mg), then the <low> and <high> bounds are specified in their respective elements, otherwise both <low> and <high> have the same value. If the dose is in countable units (tablets, caplets, "eaches"), then the unit attribute is not sent. Otherwise the units are sent. The unit attribute should be derived from the HL7 UnitsOfMeasureCaseSensitive vocabulary.

5.1.16.16 <low|high value=' '> <translation> <originalText><reference value=' '/></originalText> </translation></low|high >

Any <low> and <high> elements used for <doseQuantity> or <rateQuantity> should contain a <translation> element that provides a <reference> to the <originalText> found in the narrative body of the document. In a CDA document, any <low> and <high> elements used for

3510

3515

<doseQuantity> or <rateQuantity> should contain a <translation> element that provides a
<reference> to the <originalText> found in the narrative body of the document. In a message, the
<originalText> may contain the original text used to describe dose quantity.

5.1.16.17 <rateQuantity><low value=' ' unit=' '/><high value=' ' unit=' '/></rateQuantity>

The rate is specified in the <rateQuantity> element. The rate is given in units that have measure over time. In this case, the units should be specified as a string made up of a unit of measure (see doseQuantity above), followed by a slash (/), followed by a time unit (s, min, h or d). Again, if a range is given, then the <low> and <high> elements contain the lower and upper bound of the range, otherwise, they contain the same value.

5.1.16.18 < consumable >

3530

3535

The <consumable> element shall be present, and shall contain a <manufacturedProduct> entry conforming to the Product Entry template

5.1.16.19 <entryRelationship typeCode='REFR'> &nsbp;<templateId root='1.3.6.1.4.1.19376.1.5.3.1.4.7.3'/>

The top level <substanceAdministration> element may contain a reference (typeCode='REFR') to related prescription activity as described in section 5.1.18 below.

3545 **5.1.16.20 <entryRelationship typeCode='COMP'>** <sequenceNumber value=' '>

A top level <substanceAdministration> element may contain one or more related components, either to handle split, tapered or conditional dosing, or to support combination medications.

In the first three cases, the subordinate components shall specify only the changed <frequency> and/or <doseAmount> elements. For conditional dosing, each subordinate component shall have a a cyprecondition> element that specifies the <observation> that must be obtained before administration of the dose. The value of the <sequenceNumber> shall be an ordinal number, starting at 1 for the first component, and increasing by 1 for each subsequent component. Components shall be sent in <sequenceNumber> order.

3555 5.1.16.21 <entryRelationship typeCode='SUBJ' inversionInd='true'/>

At most one instruction may be provided for each <substanceAdministration> entry. If provided, it shall conform to the requirements listed above under section 5.1.7 on medication instructions. The instructions shall contain any special case dosing instructions (e.g., split, tapered, or conditional dosing), and may contain other information (take with food, et cetera).

5.1.16.22 <entryRelationship typeCode='RSON'> <act classCode='ACT' moodCode='EVN'> <templateId root='1.3.6.1.4.1.19376.1.5.3.1.4.4.1'/>

```
<id root=' ' extension=' '/>
</act>
</entryRelationship>
```

3565

3575

3590

A <substanceAdministration> event may indicate one or more reasons for the use of the medication. These reasons identify the concern that was the reason for use via the Internal Reference entry content module specified in section 5.1.10.

The extension and root of each observation present must match the identifier of a concern entry contained elsewhere within the CDA document.

A consumer of the Medical Summary is encouraged, but not required to maintain these links on import.

5.1.16.23 criterion> <text><reference value=' '></text> </criterion>

In a CDA document, the preconditions for use of the medication are recorded in the precondition> element. The value attribute of the <reference> element is a URL that points to the CDA narrative describing those preconditions.

5.1.16.24 <condition typeCode='PRCN'>

In a message, the preconditions for use of the medication are recorded in the <condition> element. The typeCode shall be PRCN. The <text> element of the criterion shall contain a text description of the precondition. The <value> element is required, and may be recorded in a structured data type if known, and if not, may be recorded using a nullFlavor as shown above. The same is true for <interpretationCode>.

5.1.17 Immunizations 1.3.6.1.4.1.19376.1.5.3.1.4.12

An immunizations entry is used to record the patient's immunization history.

5.1.17.1 Specification

```
3595
        <substanceAdministration typeCode='SBADM' moodCode='EVN' negationInd='true{{!}}false'>
          <templateId root='2.16.840.1.113883.10.20.1.24'/>
          <templateId root='1.3.6.1.4.1.19376.1.5.3.1.4.12'/>
         <id root='' extension=''/>
3600
          <code code='IMMUNIZ' codeSystem='2.16.840.1.113883.5.4' codeSystemName='ActCode'/>
          <text><reference value='#xxx'/><text>
         <statusCode code='completed'/>
         <effectiveTime value=''/>
         <!-- The reasonCode would normally provide a reason why the immunization was
3605
           not performed. It isn't supported by CDA R2, and so comments will have to suffice.
            <reasonCode code='' codeSystem=''
        codeSystemName='ActNoImmunizationReasonIndicator'/>
          <routeCode code='' codeSystem='' codeSystemName='RouteOfAdministration'/>
3610
          <approachSiteCode code='' codeSystem=''</pre>
       codeSystemName='HumanSubstanceAdministrationSite'/>
          <doseQuantity value='' units=''/>
          <consumable typeCode='CSM'>
            <manufacturedProduct classCode='MANU'>
3615
              <manufacturedLabeledDrug classCode='MMAT' determinerCode='KIND'>
                <code code='' codeSystem='' codeSystemName=''>
                  <originalText><reference value='#yyy'/></originalText>
                </code>
              </manufacturedLabeledDrug>
3620
            </manufacturedProduct>
          </consumable>
          <!-- An optional entry relationship that provides prescription activity -->
          <entryRelationship typeCode='REFR'>
            <templateId root='1.3.6.1.4.1.19376.1.5.3.1.4.7.3'/>
3625
          </entryRelationship>
         <!-- An optional entry relationship that identifies the immunization series number -
3630
         <entryRelationship typeCode='SUBJ'>
           <observation typeCode='OBS' moodCode='EVN'>
             <templateId root='2.16.840.1.113883.10.20.1.46'/>
             <code code='30973-2' displayName='Dose Number'</pre>
                codeSystem='2.16.840.1.113883.6.1' codeSystemName='LOINC'/>
3635
              <statusCode code='completed'/>
              <value xsi:type='INT' value=''/>
            </observation>
          </entryRelationship>
3640
          <entryRelationship inversionInd='true' typeCode='CAUS'>
           <observation typeCode='OBS' moodCode='EVN'>
             <id root='' extension=''/>
           </observation>
          </entryRelationship>
3645
         <!-- Optional <entryRelationship> element containing comments -->
        </substanceAdministration>
```

5.1.17.2 <substanceAdministration typeCode='SBADM' moodCode='EVN' negationInd='true|false'>

An immunization is a substance administration event. An immunization entry may be a record of why a specific immunization was not performed. In this case, negationInd shall be set to "true", otherwise, it shall be false.

5.1.17.3 <templateId root='1.3.6.1.4.1.19376.1.5.3.1.4.12'/>

The <templateId> element identifies this <substanceAdministration> as an immunization, allowing for validation of the content. The templateId must have root='1.3.6.1.4.1.19376.1.5.3.1.4.12'.

5.1.17.4 <id root=' 'extension=' '/>

3660

3665

This shall be the identifier for the immunization event.

5.1.17.5 <code code='IMMUNIZ' codeSystem='2.16.840.1.113883.5.4' codeSystemName='ActCode'/>

This required element records that the act was an immunization. The substance administration act must have a <code> element with code and codeSystem attributes present. If no coding system is used by the source, then simply record the code exactly as shown above. Another coding system that may be used for codes for immunizations are the CPT-4 codes for immunization procedures. This <code> element shall not be used to record the type of vaccine used from a vocabulary of drug names.

codeSystem	codeSystemName	Description
2.16.840.1.113883.5.4 IMMUNIZ		The IMMUNIZ term from the HL7 ActCode vocabulary.
2.16.840.1.113883.6.12	C4	Current Procedure Terminology 4 (CPT-4) codes.

5.1.17.6 <text><reference value='#xxx'/><text>

In a CDA document, the URI given in the value attribute of the <reference> element points to an element in the narrative content that contains the complete text describing the immunization activity. In an HL7 message, the content of the text element shall contain the complete text describing the immunization activity.

5.1.17.7 <statusCode code='completed'/>

The statusCode shall be set to "completed" for all immunizations.

5.1.17.8 <effectiveTime value=' '/>

The effective Time element shall be present and should contain a time value that indicates the date of the substance administration. If the date is unknown, this shall be recorded using the

nullFlavor attribute, with the reason that the information is unknown being specified. Otherwise, the date shall be recorded, and should have precision of at least the day.

5.1.17.9 <routeCode code=' ' codeSystem=' ' codeSystemName='RouteOfAdministration'/>

See routeCode under Medications.

3680

3690

3695

5.1.17.10 <approachSiteCode code=' ' codeSystem=' ' codeSystemName='HumanSubstanceAdministrationSite'/>

See approachSiteCode under Medications.

3685 **5.1.17.11 <doseQuantity value=' ' units=' '/>**

See doseQuantity under Medications.

5.1.17.12 <consumable typeCode='CSM'>

See <u>consumable</u> under Medications.

5.1.17.13 <entryRelationship typeCode='REFR'> <templateId root='1.3.6.1.4.1.19376.1.5.3.1.4.7.3'/>

The top level <substanceAdministration> element may contain a reference (typeCode='REFR') to related Supply entry

5.1.17.14 <entryRelationship typeCode='SUBJ'> <observation classCode='OBS' moodCode='EVN'> <templateId root='2.16.840.1.113883.10.20.1.46'/>

This optional entry relationship may be present to indicate that position of this immunization in a series of immunizations.

5.1.17.15 <code code='30973-2' displayName='Dose Number' codeSystem='2.16.840.1.113883.6.1' codeSystemName='LOINC'/>

3700 The <code> element shall be present and must be recorded with the code and codeSystem attributes shown above. This element indicates that the observation describes the dose number for the immunization.

5.1.17.16 <statusCode code='completed'/>

The <statusCode> element shall be present, and must be recorded exactly as shown above. This element indicates that the observation has been completed.

5.1.17.17 <value xsi:type='INT' value=' '/>

The <value> element shall be present, and shall indicate the immunization series number in the value attribute.

5.1.17.18 <entryRelationship inversionInd='true' typeCode='CAUS'>

This repeatable element should be used to identify adverse reactions caused by the immunization.

5.1.17.19 <observation typeCode='OBS' moodCode='EVN'>

This element is required, and provides a pointer to the adverse reaction caused by the immunization.

3715 **5.1.17.20 <id root=' ' extension=' '/>**

This element is required, and gives the identifier of the adverse reaction. The adverse reaction pointed to by this element shall be described in more detail using the Allergies entry, elsewhere in the document where this element was found.

5.1.17.21 <!-- Optional <entryRelationship> element containing comments -->

An immunization entry can have negationInd set to true to indicate that an immunization did not occur. In this case, it shall have at least one comment that provides an explanation for why the immunization did not take place. Other comments may also be present.

5.1.18 Supply Entry 1.3.6.1.4.1.19376.1.5.3.1.4.7.3

The supply entry describes a prescription activity.

5.1.18.1 Specification

```
<substanceAdministration classCode='SBADM' moodCode='INT | EVN'>
3730
          <entryRelationship type='REFR' inversionInd='false'>
           <templateId root='1.3.6.1.4.1.19376.1.5.3.1.4.7.3'/>
           <sequenceNumber value=''/>
            <supply classCode='SPLY' moodCode='INT|EVN'>
3735
             <templateId root='2.16.840.1.113883.10.20.1.34'/>
             <id root='' extension=''/>
             <repeatNumber value=''/>
             <quantity value='' unit=''/>
             <author>
3740
                <time value=''/>
                <assignedAuthor>
                  <id root='' extension=''/>
                  <addr></addr>
                  <telecom use='' value=''/>
3745
                  <assignedPerson><name></name></assignedPerson>
                  <representedOrganization><name></neme></representedOrganization>
                </assignedAuthor>
             </author>
              <performer typeCode='PRF'>
3750
                <time value=''/>
                <assignedEntity>
                  <id root='' extension=''/>
                  <addr></addr>
                  <telecom use='' value=''/>
3755
                  <assignedPerson><name></name></assignedPerson>
                  <representedOrganization><name></neme></representedOrganization>
                </assignedEntity>
             </performer>
             <!-- Optional Fulfillment instructions -->
3760
             <entryRelationship typeCode='SUBJ'>
             </entryRelationship>
           </supply>
          <entryRelationship>
        </substanceAdministration>
```

3765 5.1.18.2 <entryRelationship typeCode='REFR' inversionInd='false'>

A <substanceAdministration> act may reference (typeCode='REFR') a prescription activity in an <entryRelationship> element in a CDA document. In a message, the relationship is recorded using a <sourceOf> element instead of the <entryRelationship> element. The typeCode and inversionInd attributes, and the semantics remain identical.

3770 5.1.18.3 <templateId root='1.3.6.1.4.1.19376.1.5.3.1.4.7.3'/>

The <entryRelationship> element shall contain a <templateId> element that appears exactly as shown above. This element identifies this entry as a prescription activity.

5.1.18.4 <sequenceNumber value=' '/>

The prescription activity may have a <sequenceNumber> element to indicate the fill number. A value of 1, 2 or N indicates that it is the first, second, or Nth fill respectively of a specific prescription. This element should be present when the embedded <supply> element has a moodCode attribute of EVN.

5.1.18.5 <supply classCode='SPLY' moodCode='INT|EVN'>

The <supply> element shall be present. The moodCode attribute shall be INT to reflect that a medication has been prescribed, or EVN to indicate that the prescription has been filled.

The <templateId> elements shown above shall be present, and identify this supply act as a Supply Entry.

3785 **5.1.18.7 <id root=' ' extension=' '/>**

Each supply act shall have an identifier to uniquely identify the supply entry.

5.1.18.8 <repeatNumber value=' '/>

Each supply entry should have a <repeatNumber> element that indicates the number of times the prescription can be filled.

3790 **5.1.18.9 <quantity** value=' ' unit=' '/>

The supply entry should indicate the quantity supplied. The value attribute shall be present and indicates the quantity of medication supplied. If the medication is supplied in dosing units (tablets or capsules), then the unit attribute need not be present (and should be set to 1 if present). Otherwise, the unit element shall be present to indicate the quantity (e.g., volume or mass) of medication supplied.

5.1.18.10 <author>

3795

A supply entry that describes an intent (<supply classCode='SPLY' moodCode='INT'>) may include an <author> element to identify the prescribing provider.

5.1.18.11 <time value=' '/>

The <time> element must be present to indicate when the author created the prescription. If this information is unknown, it shall be recorded by setting the nullFlavor attribute to UNK.

5.1.18.12 <assignedAuthor>

The <assignedAuthor> element shall be present, and identifies the author.

5.1.18.13 <id root=' 'extension=' '/>

One or more <id> elements should be present. These identifiers identify the author of the act. When the author is the prescribing physician they may include local identifiers or regional identifiers necessary for prescribing.

5.1.18.14 <assignedPerson><name/></assignedPerson> <representedOrganization><name/></ representedOrganization>

An <assignedPerson> and/or <representedOriganization> element shall be present. This element shall contain a <name> element to identify the prescriber or their organization.

5.1.18.15 <performer typeCode='PRF'>

The <performer> element may be present to indicate who is intended (moodCode='INT'), or actually filled (moodCode='EVN') the prescription.

3815 **5.1.18.16** <time value=' '/>

The <time> element shall be present to indicate when the prescription was filled (moodCode='EVN'). If this information is unknown, it shall be recorded by setting the nullFlavor attribute to UNK.

The <time> element should be present to indicate when the prescription is intended to be filled (moodCode='INT').

5.1.18.17 <assignedEntity>

The < assignedEntity> element shall be present, and identifies the filler of the prescription.

5.1.18.18 <id root=' 'extension=' '/>

One or more <id> elements should be present. These identify the performer.

3825 5.1.18.19 <assignedPerson><name/></assignedPerson> <representedOrganization><name/></ representedOrganization>

An <assignedPerson> and/or <representedOriganization> element shall be present. This element shall contain a <name> element to identify the filler or their organization.

An entry relationship may be present to provide the fulfillment instructions. When present, this entry relationship shall contain a Medication Fulfillment Instructions entry.

5.1.19 Product Entry 1.3.6.1.4.1.19376.1.5.3.1.4.7.2

The product entry describes a medication or immunization used in a <substanceAdministration or <supply> act. It adopts the constraints of the ASTM/HL7 Continuity of Care Document.

5.1.19.1 Specification

```
<!-- Within a CDA Document -->
3840
        <manufacturedProduct>
          <templateId root='1.3.6.1.4.1.19376.1.5.3.1.4.7.2'/>
          <templateId root='2.16.840.1.113883.10.20.1.53'/>
          <manufacturedMaterial>
           <code code='' displayName='' codeSystem='' codeSystemName=''>
3845
             <originalText><reference value=''/></originalText>
           </code>
           <name></name>
          </manufacturedMaterial>
       </manufacturedProduct>
3850
        <!-- Within a message -->
        <administerableMaterial>
         <templateId root='1.3.6.1.4.1.19376.1.5.3.1.4.7.2'/>
          <templateId root='2.16.840.1.113883.10.20.1.53'/>
           <administerableMaterial>
3855
              <code></code>
           <desc></desc>
         </administerableMaterial>
        </administerableMaterial>
```

5.1.19.2 <manufacturedProduct> -OR- <administerableMaterial> <templateId root='1.3.6.1.4.1.19376.1.5.3.1.4.7.2'/> <templateId root='2.16.840.1.113883.10.20.1.53'/> <manufacturedMaterial> -OR- <administerableMaterial>

In a CDA document, the name and strength of the medication are specified in the elements under the <manufacturedMaterial> element. In a message, they are contained within the <administeredMaterial> element, inside another <administerableMaterial> element¹. The templateId elements are required and identify this as a product entry.

Note: This duplication of element names is an artifact of the standard.

5.1.19.3 <code code=' ' displayName=' ' codeSystem=' ' codeSystemName=' '> <originalText><reference value=' '/></originalText>

The <code> element of the <manufacturedMaterial> describes the medication. This may be coded using a controlled vocabulary, such as RxNorm, First Databank, or other vocabulary system for medications, and should be the code that represents the generic medication name and strength (e.g., acetaminophen and oxycodone -5/325), or just the generic medication name alone if strength is not relevant (Acetaminophen).

3860

3870

In a CDA document, the <originalText> shall contain a <reference> whose URI value points to the generic name and strength of the medication, or just the generic name alone if strength is not relevant. Inside a message, the <originalText> may contain the actual text that describes the medication in similar fashion.

Note: When the text is supplied from the narrative, the implication is that if you supply the components of a combination medication in an entry, you must also display these in the narrative text, otherwise you would not be able to break the combination medication down into its component parts. This is entirely consistent with the CDA Release 2.0 requirements that the narrative supply the necessary and relevant human readable information content.

The <code> element is also used to support coding of the medication. If coded, it must provide a code and codeSystem attribute using a controlled vocabulary for medications. The displayName for the code and codeSystemName should be provided as well for diagnostic and human readability purposes, but are not required. The table below provides the codeSystem and codeSystemName for several controlled terminologies that may be used to encode medications and/or immunizations.

codeSystem	codeSystemName Description		
2.16.840.1.113883.6.88	RxNorm RxNorm		
2.16.840.1.113883.6.69	NDC	National Drug Codes	
2.16.840.1.113883.6.63	FDDC First DataBank Drug Codes		
2.16.840.1.113883.6.96	SNOM ED-CT SNOM ED Controlled Terminolo		
2.16.840.1.113883.6.59	CVX	CDC Vaccine Codes	

The code used for an immunization may use code systems other than what might be used for other medications, such as the CDC maintained CVX codes. Code systems that describe vaccination *procedures* (such as CPT-4) shall not be used to describe the vaccine entry.

3895 **5.1.19.4 <name> -OR- <desc>**

3880

In a CDA document, the <name> element should contain the brand name of the medication (or active ingredient in the case of subordinate <substanceAdministration> elements used to record components of a medication). Within a message, this information shall be provided in the <desc> element.

3900 **5.1.20 Simple Observations 1.3.6.1.4.1.19376.1.5.3.1.4.13**

The simple observation entry is meant to be an abstract representation of many of the observations used in this specification. It can be made concrete by the specification of a few additional constraints, namely the vocabulary used for codes, and the value representation. A simple observation may also inherit constraints from other specifications (e.g., ASTM/HL7 Continuity of Care Document).

5.1.20.1 Specification

```
<observation typeCode='OBS' moodCode='EVN'>
3910
          <templateId root='1.3.6.1.4.1.19376.1.5.3.1.4.13'/>
          <id root='' extension=''/>
          <code code='' displayName='' codeSystemP'' codeSystemName=''/>
          <!-- for CDA -->
          <text><reference value='#xxx'/></text>
3915
          <!-- For HL7 Version 3 Messages
          <text>text</text>
          <statusCode code='completed'/>
          <effectiveTime value=''/>
3920
          <repeatNumber value=''/>
          <value xsi:type='' .../>
          <interpretationCode code='' codeSystem='' codeSystemName=''/>
          <methodCode code='' codeSystem='' codeSystemName=''/>
          <targetSiteCode code='' codeSystem='' codeSystemName=''/>
3925
         <author typeCode='AUT'>
            <assignedAuthor typeCode='ASSIGNED'><id></assignedAuthor> <!-- for CDA -->
            <!-- For HL7 Version 3 Messages
            <assignedEntity typeCode='ASSIGNED'>
               <Person classCode='PSN'>
3930
                  <determinerCode root=''>
                  <name>...</name>
               </Person>
            <assignedEntity>
3935
          </author>
        </observation>
```

5.1.20.2 <observation typeCode='OBS' moodCode='EVN'>

These acts are simply observations that have occurred, and so are recorded using the document.org/normalizer.com/ document as shown above.

5.1.20.3 <templateld root='1.3.6.1.4.1.19376.1.5.3.1.4.13'/>

The <templateId> element identifies this <observation> as a simple observation, allowing for validation of the content. The templateId must appear as shown above.

5.1.20.4 <id root=' 'extension=' '/>

3945 Each observation shall have an identifier.

5.1.20.5 <code code=' ' displayName=' ' codeSystem=' ' codeSystemName=' '/>

Observations shall have a code describing what was measured. The code system used is determined by the vocabulary constraints on the types of measurements that might be recorded in a section. Content modules that are derived from the Simple Observation content module may restrict the code system and code values used for the observation.

5.1.20.6 <text><reference value='#xxx'/></text> -OR- <text>text</text>

Each observation measurement entry may contain a <text> element providing the free text that provides the same information as the observation within the narrative portion of the document with a <text> element. For CDA based uses of Simple Observations, this element SHALL be present, and SHALL contain a <reference> element that points to the related string in the narrative portion of the document. For HL7 Version 3 based uses, the <text> element MAY be included.

5.1.20.7 <statusCode code='completed'/>

The status code of all observations shall be completed.

3960 **5.1.20.8 <effectiveTime** value=' '/>

3955

The <effectiveTime> element shall be present in standalone observations, and shall record the date and time when the measurement was taken. This element should be precise to the day. If the date and time is unknown, this element should record that using the nullFlavor attribute.

5.1.20.9 <value xsi:type=' ' .../>

The value of the observation shall be recording using a data type appropriate to the observation. Content modules derived from the Simple Observation content module may restrict the allowable data types used for the observation.

5.1.20.10 <interpretationCode code=' ' codeSystem=' ' codeSystemName=' '/>

If there is an interpretation that can be performed using an observation result (e.g., high, borderline, normal, low), these may be recorded within the interpretationCode element.

5.1.20.11 <methodCode code=' 'codeSystem=' 'codeSystemName=' '/>

The methodCode element may be used to record the specific method used to make an observation when this information is not already pre-coordinated with the observation code.

5.1.20.12 <targetSiteCode code=' 'codeSystem=' 'codeSystemName=' '/>

The targetSiteCode may be used to record the target site where an observation is made when this information is not already pre-coordinated with the observation code.

5.1.20.13 <author><assignedAuthor classCode='ASSIGNED'>...<assignedAuthor></author>

In CDA uses, SimpleObservations are assumed to be authored by the same author as the document through context conduction. However specific authorship of observation may be represented by listing the author in the header and referencing the author in a <author>
relationship. If authors are explicitly listed in documents, an <id> element SHOULD reference the ID of the author in the header through an assignedAuthor Role. If the author of the

IHE Patient Care Coordination Technical Framework Supplement – Query for Existing Data (QED)

observation is not an author of the document the <person> object including a name and ID SHALL be included.

For HL7 Version 3 purposes, the <author> element SHOULD be present unless it can be determined by conduction from organizers or higher level structures. When used for HL7 Version 3 the role element name is <assignedEntity> and the author is represented a <assignedPerson> element.

3990 5.1.21 Vital Signs Organizer 1.3.6.1.4.1.19376.1.5.3.1.4.13.1

A vital signs organizer collects vital signs observations.

5.1.21.1 Specification

```
<organizer classCode='CLUSTER' moodCode='EVN'>
3995
          <templateId root='2.16.840.1.113883.10.20.1.32'/>
          <templateId root='2.16.840.1.113883.10.20.1.35'/>
          <templateId root='1.3.6.1.4.1.19376.1.5.3.1.4.13.1'/>
          <id root='' extension=''/>
          <code code='46680005' displayName='Vital signs'</pre>
4000
            codeSystem='2.16.840.1.113883.6.96' codeSystemName='SNOMED CT'/>
          <statusCode code='completed'/>
          <effectiveTime value=''/>
          <!-- For HL7 Version 3 Messages
          <author classCode='AUT'>
4005
             <assignedEntity1 typeCode='ASSIGNED'>
             <assignedEntity1>
          </author>
          -->
4010
          <!-- one or more vital signs observations -->
          <component typeCode='COMP'>
            <observation classCode='OBS' moodCode='EVN'>
              <templateId root='1.3.6.1.4.1.19376.1.5.3.1.4.13.2'/>
4015
            </observation>
          </component>
        </organizer>
```

5.1.21.2 <organizer classCode='CLUSTER' moodCode='EVN'>

The vital signs organizer is a cluster of vital signs observations.

The vital signs organizer shall have the <templateId> elements shown above to indicate that it inherits constraints from the ASTM/HL7 CCD Specification for Vital signs, and the constraints of this specification.

5.1.21.4 <id root=' ' extension=' '/>

The organizer shall have an <id> element.

5.1.21.5 < code code='46680005' displayName='Vital signs' codeSystem='2.16.840.1.113883.6.96' codeSystemName='SNOMED CT'/>

The <code> element shall be recorded as shown above to indicate that this organizer captures information about patient vital signs.

5.1.21.6 <statusCode code='completed'/>

The observations have all been completed.

4035 **5.1.21.7 <effectiveTime value=' '/>**

4030

The effective time element shall be present to indicate when the measurement was taken.

5.1.21.8 <author typeCode='AUT'><assignedEntity1 typeCode='ASSIGNED'>...</assignedEntity1></author>

For use with HL7 Version 3, Vital Sign organizers SHALL contain an <author> element to represent the person or device.

5.1.21.9 <!-- one or more vital signs observations --> <component typeCode='COMP'>

The organizer shall have one or more <component> elements that are <observation> elements using the Vital Signs Observation template.

4045 **5.1.22 Vital Signs Observation 1.3.6.1.4.1.19376.1.5.3.1.4.13.2**

A vital signs observation is a simple observation that uses a specific vocabulary, and inherits constraints from CCD.

5.1.22.1 Specification

```
4050
        <observation classCode='OBS' moodCode='EVN'>
        <templateId root='1.3.6.1.4.1.19376.1.5.3.1.4.13'/>
        <templateId root='2.16.840.1.113883.10.20.1.31'/>
         <templateId root='1.3.6.1.4.1.19376.1.5.3.1.4.13.2'/>
4055
        <id root=' ' extension=' '/>
         <code code=' ' codeSystem='2.16.840.1.113883.6.1' codeSystemName='LOINC'/>
         <text><reference value='#xxx'/></text>
         <statusCode code='completed'/>
         <effectiveTime value=' '/>
4060
         <repeatNumber value=' '/>
         <value xsi:type='PQ' value=' ' unit=' '/>
         <interpretationCode code=' ' codeSystem=' ' codeSystemName=' '/>
         <methodCode code=' ' codeSystem=' ' codeSystemName=' '/>
         <targetSiteCode code=' ' codeSystem=' ' codeSystemName=' '/>
4065
        </observation>
```


A vital signs observation shall have the <templateId> elements shown above to indicate that it inherits constraints from the ASTM/HL7 CCD Specification for Vital signs, and the constraints of this specification.

5.1.22.3 <code code=' ' codeSystem='2.16.840.1.113883.6.1' codeSystemName='LOINC'/>

A vital signs observation entry shall use one of the following LOINC codes, with the specified data types and units.

LOINC	Description	Units	Туре
9279-1	RESPIRATION RATE	/min	
8867 4	HEART BEAT		
2710-2	OXYGEN SATURATION	%	
8480-6	INTRAVASCULAR SYSTOLIC		
8462-4	INTRAVASCULAR DIASTOLIC	mm[Hg]	PQ
8310-5	BODY TEMPERATURE	Cel or [degF]	rų
8302-2	BODY HEIGHT (MEASURED)		
8306-3	BODY HEIGHT^LYING	m, cm,[in_us] or [in_uk]	
8287-5	CIRCUM FRENCE.OCCIPITAL-FRONTAL (TAPE MEASURE)		
3141-9	BODY WEIGHT (MEASURED)	kg, g, [lb_av] or [oz_av]	

5.1.22.4 <value xsi:type='PQ' value=' ' unit=' '/>

The <value> element shall be present, and shall be of the appropriate data type specified for measure in the table above.

5.1.22.5 <interpretationCode code=' ' codeSystem=' ' codeSystemName=' '/>

The interpretation code may be present to provide an interpretation of the vital signs measure (e.g., High, Normal, Low, et cetera).

5.1.22.6 <methodCode code=' 'codeSystem=' 'codeSystemName=' '/>

The <methodCode> element may be present to indicate the method used to obtain the measure. Note that method used is distinct from, but possibly related to the target site.

4085 5.1.22.7 <targetSiteCode code=' 'codeSystem=' 'codeSystemName=' '/>

The target site of the measure may be identified in the <targetSiteCode> element (e.g., Left arm [blood pressure], oral [temperature], et cetera).

5.1.23 Family History Organizer 1.3.6.1.4.1.19376.1.5.3.1.4.15

The family history organizer collects the problems of a patient's family member.

5.1.23.1 Specification

```
<entry>
          <organizer classCode='CLUSTER' moodCode='EVN'>
4095
            <templateId root='2.16.840.1.113883.10.20.1.23'/>
            <templateId root='1.3.6.1.4.1.19376.1.5.3.1.4.15'/>
            <subject typeCode='SUBJ'>
              <relatedSubject classCode='PRS'>
                <code code='' displayName=''</pre>
4100
                  codeSystem='2.16.840.1.113883.5.111' codeSystemName='RoleCode'/>
                <subject>
                  <sdtc:id root='' extension=''/>
                  <administrativeGenderCode code='' displayName=''
                    codeSystem='' codeSystemName=''/>
4105
                </subject>
              </relatedSubject>
            </subject>
            <!-- zero or more participants linking to other relations -->
            <participant typeCode='PART'>
4110
              <participantRole classCode='PRS'>
                <code code='' displayName=''</pre>
                  codeSystem='2.16.840.1.113883.5.111' codeSystemName='RoleCode'/>
                <playingEntity classCode='PSN'>
                  <sdtc:id root='' extension=''/>
4115
                </playingEntity>
              </participantRole>
            </participant>
            <!-- one or more entry relationships for family history observations -->
            <entryRelationship typeCode='COMP'>
4120
              <observation classCode='OBS' moodCode='EVN'>
                <templateId root='2.16.840.1.113883.10.20.1.22'/>
              </observation>
            </entryRelationship>
          </organizer>
4125
        </entry>
```

5.1.23.2 <organizer classCode='CLUSTER' moodCode='EVN'>

Each family history entry is organized (classCode='CLUSTER') into a group of observations about a family member.

The organizer is identified by the <templateId> elements, which shall be present as shown above.

5.1.23.4 <subject typeCode='SUBJ'> <relatedSubject classCode='PRS'>

The <subject> element shall be present and relates the subject of the observations to the patient. It shall contain a <relatedSubject> element that is a personal relation of the patient (classCode='PRS').

5.1.23.5 <code code=' ' displayName=' ' codeSystem='2.16.840.1.113883.5.111' codeSystemName='RoleCode'/>

The <code> element shall be present, and give the relationship of the subject to the patient. The code attribute shall be present, and shall contain a value from the HL7 FamilyMember vocabulary. The codeSystem attribute shall be present and shall use the value shown above.

5.1.23.6 <subject>

4135

4140

The <subject> element contains information about the relation.

5.1.23.7 <sdtc:id root=' ' extension=' '/>

The <sdtc:id> element should be present. It is used to identify the patient relation to create a pedigree graph.

5.1.23.8 <administrativeGenderCode code=' '/>

4150 The <administrativeGenderCode> element should be present. It gives the gender of the relation.

5.1.23.9 <participant typeCode='PART'> <participantRole classCode='PRS'>

The <participant> element may be present to record the relationship of the subject to other family members to create a pedigree graph. It shall contain a <participantRole> element showing the relationship of the subject to other family members (classCode='PRS').

5.1.23.10 <code code=' ' displayName=' ' codeSystem=' ' codeSystemName=' '/>

The <code> element shall be present, and gives the relationship of the participant to the subject. The code attribute shall be present, and shall contain a value from the HL7 FamilyMember vocabulary. The codeSystem attribute shall be present and shall use the value shown above.

4160 5.1.23.11 <playingEntity classCode='PSN'>

The <playingEntity> element identifies the related person. It shall be recorded as shown above.

5.1.23.12 <sdtc:id root=' ' extension=' '/>

The <sdtc:id> element shall be present. It must have the same root and extension attributes of the <subject> of a separate family history organizer.

4165 5.1.23.13 <entryRelationship typeCode='COMP'> <observation classCode='OBS' moodCode='EVN'> <templateId root='1.3.6.1.4.1.19376.1.5.3.1.4.13.3'/>

The family history organizer shall contain one or more components using the <entryRelationship> element shown above. These components must conform to the <u>Family History Observation</u> template.

5.1.24 Family History Observation 1.3.6.1.4.1.19376.1.5.3.1.4.13.3

A family history observation is a <u>Simple Observation</u> that uses a specific vocabulary, and inherits constraints from CCD. Family history observations are found inside <u>Family History</u> Organizers.

4175 **5.1.24.1 Standards**

4170

CCD ASTM/HL7 Continuity of Care Document

5.1.24.2 Parent Template

The parent of this template is <u>Simple Observation</u>. This template is compatible with the ASTM/HL7 Continuity of Care Document template: 2.16.840.1.113883.10.20.1.22

5.1.24.3 Specification

```
4180
        <observation typeCode='OBS' moodCode='EVN'>
         <templateId root='1.3.6.1.4.1.19376.1.5.3.1.4.13'/>
         <templateId root='2.16.840.1.113883.10.20.1.22'/>
         <templateId root='1.3.6.1.4.1.19376.1.5.3.1.4.13.3'/>
4185
         <id root=' ' extension=' '/>
         <code code=' ' displayName=' ' codeSystem=' ' codeSystemName=' '/>
         <text><reference value='#xxx'/></text>
         <statusCode code='completed'/>
         <effectiveTime value=' '/>
4190
         <repeatNumber value=' '/>
         <value xsi:type='CD' .../>
         <interpretationCode code=' ' codeSystem=' ' codeSystemName=' '/>
         <methodCode code=' ' codeSystem=' ' codeSystemName=' '/>
         <targetSiteCode code=' ' codeSystem=' ' codeSystemName=' '/>
4195
        </observation>
```

5.1.24.4 <templateld root='2.16.840.1.113883.10.20.1.22'/> <templateld root='1.3.6.1.4.1.19376.1.5.3.1.4.13.3'/>

The <templateId> elements identify this observation as a family history observation, and shall be present as shown above.

IHE Patient Care Coordination Technical Framework Supplement – Query for Existing Data (QED)

5.1.24.5 <code code=' 'displayName=' 'codeSystem=' 'codeSystemName=' '/>

The <code> indicates the type of observation made (e.g., Diagnosis, et cetera). See the <u>code</u> element in the Problem Entry entry for suggested values.

5.1.24.6 <value xsi:type='CD' code=' ' displayName=' ' codeSystem=' ' codeSystemName=' '/>

The <value> element indicates the information (e.g., diagnosis) of the family member. See the value element in the Problem Entry for suggested values.

5.1.25 Social History Observation 1.3.6.1.4.1.19376.1.5.3.1.4.13.4

A social history observation is a simple observation that uses a specific vocabulary, and inherits constraints from CCD.

5.1.25.1 Standards

4205

CCD ASTM/HL7 Continuity of Care Document

5.1.25.2 Parent Template

The parent of this template is <u>Simple Observation</u>. This template is compatible with the ASTM/HL7 Continuity of Care Document template: 2.16.840.1.113883.10.20.1.33

4215 **5.1.25.3 Specification**

```
<observation typeCode='OBS' moodCode='EVN'>
        <templateId root='1.3.6.1.4.1.19376.1.5.3.1.4.13'/>
        <templateId root='2.16.840.1.113883.10.20.1.33'/>
4220
        <templateId root='1.3.6.1.4.1.19376.1.5.3.1.4.13.4'/>
        <id root=' ' extension=' '/>
        <code code=' ' displayName=' ' codeSystem=' ' codeSystemName=' '/>
         <text><reference value='#xxx'/></text>
         <statusCode code='completed'/>
4225
        <effectiveTime value=' '/>
         <repeatNumber value=' '/>
         <value xsi:type=' ' />
         <interpretationCode code=' ' codeSystem=' ' codeSystemName=' '/>
         <methodCode code=' ' codeSystem=' ' codeSystemName=' '/>
4230
        <targetSiteCode code=' ' codeSystem=' ' codeSystemName=' '/>
       </observation>
```

5.1.25.4 <templateld root='2.16.840.1.113883.10.20.1.33'/> <templateld root='1.3.6.1.4.1.19376.1.5.3.1.4.13.4'/>

These <templateId> elements identify this as a Social History observation.

4235 5.1.25.5 <code code=' 'displayName=' 'codeSystem=' 'codeSystemName=' '/>

The <code> element identifies the type social history observation.

Code	Description	Data Type	Units
229819007	Smoking		{pack}/d or {pack}/wk or {pack}/a
256235009	Exercise	PQ	{times}/wk
160573003	ETOH (Alcohol) Use		{drink}/d or {drink}/wk
364393001	Diet	CD	N/A
364703007	Employ ment		
425400000	Toxic Exposure		
363908000	Drug Use		
228272008	Other Social History	ANY	

5.1.25.6 <repeatNumber value=' '/>

The <repeatNumber> element should not be used in a social history observation.

5.1.25.7 <value xsi:type=' ' ... />

The <value> element reports the value associated with the social history observation. The data type to use for each observation shall be drawn from the table above.

Observations in the table above using the PQ data type have a unit in the form {xxx}/d, {xxx}/wk or {xxx}/a represent the number of items per day, week or year respectively. The value attribute indicates the number of times of the act performed, and the units represent the frequency. The example below shows how to represent 1 drink per day.

Observations in the table using the CD data type should include coded values from an appropriate vocabulary to represent the social history item. The example below shows the encoding to indicate drug use of cannabis.

4245

IHE Patient Care Coordination Technical Framework Supplement – Query for Existing Data (QED)

Other social history observations may use any appropriate data type.

5.1.25.8 <interpretationCode code=' ' codeSystem=' ' codeSystemName=' '/>
4270 <methodCode code=' ' codeSystem=' ' codeSystemName=' '/>
<targetSiteCode code=' ' codeSystem-' ' codeSystemName=' '/>

The <interpretationCode>, <methodCode>, and <targetSiteCode> elements should not be used in a social history observation.

5.1.26 Procedure Entry 1.3.6.1.4.1.19376.1.5.3.1.4.19

The procedure entry is used to record procedures that have occurred, or which are planned for in the future.

5.1.26.1 Standards

CCD ASTM/HL7 Continuity of Care Document

IHE Patient Care Coordination Technical Framework Supplement – Query for Existing Data (QED)

5.1.26.2 Specification

```
4280
        classCode='PROC' moodCode='EVN | INT'>
         <templateId root='1.3.6.1.4.1.19376.1.5.3.1.1.19'/>
         <templateId root='2.16.840.1.113883.10.20.1.29'/><!-- see text of section 0 -->
         <templateId root='2.16.840.1.113883.10.20.1.25'/><!-- see text of section 0 -->
         <id root='' extension=''/>
4285
          <code code='' codeSystem='2.16.840.1.113883.5.4' codeSystemName='ActCode' />
          <text><reference value='#xxx'/></text>
         <statusCode code='completed|active|aborted|cancelled'/>
         <effectiveTime>
           <low value=''/>
4290
           <high value=''/>
         </effectiveTime>
          <priorityCode code=''/>
          <approachSiteCode code='' displayName='' codeSystem='' codeSystemName=''/>
          <targetSiteCode code='' displayName='' codeSystem='' codeSystemName=''/>
4295
         <author />
         <informant />
          <entryRelationship typeCode='REFR'>
           <encounter classCode='ENC' moodCode=''>
             <templateId root='1.3.6.1.4.1.19376.1.5.3.1.4.4.1'/>
4300
              <id root='' extension=''/>
           </encounter>
         </entryRelationship>
          <entryRelationship typeCode='RSON'>
           <act classCode='ACT' moodCode='EVN'>
4305
              <templateId root='1.3.6.1.4.1.19376.1.5.3.1.4.4.1'/>
              <id root='' extension=''/>
            </act>
          </entryRelationship>
        </procedure>
```

4310 5.1.26.3 5

This element is a procedure. The classCode shall be 'PROC'. The moodCode may be INT to indicated a planned procedure or EVN, to describe a procedure that has already occurred.

5.1.26.4 < templateld root='1.3.6.1.4.1.19376.1.5.3.1.4.19'/>

The templateId indicates that this procedure entry conforms to the constraints of this content module. NOTE: When the procedure is in event mood (moodCode='EVN'), this entry conforms to the CCD template 2.16.840.1.113883.10.20.1.29, and when in intent mood, this entry conforms to the CCD template 2.16.840.1.113883.10.20.1.25.

5.1.26.5 <id root=' ' extension=' '/>

This required element shall contain an identifier for the procedure. More than one procedure identifier may be present.

5.1.26.6 <code code=' 'displayName=' 'codeSystem=' 'codeSystemName=' '/>

This element shall be present, and should contain a code describing the type of procedure.

5.1.26.7 <text><reference value='#xxx'/></text>

The <text> element shall contain a reference to the narrative text describing the procedure.

4325 5.1.26.8 <statusCode code='completed|active|aborted|cancelled'/>

The <statusCode> element shall be present when used to describe a procedure event. It shall have the value 'completed' for procedures that have been completed, and 'active' for procedures that are still in progress. Procedures that were stopped prior to completion shall use the value 'aborted', and procedures that were cancelled before being started shall use the value 'cancelled'.

4330 5.1.26.9 <effectiveTime><low value=' '/><high value=' '/></effectiveTime>

This element should be present, and records the time at which the procedure occurred (in EVN mood), or the desired time of the procedure in INT mood.

5.1.26.10 <priorityCode code=' '/>

This element shall be present in INT mood when effective Time is not provided, it may be present in other moods. It indicates the priority of the procedure.

5.1.26.11 <approachSiteCode code=' ' displayName=' ' codeSystem=' ' codeSystemName=' '/>

This element may be present to indicate the procedure approach.

5.1.26.12 <targetSiteCode code=' ' displayName=' ' codeSystem=' ' codeSystemName=' '/>

This element may be present to indicate the target site of the procedure.

5.1.26.13 <entryRelationship typeCode='COMP' inversionInd='true'>

This element may be present to point the encounter in which the procedure was performed, and shall contain an internal reference to the encounter. See section 1.3.6.1.4.1.19376.1.5.3.1.4.4.1 for more details.

5.1.26.14 <entryRelationship typeCode='RSON'>

A procedure> act may indicate one or more reasons for the procedure. These reasons identify
the concern that was the reason for use via the Internal Reference entry content module specified
in section 1.3.6.1.4.1.19376.1.5.3.1.4.4.1. The extension and root of each observation present
must match the identifier of a concern entry contained elsewhere within the CDA document.

Validating CDA Documents using the Framework

Many of the constraints specified by the content modules defined in the PCC Technical Framework can be validated automatically by software. Automated validation is a very desirable capability, as it makes it easier for implementers to test the correctness of their implementations.

4340

4345

4350

With regard to validation of the content module, the PCC Technical Framework narrative is the authoritative specification, not any automated software tool. Having said that, it is still very easy to create a validation framework for the IHE PCC Technical Framework using a XML validation tool such as Schematron. Since each content module has a name (the template identifier), any XML instance that reports itself to be of that "class" can be validated by creating assertions that must be true for each constraint indicated for the content module. In the XML representation, the <templateId> element is a child of the element that is claiming conformance to the template named. Thus the general pattern of a Schematron that validates a specific template is shown below:

A.3 Validating Documents

For document content modules, the pattern can be extended to support common document content module constraints as shown below:

```
<schema xmlns="http://www.ascc.net/xml/schematron" xmlns:cda="urn:hl7-org:v3">
          <ns prefix="cda" uri="urn:hl7-org:v3" />
4380
          <pattern name='ReferralSummary'>
           <rule context='*[templateId/@root="1.3.6.1.4.1.19376.1.5.3.1.1.3]"'>
              <!-- Verify that the template id is used on the appropriate type of object -->
             <assert test='../ClinicalDocument'>
                Error: The referral content module can only be used on Clinical Documents.
4385
             </assert>
             <!-- Verify that the parent templateId is also present. -->
             <assert test='templateId[@root="1.3.6.1.4.1.19376.1.5.3.1.1.2"]'>
                Error: The parent template identifier for medical summary is not present.
              </assert>
4390
             <!-- Verify the document type code -->
             <assert test='code[@code = "34133-9"]'>
                Error: The document type code of a referral summary must be
               34133-9 SUMMARIZATION OF EPISODE NOTE.
4395
              <assert test='code[@codeSystem = "2.16.840.1.113883.6.1"]'>
               Error: The document type code must come from the LOINC code
               system (2.16.840.1.113883.6.1).
             </assert>
             <!-- Verify that all required data elements are present -->
4400
             <assert test='.//templateId[@root = "1.3.6.1.4.1.19376.1.5.3.1.3.1"]'>
               Error: A referral summary must contain a reason for referral.
             </assert>
              <!-- Alert on any missing required if known elements -->
              <assert test='.//templateId[@root = "1.3.6.1.4.1.19376.1.5.3.1.3.8"]'>
4405
               Warning: A referral summary should contain a list of resolved problems.
              </assert>
             <!-- Note any missing optional elements -->
              <assert test='.//templateId[@root = "1.3.6.1.4.1.19376.1.5.3.1.3.18"]'>
               Note: This referral summary does not contain the pertinent review of systems.
4410
            </rule>
          </pattern>
        </schema>
```

A.4 Validating Sections

The same pattern can be also applied to sections with just a few minor alterations.

```
<schema xmlns="http://www.ascc.net/xml/schematron" xmlns:cda="urn:hl7-org:v3">
          <ns prefix="cda" uri="urn:hl7-org:v3" />
          <pattern name='ReasonForReferralUncoded'>
4420
           <rule context='*[templateId/@root="1.3.6.1.4.1.19376.1.5.3.1.3.1"]'>
              <!-- Verify that the template id is used on the appropriate type of object -->
             <assert test='section'>
                Error: The coded reason for referral module can only be used on a section.
             </assert>
4425
             <assert test='false'>
               Manual: Manually verify that this section contains narrative providing the
                reason for referral.
              </assert>
             <!-- Verify that the parent templateId is also present. -->
4430
             <assert test='templateId[@root="1.3.6.1.4.1.19376.1.5.3.1.3.1"]'>
               Error: The parent template identifier for the reason for referral
               module is not present.
             </assert>
              <!-- Verify the section type code -->
4435
              <assert test='code[@code = "42349-1"]'>
               Error: The section type code of the reason for referral section must be 42349-
               REASON FOR REFERRAL.
             </assert>
4440
              <assert test='code[@codeSystem = "2.16.840.1.113883.6.1"]'>
                Error: The section type code must come from the LOINC code
                system (2.16.840.1.113883.6.1).
              </assert>
          </pattern>
4445
          <pattern name='ReasonForReferralCoded'>
           <rule context='*[templateId/@root="1.3.6.1.4.1.19376.1.5.3.1.3.2"]'>
             <!-- The parent template will have already verified the type of object -->
             <!-- Verify that the parent templateId is also present. -->
              <assert test='templateId[@root="1.3.6.1.4.1.19376.1.5.3.1.3.1"]'>
4450
                Error: The parent template identifier for the reason for referral
               module is not present.
             </assert>
             <!-- Don't bother with the section type code, as the parent template caught it -
4455
             <!-- Verify that all required data elements are present -->
              <assert test='.//templateId[@root = "1.3.6.1.4.1.19376.1.5.3.1.4.13"]'>
                Error: A coded reason for referral section must contain a simple observation.
             <!-- Alert on any missing required if known elements -->
4460
             <!-- Note any missing optional elements -->
           </rule>
          </pattern>
        </schema>
```

A similar pattern can also be followed for Entry and Header content modules, and these are left as an exercise for the reader.

154

A.5 Phases of Validation and Types of Errors

Note that each message in the Schematrons shown above start with a simple text string that indicates whether the message indicates one of the following conditions:

4470

- An error, e.g., the failure to transmit a required element,
- A warning, e.g., the failure to transmit a required if known element,
- A note, e.g., the failure to transmit an optional element.
- A manual test, e.g., a reminder to manually verify some piece of content.
- Schematron supports the capability to group sets of rules into phases by the pattern name, and to specify which phases of validation should be run during processing. To take advantage of this capability, one simply breaks each pattern> element above up into separate patterns depending upon whether the assertion indicates an error, warning, note or manual test, and then associate each pattern with a different phase. This is shown in the figure below.

```
4480
        <schema xmlns="http://www.ascc.net/xml/schematron" xmlns:cda="urn:h17-org:v3">
          <ns prefix="cda" uri="urn:hl7-org:v3" />
          <phase id="errors">
            <active pattern="ReasonForReferralUncoded_Errors"/>
            <active pattern="ReasonForReferralCoded_Errors"/>
4485
          </phase>
          <phase id="manual">
            <active pattern="ReasonForReferralUncoded_Manual"/>
          <pattern name='ReasonForReferralUncoded Errors'>
4490
            <rule context='*[templateId/@root="1.3.6.1.4.1.19376.1.5.3.1.3.1"]'>
              <assert test='section'>
                Error: The coded reason for referral module can only be used on a section.
             </assert>
             <assert test='code[@code = "42349-1"]'>
4495
               Error: The section type code of the reason for referral section must be 42349-
               REASON FOR REFERRAL.
              </assert>
             <assert test='code[@codeSystem = "2.16.840.1.113883.6.1"]'>
4500
               Error: The section type code must come from the LOINC code
                system (2.16.840.1.113883.6.1).
             </assert>
            </rule>
          </pattern>
4505
          <pattern name='ReasonForReferralUncoded_Manual'>
            <rule context='*[templateId/@root="1.3.6.1.4.1.19376.1.5.3.1.3.1"]'>
             <assert test='false'>
               Manual: Manually verify that this section contains narrative providing the
               reason for referral.
4510
             </assert>
          </pattern>
          <pattern name='ReasonForReferralCoded_Errors'>
            <rule context='*[templateId/@root="1.3.6.1.4.1.19376.1.5.3.1.3.2"]'>
             <assert test='templateId[@root="1.3.6.1.4.1.19376.1.5.3.1.3.1"]'>
4515
                Error: The parent template identifier for the reason for referral not present.
             </assert>
              <assert test='.//templateId[@root = "1.3.6.1.4.1.19376.1.5.3.1.4.13"]'>
                Error: A coded reason for referral section must contain a simple observation.
4520
            </rule>
          </pattern>
        </schema>
```

Using these simple "templates" for template validation one can simply create a collection of Schematron patterns that can be used to validate the content modules in the PCC Technical

Framework. Such Schematrons are expected to be made available as part of the MESA test tools that are provided to IHE Connectathon participants, and which will also be made available to the general public after Connectathon.

Extensions to CDA Release 2.0

This section describes extensions to CDA Release 2.0 that are used by the IHE Patient Care Coordination Technical Framework.

A.6 IHE PCC Extensions

All Extensions to CDA Release 2.0 created by the IHE PCC Technical Committee are in the namespace urn:ihe:pcc:hl7v3. The approach used to create extension elements created for the PCC Technical Framework is the same as was used for the HL7 Care Record Summary (see Appendix E) and the ASTM/HL7 Continuity of Care Document (see Section 7.2).

A.6.1 replacementOf

4535

The <replacementOf> extension element is applied to a section appearing in a PHR Update Document to indicate that that section's content should replace that of a previously existing section. The identifier of the previously existing section is given so that the PHR Manager receiving the Update content will know which section to replace. The model for this extension is shown below.



Figure 5.1-1: Model for replacementOf

Use of this extension is shown below. The <replacementOf> element appears after all other elements within the <section> element. The <id> element appearing in the <externalDocumentSection> element shall provide the identifier of the section being replaced in the parent document.

A.7 Extensions Defined Elsewhere used by IHE PCC

A.7.1 Patient Identifier

There is a need to record the identifier by which a patient is known to another healthcare provider. This extension provides a role link between the assigned, related or associated entity, and the patient role.

Use of this extension to record the identifier under which the patient is known to a provider is shown below.

```
4570
        <assignedEntity>
         <id extension='1' root='1.3.6.4.1.4.1.2835.1'/>
         <code code='59058001'</pre>
4575
           codeSystem='2.16.840.1.113883.6.96'
           codeSystemName='SNOMED CT'
           displayName='General Physician'/>
           <streetAddressLine>21 North Ave</streetAddressLine>
4580
           <city>Burlington</city>
           <state>MA</state>
           <postalCode>01803</postalCode>
           <country>USA</country>
         </addr>
4585
         <telecom value='tel:(999)555-1212' use='WP'/>
         <assignedPerson>
           <name>
        <prefix>Dr.</prefix><given>Bernard</given><family>Wiseman</family><suffix>Sr.</suffix>
4590
         </assignedPerson>
         <sdtc:patient xmlns:sdtc='urn:hl7-org:sdtc' >
           <sdtc:id root='1.3.6.4.1.4.1.2835.2' extension='PatientMRN'/>
         </sdtc:patient>
4595
        </assignedEntity>
```

The <patient> element records the link between the related, assigned or associated entity and the patient. The <id> element provides the identifier for the patient. The root attribute of the <id> element provides the identifier for the patient. The root attribute of the <id> element provides the identifier for the patient. The root attribute of the <id> element provides the identifier for the patient. The root attribute of the <id> element provides the identifier for the patient. The root attribute of the <id> element provides the identifier for the patient. The root attribute of the <id> element provides the identifier for the patient. The root attribute of the <id> element provides the identifier for the patient. The root attribute of the <id> element provides the identifier for the patient. The root attribute of the <id> element provides the identifier for the patient. The root attribute of the <id> element provides the identifier for the patient. The root attribute of the <id> element provides the identifier for the patient. The root attribute of the <id> element provides the identifier for the patient. The root attribute of the <id> element provides the identifier for the patient. The root attribute of the <id> element provides the identifier for the patient. The root attribute of the <id> element provides the identifier for the patient. The root attribute of the <id> element provides the identifier for the element provides the identifier for the element provides the ele

should be the namespace used for patient identifiers by the entity. The extension attribute of the <id> element shall be the patient's medical record number or other identifier used by the entity to identify the patient.

Appendix E - WSDLs for PCC

4600

4605

4610

The WSDLs for the transactions in the PCC technical framework represent the interface contracts for the actors in these transactions. Conformance to these contracts is a requirement of each of the transactions. However, the WSDLs representing these contracts are not necessarily the best WSDLs to use when generating application proxies.

Use a generic, non-strongly typed WSDL that is for the purpose of generating the proxy. Use of a strongly typed WSDL forces the generation infrastructure to go through all the XML type definitions. It will then generate classes for each of them, which can result in thousands of generated classes and megabytes of generated code. In addition, the mapping between the schema and object oriented constructs is not straightforward. Because of both the size, and complexity of the schema, proxy generators often run into problems with valid instances of strongly typed WSDLs.

There is a general guideline for generating proxies make application development much easier for complex WSDL/schemas such as the ones included in this technical framework. A commonly used method for creating non-strongly typed WDSL for HL7 Messages used for generating proxies substitutes the ANY data type for the payload of either the message infrastructure or the control act. This results in much smaller proxies. Applications receiving messages using these proxies may want to validate inputs since they are no longer validated by the proxy. A discussion of this method of proxy generation can be found in this article: http://msdn2.microsoft.com/en-us/library/ms954603.aspx. See the section on Web Services Code Generation.

```
<?xml version="1.0" encoding="UTF-8"?>
        <definitions name="ClinicalDataSource" targetNamespace="urn:ihe:pcc:qed:2007"</pre>
4625
           xmlns="http://schemas.xmlsoap.org/wsdl/" xmlns:hl7="urn:hl7-org:v3"
           xmlns:tns="urn:ihe:pcc:qed:2007"
           xmlns:http="http://schemas.xmlsoap.org/wsdl/http/"
           xmlns:mime="http://schemas.xmlsoap.org/wsdl/mime/"
           xmlns:wsoap11="http://schemas.xmlsoap.org/wsdl/soap/"
4630
           xmlns:wsoap12="http://schemas.xmlsoap.org/wsdl/soap/"
           xmlns:wsaw="http://schemas.xmlsoap.org/ws/2004/08/addressing"
           xmlns:wsdl="http://schemas.xmlsoap.org/wsdl/"
           xmlns:xsd="http://www.w3.org/2001/XMLSchema"
           xmlns:xsi="http://www.w3.org/2001/XMLSchema-instance">
4635
            <xsd:schema elementFormDefault="qualified" targetNamespace="urn:hl7-org:v3">
              <!-- Query Care Record Event Profile Query -->
              <xsd:include schemaLocation="QUPC_IN043100UV.xsd"/>
            </xsd:schema>
4640
            <xsd:schema elementFormDefault="qualified" targetNamespace="urn:hl7-org:v3">
              <!-- Query Care Record Event Profile Query Response -->
              <xsd:include schemaLocation="QUPC_IN043200UV.xsd"/>
            </xsd:schema>
            <xsd:schema elementFormDefault="qualified" targetNamespace="urn:hl7-org:v3">
4645
              <!-- General Query Activate Query Continue / Cancel -->
              <xsd:include schemaLocation="QUQI_IN000003UV01.xsd"/>
            </xsd:schema>
          </types>
          <message name="QUPC_IN043100UV_Message">
4650
            <part element="hl7:QUPC_IN043100UV" name="Body"/>
          </message>
          <message name="QUPC_IN043200UV_Message">
            <part element="h17:QUPC_IN043200UV" name="Body"/>
          </message>
4655
          <message name="QUQI_IN000003UV01_Message">
            <part element="hl7:QUQI_IN000003UV01" name="Body"/>
          </message>
          <portType name="ClinicalDataSource_PortType">
            <operation name="ClinicalDataSource_QUPC_IN043100UV">
4660
              <input message="tns:QUPC_IN043100UV_Message"</pre>
                wsaw:Action="urn:hl7-org:v3:QUPC_IN043100UV"/>
              <output message="tns:QUPC_IN043200UV_Message"</pre>
                wsaw:Action="urn:h17-org:v3:QUPC_IN043200UV "/>
4665
            <operation name="ClinicalDataSource_QUQI_IN000003UV01_Continue">
              <input message="tns:QUQI_IN000003UV01_Message"</pre>
                wsaw:Action="urn:h17-org:v3:QUQI_IN000003UV01_Continue"/>
              <output message="tns:QUPC_IN043200UV_Message"</pre>
                wsaw:Action="urn:h17-org:v3:QUPC_IN043200UV "/>
4670
            <operation name="ClinicalDataSource QUQI IN000003UV01 Cancel">
              <input message="tns:QUQI_IN000003UV01_Message"</pre>
                wsaw:Action="urn:h17-org:v3:QUQI_IN000003UV01_Cancel"/>
              <output message="tns:QUPC_IN043200UV_Message"</pre>
4675
                wsaw:Action="urn:h17-org:v3:QUPC_IN043200UV"/>
            </operation>
          </portType>
```

```
<binding name="ClinicalDataSource_Binding_Soap12"</pre>
        type="tns:ClinicalDataSource_PortType">
4680
            <wsoap12:binding style="document"</pre>
        transport="http://schemas.xmlsoap.org/soap/http"/>
            <operation name="ClinicalDataSource_QUPC_IN043100UV">
              <wsoap12:operation soapAction="urn:hl7-org:v3:QUPC_IN043100UV"/>
              <input><wsoap12:body use="literal"/></input>
4685
              <output><wsoap12:body use="literal"/></output>
            </operation>
            <operation name="ClinicalDataSource QUQI IN000003UV01 Continue">
              <wsoap12:operation soapAction="urn:h17-org:v3:QUQI_IN000003UV01"/>
              <input><wsoap12:body use="literal"/></input>
4690
              <output><wsoap12:body use="literal"/></output>
            </operation>
            <operation name="ClinicalDataSource_QUQI_IN000003UV01_Cancel">
              <wsoap12:operation soapAction="urn:hl7-org:v3:QUQI_IN000003UV01"/>
              <input><wsoap12:body use="literal"/></input>
4695
              <output><wsoap12:body use="literal"/></output>
            </operation>
          </binding>
          <binding name="ClinicalDataSource_Binding_Soap11"</pre>
        type="tns:ClinicalDataSource_PortType">
4700
            <wsoap11:binding style="document"</pre>
        transport="http://schemas.xmlsoap.org/soap/http"/>
            <operation name="ClinicalDataSource_QUPC_IN043100UV">
              <wsoap11:operation soapAction="urn:hl7-org:v3:QUPC_IN043100UV"/>
              <input><wsoap12:body use="literal"/></input>
4705
              <output><wsoap12:body use="literal"/></output>
            </operation>
            <operation name="ClinicalDataSource_QUQI_IN000003UV01_Continue">
              <wsoap11:operation soapAction="urn:h17-org:v3:QUQI_IN000003UV01"/>
              <input><wsoap11:body use="literal"/></input>
4710
              <output><wsoap11:body use="literal"/></output>
            </operation>
            <operation name="ClinicalDataSource_QUQI_IN000003UV01_Cancel">
              <wsoap11:operation soapAction="urn:hl7-org:v3:QUQI_IN000003UV01"/>
              <input><wsoap11:body use="literal"/></input>
4715
              <output><wsoap11:body use="literal"/></output>
            </operation>
          </binding>
          <service name="ClinicalDataSource_Service">
            <port binding="tns:ClinicalDataSource_Binding_Soap11"</pre>
4720
        name="ClinicalDataSource_Port_Soap11">
              <wsoap11:address location="http://servicelocation/"/>
            <port binding="tns:ClinicalDataSource_Binding_Soap12"</pre>
        name="ClinicalDataSource_Port_Soap12">
4725
              <wsoap12:address location="http://servicelocation/"/>
            </port>
          </service>
        </definitions>
```

This file, along with the necessary HL7 Schemas, and skeletal examples can all be found on the IHE FTP Site at ftp://ftp.ihe.net/TF Implementation Material/PCC.